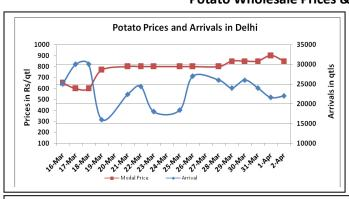
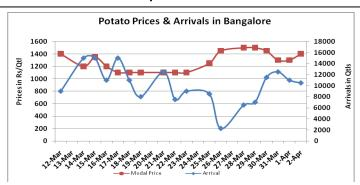
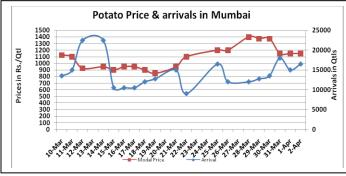
#### **Potato Fundamentals:**

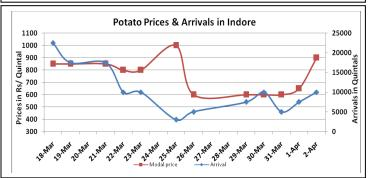
- Mixed sentiment witnessed in Potato major domestic market on Saturday. Mostly spot market reported inactive due to weekend.
- Mostly arrivals reported up on Saturday in the spot market.
- In U.P, loading in cold storages loading is almost completed with approx 85-90% capacity utilization from a total capacity of 119 lakh tons.
- In West Bengal, traders are expecting approximately 78% of loading in cold storages from a total capacity of 62.5 Lakh tons.
- In West Bengal, fresh crop is expected to continue for next couple of weeks and after that cold storages are expected to open.
- In Delhi, modal prices of potato are trading in a range of Rs 850/ quintal compared to Rs 420/ quintal in corresponding year of 2015 during same period.

## **Potato Wholesale Prices & Arrivals trend in Consumption Centers**









(Source: AGRIWATCH)

Note: The above graph is made on data collected by Agriwatch through private sources because Agmarknet data are not consistent and lots of gaps in reporting.

## Potato Prices & Arrivals in major Mandis as on 02.April.2016

Mandis	Farrukhabad	Khandauli	Indore	Bangalore	Tarkeshwar (W.B)	Burdwan (W.B)
Price (Rs./Qtl)	800-850	800-850	500-1400	1300-1500	Closed	Closed
Arrivals (Qtl)	10500	2500	10000	10500	Closed	Closed

## Potato Prices & Arrivals in major Mandis as on 01.April.2016

Mandis		Farrukhabad	Khandauli	Indore	Bangalore	Tarkeshwar(W.B)	Burdwan (W.B
Price (Rs./C	tl)	800-850	800-850	500-1300	1200-1400	1400	1260
Arrivals (Q	:1)	15000	3000	7500	11000	-	-

(Source: Agriwatch)





# Potato Prices in major markets - Wholesale vs. Retail as 01 April 2016

POTATO-Wholesale and Retail Prices							
Contro	Wholesale Prices (Rs./Qtl)	Retail Prices (Rs./Qtl)					
Centre	01.April.2016	01.April.2016					
DELHI	850	1700					
LUCKNOW	700	800					
AHMEDABAD	1200	1400					
BHOPAL	800	900					
MUMBAI	1050	1900					
JAIPUR	650	1000					
BHUBANESHWAR	1360	1700					
KOLKATA	1450	1800					
HYDERABAD	1800	2000					
BENGALURU	1600	2000					
TRIVANDPURAM	2200	2500					
CHENNAI	1600	1900					

(Source: Consumer Affairs)

#### Disclaimer

The information contained in this document has been compiled by Agriwatch from sources believed to be reliable, such as NHB, Agmarknet, etc. and directly from traders in mandis. However, users of this data are requested to use the information with due caution and crosscheck with other sources. This document is not, and should not be construed as an offer to sell or buy any commodities. This document may not be reproduced, distributed or published without the express consent of SFAC



