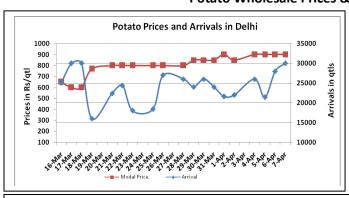
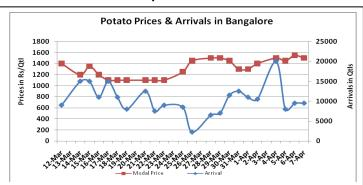
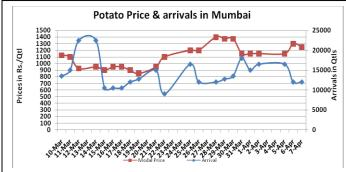
Potato Fundamentals:

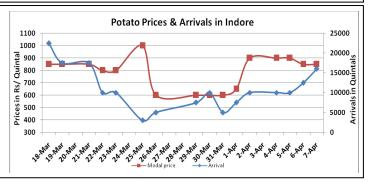
- Steady to firm sentiment witnessed in Potato major domestic market on Thursday.
- In Punjab, cold storages are full with 100% utilization in most of the districts. Farmers are still not getting space in cold storages to keep their crop amid higher production.
- Potato supply reported down in the spot market. During March 2016 Potato supply reported around 614400 qtls as compared to last year same period 640800 qtls.
- In Delhi, modal prices of potato are trading in a range of Rs 900/ quintal compared to Rs 280/ quintal in corresponding year of 2015 during same period.
- In West Bengal, fresh crop is expected to continue for next couple of weeks and after that cold storages are expected to open.
- In U.P, loading in cold storages loading is almost completed with approx 85-90% capacity utilization from a total capacity of 119 lakh tons.

Potato Wholesale Prices & Arrivals trend in Consumption Centers









(Source: AGRIWATCH)

Note: The above graph is made on data collected by Agriwatch through private sources because Agmarknet data are not consistent and lots of gaps in reporting.

Potato Prices & Arrivals in major Mandis as on 07.April.2016

Mandis	Farrukhabad	Khandauli	Indore	Bangalore	Tarkeshwar (W.B)	Burdwan (W.B)
Price (Rs./Qtl)	750-850	700-750	500-1300	1400-1600	1440	1260
Arrivals (Qtl)	11550	1250	16000	9500	-	-

Potato Prices & Arrivals in major Mandis as on 06.April.2016

Mandis	Farrukhabad	Khandauli	Indore	Bangalore	Tarkeshwar(W.B)	Burdwan (W.B
Price (Rs./Qtl)	700-850	700-750	500-1300	1500-1600	1440	1260
Arrivals (Qtl)	10500	2000	12500	9500	-	-

(Source: Agriwatch)





08 April. 2016

Potato Prices in major markets - Wholesale vs. Retail as 07 April 2016

POTATO-Wholesale and Retail Prices						
Centre	Wholesale Prices (Rs./Qtl)	Retail Prices (Rs./Qtl)				
Centre	07.April.2016	07.April.2016				
DELHI	900	1700				
LUCKNOW	700	800				
AHMEDABAD	1200	1400				
BHOPAL	800	1000				
MUMBAI	1250	2000				
JAIPUR	500	800				
BHUBANESHWAR	1350	1700				
KOLKATA	1450	1800				
HYDERABAD	1800	2000				
BENGALURU	1600	2000				
TRIVANDPURAM	2200	2500				
CHENNAI	1400	1900				

(Source: Consumer Affairs)

Disclaimer

The information contained in this document has been compiled by Agriwatch from sources believed to be reliable, such as NHB, Agmarknet, etc. and directly from traders in mandis. However, users of this data are requested to use the information with due caution and crosscheck with other sources. This document is not, and should not be construed as an offer to sell or buy any commodities. This document may not be reproduced, distributed or published without the express consent of SFAC



