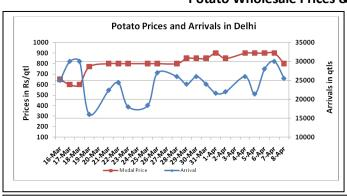
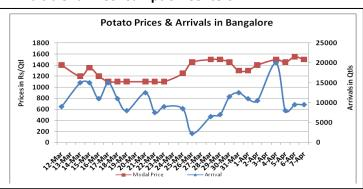
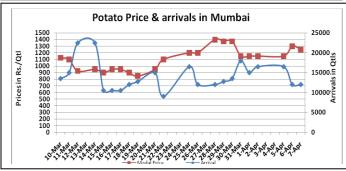
### **Potato Fundamentals:**

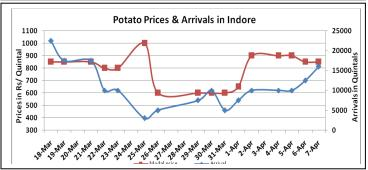
- Most of major Potato markets closed on Friday due to Gudi Padwa festival. Only Delhi Potato market traded lower despite of lower arrivals compared to previous day as reported.
- In Punjab, cold storages are full with 100% utilization in most of the districts. Farmers are still not getting space in cold storages to keep their crop amid higher production.
- Potato supply reported down in the spot market. During March 2016 Potato supply reported around 614400 qtls as compared to last year same period 640800 qtls.
- In West Bengal, fresh crop is expected to continue for next couple of weeks and after that cold storages are expected to open.
- In U.P, loading in cold storages loading is almost completed with approx 85-90% capacity utilization from a total capacity of 119 lakh tons.

### **Potato Wholesale Prices & Arrivals trend in Consumption Centers**









(Source: AGRIWATCH)

Note: The above graph is made on data collected by Agriwatch through private sources because Agmarknet data are not consistent and lots of gaps in reporting.

### Potato Prices & Arrivals in major Mandis as on 08.April.2016

| Mandis          | Farrukhabad | Khandauli | Indore | Bangalore | Tarkeshwar (W.B) | Burdwan (W.B) |
|-----------------|-------------|-----------|--------|-----------|------------------|---------------|
| Price (Rs./Qtl) | 600-850     | 600-700   | Closed | Closed    | 1440             | 1260          |
| Arrivals (Qtl)  | 9000        | 1000      | Closed | Closed    | -                | -             |

Potato Prices & Arrivals in major Mandis as on 07.April.2016

| Mandis          | Farrukhabad | Khandauli | Indore   | Bangalore | Tarkeshwar(W.B) | Burdwan (W.B |
|-----------------|-------------|-----------|----------|-----------|-----------------|--------------|
| Price (Rs./Qtl) | 750-850     | 700-750   | 500-1300 | 1400-1600 | 1440            | 1260         |
| Arrivals (Qtl)  | 11550       | 1250      | 16000    | 9500      | -               | -            |

(Source: Agriwatch)





# **Market Intelligence System**

# **Daily Potato Report**

09 April. 2016

## Potato Prices in major markets - Wholesale vs. Retail as 08 April 2016

| POTATO-Wholesale and Retail Prices |                            |  |  |  |  |  |
|------------------------------------|----------------------------|--|--|--|--|--|
| Centre                             | Wholesale Prices (Rs./Qtl) | Retail Prices (Rs./Qtl)<br>08.April.2016 |  |  |  |  |
| Centre                             | 08.April.2016              |  |  |  |  |  |
| DELHI                              | 900                        | 1800                                     |  |  |  |  |
| LUCKNOW                            | NR                         | NR                                       |  |  |  |  |
| AHMEDABAD                          | 1200                       | 1400                                     |  |  |  |  |
| BHOPAL                             | 800                        | 1000                                     |  |  |  |  |
| MUMBAI                             | NR                         | 2000                                     |  |  |  |  |
| JAIPUR                             | 500                        | 800                                      |  |  |  |  |
| BHUBANESHWAR                       | 1350                       | 1700                                     |  |  |  |  |
| KOLKATA                            | 1450                       | 1800                                     |  |  |  |  |
| HYDERABAD                          | 1800                       | 2000                                     |  |  |  |  |
| BENGALURU                          | NR                         | NR                                       |  |  |  |  |
| TRIVANDPURAM                       | 2200                       | 2500                                     |  |  |  |  |
| CHENNAI                            | 1500                       | 2000                                     |  |  |  |  |

(Source: Consumer Affairs)

#### Disclaime

The information contained in this document has been compiled by Agriwatch from sources believed to be reliable, such as NHB, Agmarknet, etc. and directly from traders in mandis. However, users of this data are requested to use the information with due caution and crosscheck with other sources. This document is not, and should not be construed as an offer to sell or buy any commodities. This document may not be reproduced, distributed or published without the express consent of SFAC



