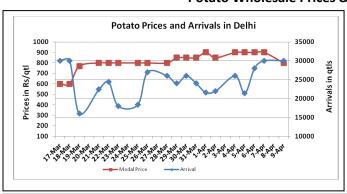
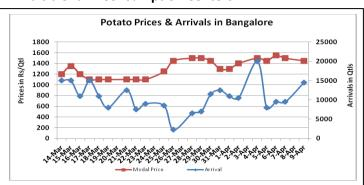
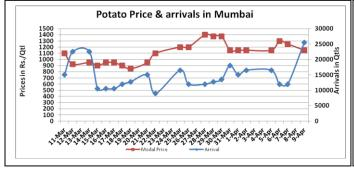
Potato Fundamentals:

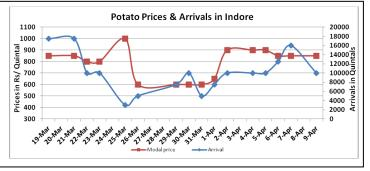
- In Punjab, cold storages are full with 100% utilization in most of the districts. Farmers are still not getting space in cold storages to keep their crop amid higher production.
- In Punjab, potato area is expected to be approximately 10-15% higher than 89000 hectares in corresponding year of 2015 because of lower seed prices in market which encouraged farmers to plant the seeds in their farms.
- In Delhi, modal prices of potato are trading in a range of Rs 800/ quintal compared to Rs 360/ quintal in corresponding year of 2015 during same period.
- In U.P, loading in cold storages loading is almost completed with approx 90% capacity utilization from a total capacity of 119 lakh tons.

Potato Wholesale Prices & Arrivals trend in Consumption Centers









(Source: AGRIWATCH)

Note: The above graph is made on data collected by Agriwatch through private sources because Agmarknet data are not consistent and lots of gaps in reporting.

Potato Prices & Arrivals in major Mandis as on 09. April. 2016

Mandis	Farrukhabad Khandau		Indore Bangalo		Tarkeshwar (W.B)	Burdwan (W.B)
Price (Rs./Qtl)	750-850	700-750	500-1300	1400-1500	Closed	Closed
Arrivals (Qtl)	10500	2000	10000	14500	Closed	Closed

Potato Prices & Arrivals in major Mandis as on 08.April.2016

Mandis	Farrukhabad	Khandauli	Indore	Bangalore	Tarkeshwar(W.B)	Burdwan (W.B
Price (Rs./Qtl)	600-850	600-700	Closed	Closed	1440	1260
Arrivals (Qtl)	9000	1000	Closed	Closed	-	•

(Source: Agriwatch)





Market Intelligence System

Daily Potato Report 11 April. 2016

Potato Prices in major markets - Wholesale vs. Retail as 08 April 2016

POTATO-Wholesale and Retail Prices						
Centre	Wholesale Prices (Rs./Qtl)	Retail Prices (Rs./Qtl) 08.April.2016				
Centre	08.April.2016					
DELHI	900	1800				
LUCKNOW	NR	NR				
AHMEDABAD	1200	1400				
BHOPAL	800	1000				
MUMBAI	NR	2000				
JAIPUR	500	800				
BHUBANESHWAR	1350	1700				
KOLKATA	1450	1800				
HYDERABAD	1800	2000				
BENGALURU	NR	NR				
TRIVANDPURAM	2200	2500				
CHENNAI	1500	2000				

(Source: Consumer Affairs)

Disclaimer

The information contained in this document has been compiled by Agriwatch from sources believed to be reliable, such as NHB, Agmarknet, etc. and directly from traders in mandis. However, users of this data are requested to use the information with due caution and crosscheck with other sources. This document is not, and should not be construed as an offer to sell or buy any commodities. This document may not be reproduced, distributed or published without the express consent of SFAC



