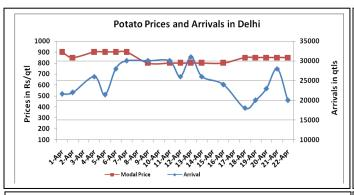
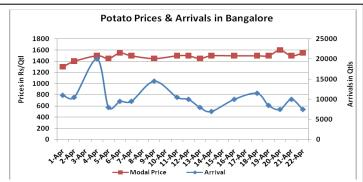
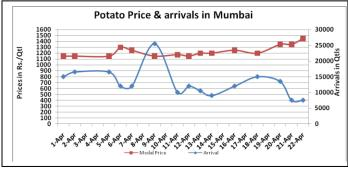
#### **Potato Fundamentals:**

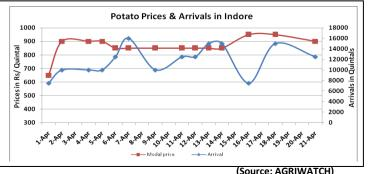
- Steady to firm sentiment witnessed in Potato major spot market on Friday. Indore market reported closed due to Hanuman Jayanti.
- Mostly Potato supply reported down in the major Bangalore spot market today.
- In West Bengal, traders are expecting approximately 78% of loading in cold storages from a total capacity of 62.5 Lakh tons.
- In Punjab, potato area is expected to be approximately 10-15% higher than 89000 hectares in corresponding year of 2015 because of lower seed prices in market which encouraged farmers to plant the seeds in their farms.
- In Punjab, cold storages are full with 100% utilization in most of the districts. Farmers are still not getting space in cold storages to keep their crop amid higher production.
- In Delhi, modal prices of potato are trading in a range of Rs 800/ quintal compared to Rs 360/ quintal in corresponding year of 2015 during same period.

### **Potato Wholesale Prices & Arrivals trend in Consumption Centers**









(Source: AGRIWATCH)

Note: The above graph is made on data collected by Agriwatch through private sources because Agmarknet data are not consistent and lots of gaps in reporting.

# Potato Prices & Arrivals in major Mandis as on 22.April.2016

| Mandis          | Farrukhabad | Khandauli | Indore | Bangalore | Tarkeshwar (W.B) | Burdwan (W.B) |
|-----------------|-------------|-----------|--------|-----------|------------------|---------------|
| Price (Rs./Qtl) | 900-1050    | 1000-1050 | Closed | 1500-1600 | 1480             | 1320          |
| Arrivals (Qtl)  | 10500       | 125       | Closed | 7500      | -                | -             |

### Potato Prices & Arrivals in major Mandis as on 21.April.2016

| Mandis          | Farrukhabad | Khandauli | Indore   | Bangalore | Tarkeshwar(W.B) | Burdwan (W.B |
|-----------------|-------------|-----------|----------|-----------|-----------------|--------------|
| Price (Rs./Qtl) | 950-1050    | 1000-1100 | 500-1300 | 1400-1600 | 1480            | 1300         |
| Arrivals (Qtl)  | 4500        | 300       | 12500    | 10000     | -               | -            |

(Source: Agriwatch)





## Potato Prices in major markets - Wholesale vs. Retail as 22 April 2016

| POTATO-Wholesale and Retail Prices |                            |                         |  |  |  |  |
|------------------------------------|----------------------------|-------------------------|--|--|--|--|
| Contra                             | Wholesale Prices (Rs./Qtl) | Retail Prices (Rs./Qtl) |  |  |  |  |
| Centre                             | 22.April.2016              | 22.April.2016           |  |  |  |  |
| DELHI                              | 950                        | 1900                    |  |  |  |  |
| LUCKNOW                            | 1000                       | 1200                    |  |  |  |  |
| AHMEDABAD                          | 1200                       | 1400                    |  |  |  |  |
| BHOPAL                             | 800                        | 1200                    |  |  |  |  |
| MUMBAI                             | 1350                       | 2200                    |  |  |  |  |
| JAIPUR                             | 750                        | 1200                    |  |  |  |  |
| BHUBANESHWAR                       | 1600                       | 2000                    |  |  |  |  |
| KOLKATA                            | 1450                       | 1800                    |  |  |  |  |
| HYDERABAD                          | 1800                       | 2000                    |  |  |  |  |
| BENGALURU                          | 1600                       | 2000                    |  |  |  |  |
| TRIVANDPURAM                       | 2200                       | 2400                    |  |  |  |  |
| CHENNAI                            | 1200                       | 1800                    |  |  |  |  |

(Source: Consumer Affairs)

#### Disclaimer

The information contained in this document has been compiled by Agriwatch from sources believed to be reliable, such as NHB, Agmarknet, etc. and directly from traders in mandis. However, users of this data are requested to use the information with due caution and crosscheck with other sources. This document is not, and should not be construed as an offer to sell or buy any commodities. This document may not be reproduced, distributed or published without the express consent of SFAC



