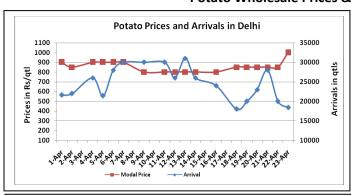
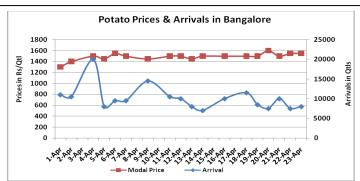
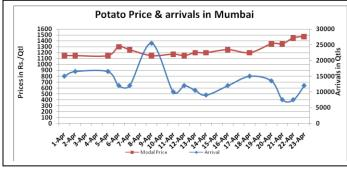
Potato Fundamentals:

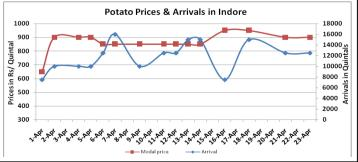
- Steady to firm sentiment witnessed in Potato major spot market on Saturday.
- Mostly Potato supply reported up in the major spot market today.
- In West Bengal, traders are expecting approximately 78% of loading in cold storages from a total capacity of 62.5 Lakh tons.
- In Punjab, potato area is expected to be approximately 10-15% higher than 89000 hectares in corresponding year of 2015 because of lower seed prices in market which encouraged farmers to plant the seeds in their farms.
- In Punjab, cold storages are full with 100% utilization in most of the districts. Farmers are still not getting space in cold storages to keep their crop amid higher production.
- In Delhi, modal prices of potato are trading in a range of Rs 800/ quintal compared to Rs 360/ quintal in corresponding year of 2015 during same period.

Potato Wholesale Prices & Arrivals trend in Consumption Centers









(Source: AGRIWATCH)

Note: The above graph is made on data collected by Agriwatch through private sources because Agmarknet data are not consistent and lots of gaps in reporting.

Potato Prices & Arrivals in major Mandis as on 23.April.2016

Mandis	Farrukhabad	Khandauli	Indore	Bangalore	Tarkeshwar (W.B)	Burdwan (W.B)
Price (Rs./Qtl)	950-1000	1050-1100	500-1300	1500-1600	Closed	Closed
Arrivals (Qtl)	4500	-	12500	8000	Closed	Closed

Potato Prices & Arrivals in major Mandis as on 22.April.2016

Mandis	Farrukhabad	Khandauli	Indore	Bangalore	Tarkeshwar(W.B)	Burdwan (W.B
Price (Rs./Qtl)	900-1050	1000-1050	Closed	1500-1600	1480	1320
Arrivals (Qtl)	10500	125	Closed	7500	-	-

(Source: Agriwatch)





25 April. 2016

Potato Prices in major markets - Wholesale vs. Retail as 22 April 2016

POTATO-Wholesale and Retail Prices						
Contra	Wholesale Prices (Rs./Qtl)	Retail Prices (Rs./Qtl)				
Centre	22.April.2016	22.April.2016				
DELHI	950	1900				
LUCKNOW	1000	1200				
AHMEDABAD	1200	1400				
BHOPAL	800	1200				
MUMBAI	1350	2200				
JAIPUR	750	1200				
BHUBANESHWAR	1600	2000				
KOLKATA	1450	1800				
HYDERABAD	1800	2000				
BENGALURU	1600	2000				
TRIVANDPURAM	2200	2400				
CHENNAI	1200	1800				

(Source: Consumer Affairs)

Disclaimer

The information contained in this document has been compiled by Agriwatch from sources believed to be reliable, such as NHB, Agmarknet, etc. and directly from traders in mandis. However, users of this data are requested to use the information with due caution and crosscheck with other sources. This document is not, and should not be construed as an offer to sell or buy any commodities. This document may not be reproduced, distributed or published without the express consent of SFAC



