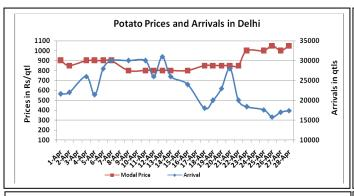
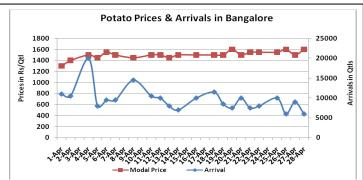
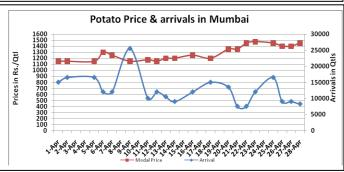
#### **Potato Fundamentals:**

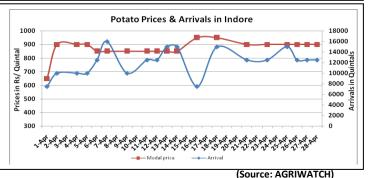
- Steady to firm sentiment witnessed in Potato major spot market on Thursday.
- Mostly lower supply supported the prices in the major spot market today.
- In Punjab, potato area is expected to be approximately 10-15% higher than 89000 hectares in corresponding year of 2015 because of lower seed prices in market which encouraged farmers to plant the seeds in their farms.
- In Punjab, cold storages are full with 100% utilization in most of the districts. Farmers are still not getting space in cold storages to keep their crop amid higher production.
- In Delhi market Potato supply reported around 139800 quintals during the week.
- In Delhi, modal prices of potato are trading in a range of Rs 884/ quintal compared to Rs 360/ quintal in corresponding year of 2015 during same period.
- In West Bengal, traders are expecting approximately 78% of loading in cold storages from a total capacity of 62.5 Lakh tons.

### **Potato Wholesale Prices & Arrivals trend in Consumption Centers**









Note: The above graph is made on data collected by Agriwatch through private sources because Agmarknet data are not consistent and lots of gaps in reporting.

### Potato Prices & Arrivals in major Mandis as on 28.April.2016

Mandis	Farrukhabad	Khandauli	Indore	Bangalore	Tarkeshwar (W.B)	Burdwan (W.B)
Price (Rs./Qtl)	900-1100	1100-1200	500-1300	1500-1700	1560	1460
Arrivals (Qtl)	4500	54000	12500	6000	-	-

## Potato Prices & Arrivals in major Mandis as on 27.April.2016

Mandis	Farrukhabad	Khandauli	Indore	Bangalore	Tarkeshwar(W.B)	Burdwan (W.B
Price (Rs./Qtl)	800-1050	1200-1300	500-1300	1400-1600	1560	1460
Arrivals (Qtl)	7500	-	12500	9000	-	-

(Source: Agriwatch)





# Potato Prices in major markets - Wholesale vs. Retail as 28 April 2016

POTATO-Wholesale and Retail Prices						
Centre	Wholesale Prices (Rs./Qtl)	Retail Prices (Rs./Qtl)				
Centre	28.April.2016	28.April.2016				
DELHI	1025	1900				
LUCKNOW	1000	1200				
AHMEDABAD	1200	1400				
BHOPAL	800	1000				
MUMBAI	1300	2100				
JAIPUR	NR	NR				
BHUBANESHWAR	1560	2000				
KOLKATA	1450	1800				
HYDERABAD	1800	2000				
BENGALURU	1600	2000				
TRIVANDPURAM	2200	2600				
CHENNAI	1400	2200				

(Source: Consumer Affairs)

#### Disclaimer

The information contained in this document has been compiled by Agriwatch from sources believed to be reliable, such as NHB, Agmarknet, etc. and directly from traders in mandis. However, users of this data are requested to use the information with due caution and crosscheck with other sources. This document is not, and should not be construed as an offer to sell or buy any commodities. This document may not be reproduced, distributed or published without the express consent of SFAC



