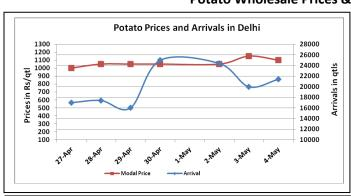
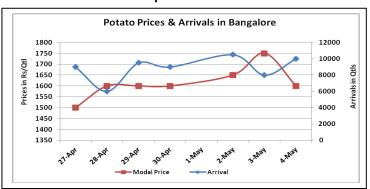
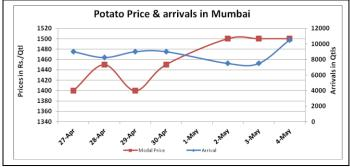
#### **Potato Fundamentals:**

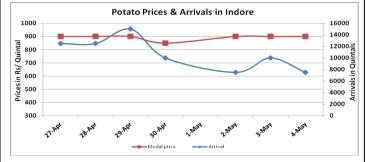
- In Bihar, cold storage is expected to use approximately 80% capacity utilization. This year potato crop was also exported to West Bengal amid higher prices.
- According to trade sources, cold storages in Bihar are expected to release crop from June end and traders are expecting price of Rs 1500-Rs 1600/ quintal.
- In Bihar, loading prices were trading in the range of Rs 900-Rs 1000/ quintal compared to corresponding year's Rs 600-Rs 650 / quintal during same time.
- In U.P, average loading prices in cold storages is Rs 900-Rs 1100/ quintal compared to Rs 400-Rs 500/ quintal in corresponding year of 2015 during same period.

### **Potato Wholesale Prices & Arrivals trend in Consumption Centers**









(Source: AGRIWATCH)

Note: The above graph is made on data collected by Agriwatch through private sources because Agmarknet data are not consistent and lots of gaps in reporting.

### Potato Prices & Arrivals in major Mandis as on 04.May.2016

Mandis	Farrukhabad	Khandauli	Khandauli Indore Bar		Tarkeshwar (W.B)	Burdwan (W.B)
Price (Rs./Qtl)	850-1050	1000-1300	500-1300	1500-1700	1690	1550
Arrivals (Qtl)	4500	54000	7500	10000	-	-

### Potato Prices & Arrivals in major Mandis as on 03.May.2016

Mandis	Farrukhabad	Khandauli	Indore	Bangalore	Tarkeshwar(W.B)	Burdwan (W.B
Price (Rs./Qtl)	800-1050	1200-1400	500-1300	1700-1800	1690	1550
Arrivals (Qtl)	5250	36000	10000	8000	-	-

(Source: Agriwatch)





# Potato Prices in major markets - Wholesale vs. Retail as 04 May 2016

POTATO-Wholesale and Retail Prices						
Contro	Wholesale Prices (Rs./Qtl)	Retail Prices (Rs./Qtl)				
Centre	04.May.2016	04.May.2016				
DELHI	1100	2100				
LUCKNOW	1000	1200				
AHMEDABAD	1200	1400				
BHOPAL	800	1000				
MUMBAI	1350	2200				
JAIPUR	NR	NR				
BHUBANESHWAR	1600	2000				
KOLKATA	1600	2000				
HYDERABAD	2200	2400				
BENGALURU	1600	2000				
TRIVANDPURAM	2200	2500				
CHENNAI	1500	2300				

(Source: Consumer Affairs)

# Disclaimer

The information contained in this document has been compiled by Agriwatch from sources believed to be reliable, such as NHB, Agmarknet, etc. and directly from traders in mandis. However, users of this data are requested to use the information with due caution and crosscheck with other sources. This document is not, and should not be construed as an offer to sell or buy any commodities. This document may not be reproduced, distributed or published without the express consent of SFAC



