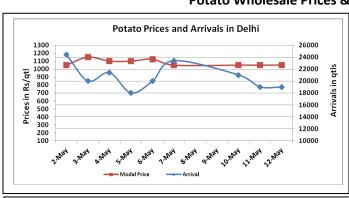
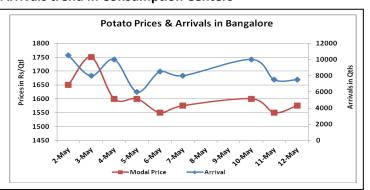
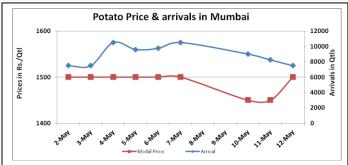
Potato Fundamentals:

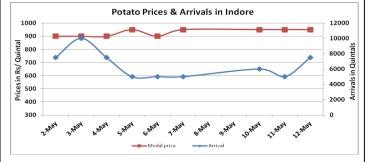
- In U.P, Rabi sowing is expected to be 5.91 lakh hectares compared to 6.23 lakh hectares in corresponding year of 2015. Also production estimates are lower due to lower yield estimation.
- In U.P, traders are expecting 90% capacity utilization from total capacity of 119.49 Lakh tons. Last year total storage in UP was approximately 115 lakh tons.
- In West Bengal, traders are expecting 81% of loading in cold storages from a total capacity of 68 Lakh tons.
- In Bihar, loading prices were trading in the range of Rs 900-Rs 1000/ quintal compared to corresponding year's Rs 600-Rs 650 / quintal during same time.

Potato Wholesale Prices & Arrivals trend in Consumption Centers









(Source: AGRIWATCH)

Note: The above graph is made on data collected by Agriwatch through private sources because Agmarknet data are not consistent and lots of gaps in reporting.

Potato Prices & Arrivals in major Mandis as on 12.May.2016

Mandis	Farrukhabad	Khandauli	andauli Indore Bangalore Ta		Tarkeshwar (W.B)	Burdwan (W.B)
Price (Rs./Qtl)	1000-1200	1000-1200	500-1400	1500-1650	1620	1500
Arrivals (Qtl)	1500	63000	7500	7500	-	-

Potato Prices & Arrivals in major Mandis as on 11.May.2016

Mandis	Farrukhabad	Khandauli	Indore	Bangalore	Tarkeshwar(W.B)	Burdwan (W.B
Price (Rs./Qtl)	1000-1180	1000-1200	500-1400	1500-1600	1620	1500
Arrivals (Qtl)	1500	63000	5000	7500	-	-

(Source: Agriwatch)





Potato Prices in major markets - Wholesale vs. Retail as 12 May 2016

POTATO-Wholesale and Retail Prices						
Contro	Wholesale Prices (Rs./Qtl)	Retail Prices (Rs./Qtl)				
Centre	12.May.2016	12.May.2016				
DELHI	1250	2200				
LUCKNOW	1000	1200				
AHMEDABAD	1400	1600				
BHOPAL	1000	1300				
MUMBAI	1350	2200				
JAIPUR	1000	1500				
BHUBANESHWAR	1600	2000				
KOLKATA	1600	2000				
HYDERABAD	2200	2400				
BENGALURU	1600	2000				
TRIVANDPURAM	2600	3000				
CHENNAI	1500	2200				

(Source: Consumer Affairs)

Disclaimer

The information contained in this document has been compiled by Agriwatch from sources believed to be reliable, such as NHB, Agmarknet, etc. and directly from traders in mandis. However, users of this data are requested to use the information with due caution and crosscheck with other sources. This document is not, and should not be construed as an offer to sell or buy any commodities. This document may not be reproduced, distributed or published without the express consent of SFAC



