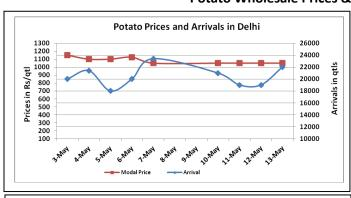
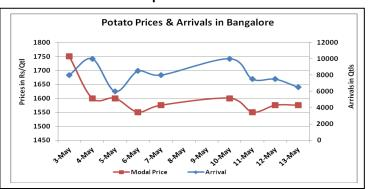
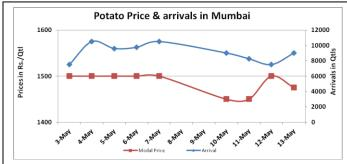
#### **Potato Fundamentals:**

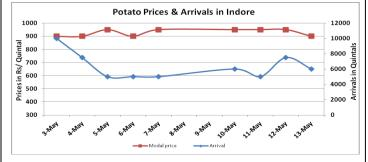
- In Delhi, modal prices are trading near Rs 1060/ quintal compared to Rs 400/ quintal in corresponding period of 2015. Prices are firm this year amid lower storage estimates.
- In U.P, traders are expecting 90% capacity utilization from total capacity of 119.49 Lakh tons. Last year total storage in UP was approximately 115 lakh tons.
- In West Bengal, traders are expecting 81% of loading in cold storages from a total capacity of 68 Lakh tons.
- In Bihar, loading prices were trading in the range of Rs 900-Rs 1000/ quintal compared to corresponding year's Rs 600-Rs 650 / quintal during same time.

### **Potato Wholesale Prices & Arrivals trend in Consumption Centers**









(Source: AGRIWATCH)

Note: The above graph is made on data collected by Agriwatch through private sources because Agmarknet data are not consistent and lots of gaps in reporting.

## Potato Prices & Arrivals in major Mandis as on 13.May.2016

Mandis	Farrukhabad	Khandauli Indore Ban		Bangalore	Tarkeshwar (W.B)	Burdwan (W.B)
Price (Rs./Qtl)	1000-1180	1000-1200	500-1300	1500-1650	1620	1500
Arrivals (Qtl)	1800	63000	6000	6500	-	-

### Potato Prices & Arrivals in major Mandis as on 12.May.2016

Mandis	Farrukhabad	Khandauli	Indore	Bangalore	Tarkeshwar(W.B)	Burdwan (W.B
Price (Rs./Qtl)	1000-1200	1000-1200	500-1400	1500-1650	1620	1500
Arrivals (Qtl)	1500	63000	7500	7500	-	-

(Source: Agriwatch)





# Potato Prices in major markets – Wholesale vs. Retail as 13 May 2016

POTATO-Wholesale and Retail Prices						
Contro	Wholesale Prices (Rs./Qtl)	Retail Prices (Rs./Qtl)				
Centre	13.May.2016	13.May.2016				
DELHI	1300	2200				
LUCKNOW	1000	1200				
AHMEDABAD	1400	1600				
BHOPAL	1000	1300				
MUMBAI	1400	2200				
JAIPUR	1050	1500				
BHUBANESHWAR	1600	2000				
KOLKATA	1600	2000				
HYDERABAD	2200	2400				
BENGALURU	1600	2000				
TRIVANDPURAM	2600	3000				
CHENNAI	1600	2400				

(Source: Consumer Affairs)

# Disclaimer

The information contained in this document has been compiled by Agriwatch from sources believed to be reliable, such as NHB, Agmarknet, etc. and directly from traders in mandis. However, users of this data are requested to use the information with due caution and crosscheck with other sources. This document is not, and should not be construed as an offer to sell or buy any commodities. This document may not be reproduced, distributed or published without the express consent of SFAC

