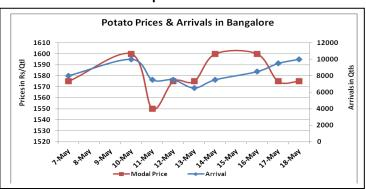
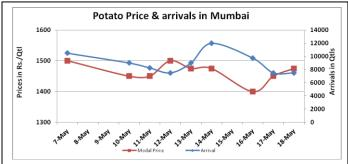
#### **Potato Fundamentals:**

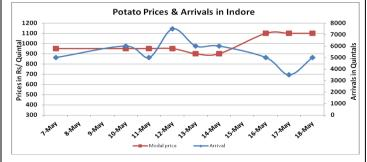
- In Delhi, modal prices are trading near Rs 1060/ quintal compared to Rs 400/ quintal in corresponding period of 2015. Prices are firm this year amid lower storage estimates.
- In Indore, modal prices are trading in the range of Rs 1008/ quintal compared to Rs 680/ quintal in corresponding period of 2015.
- In U.P, release from cold storages started earlier this year from its normal time which is end of May month. This year cold storages open early amid lower storage estimates.
- In U.P, traders are expecting 90% capacity utilization from total capacity of 119.49 Lakh tons. Last year total storage in UP was approximately 115 lakh tons.

### **Potato Wholesale Prices & Arrivals trend in Consumption Centers**









(Source: AGRIWATCH)

Note: The above graph is made on data collected by Agriwatch through private sources because Agmarknet data are not consistent and lots of gaps in reporting.

## Potato Prices & Arrivals in major Mandis as on 18.May.2016

Mandis	Farrukhabad	Khandauli	Indore	Bangalore	Tarkeshwar (W.B)	Burdwan (W.B)
Price (Rs./Qtl)	800-900	1100-1200	500-1400	1500-1650	1580	1500
Arrivals (Qtl)	150	63000	5000	10000	-	-

#### Potato Prices & Arrivals in major Mandis as on 17. May. 2016

Mandis	Farrukhabad	Khandauli	Indore	Bangalore	Tarkeshwar(W.B)	Burdwan (W.B)
Price (Rs./Qtl)	900-1100	1100-1200	500-1400	1500-1650	1580	1500
Arrivals (Qtl)	450	72000	3500	9500	-	-

(Source: Agriwatch)





Potato Prices in major markets – Wholesale vs. Retail as 18 May 2016

POTATO-Wholesale and Retail Prices							
Contro	Wholesale Prices (Rs./Qtl)	Retail Prices (Rs./Qtl)					
Centre	18.May.2016	18.May.2016					
DELHI	1325	2200					
LUCKNOW	1000	1200					
AHMEDABAD	1600	1800					
BHOPAL	1000	1300					
MUMBAI	1700	2400					
JAIPUR	1050	1500					
BHUBANESHWAR	1600	2000					
KOLKATA	1600	2000					
HYDERABAD	2200	2400					
BENGALURU	1600	2000					
TRIVANDPURAM	2600	3000					
CHENNAI	1500	2000					

(Source: Consumer Affairs)

# Disclaimer

The information contained in this document has been compiled by Agriwatch from sources believed to be reliable, such as NHB, Agmarknet, etc. and directly from traders in mandis. However, users of this data are requested to use the information with due caution and crosscheck with other sources. This document is not, and should not be construed as an offer to sell or buy any commodities. This document may not be reproduced, distributed or published without the express consent of SFAC



