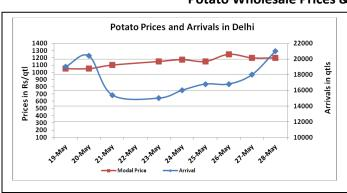
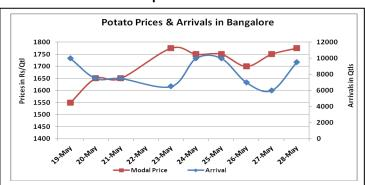
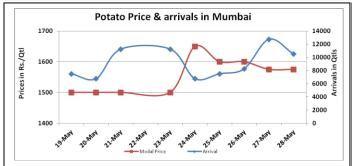
#### **Potato Fundamentals:**

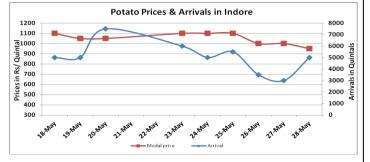
- In Delhi, modal prices are trading near Rs 1100/ quintal compared to Rs 425/ quintal in corresponding period of 2015. Prices are expected to remain firm this year amid lower storage estimates.
- In West Bengal, Agriwatch primary survey has estimated approximately 84% capacitity utilization from a total capacity of 67 lakh tons.
- In Punjab, average loading prices were Rs 777/ quintal compared to Rs 545/ quintal in corresponding period of 2015.
- In Gujarat, cold storage capacity utilization is approximately 85% from a total cold storage capacity of 16 lakh ton.

### **Potato Wholesale Prices & Arrivals trend in Consumption Centers**









(Source: AGRIWATCH)

Note: The above graph is made on data collected by Agriwatch through private sources because Agmarknet data are not consistent and lots of gaps in reporting.

## Potato Prices & Arrivals in major Mandis as on 28.May.2016

Mandis	Farrukhabad	Khandauli	Indore	Bangalore	Tarkeshwar (W.B)	Burdwan (W.B)
Price (Rs./Qtl)	1050-1150	1100-1300	500-1400	1700-1850	Closed	Closed
Arrivals (Qtl)	-	67500	5000	9500	Closed	Closed

Potato Prices & Arrivals in major Mandis as on 27.May.2016

Mandis	Farrukhabad	Khandauli	Indore	Bangalore	Tarkeshwar(W.B)	Burdwan (W.B)
Price (Rs./Qtl)	1000-1150	1100-1300	500-1500	1700-1800	1580	1480
Arrivals (Qtl)	-	72000	3000	6000	-	-

(Source: Agriwatch)





# Potato Prices in major markets – Wholesale vs. Retail as 27 May 2016

POTATO-Wholesale and Retail Prices							
Contro	Wholesale Prices (Rs./Qtl)	Retail Prices (Rs./Qtl)					
Centre	27.May.2016	27.May.2016					
DELHI	1300	2400					
LUCKNOW	1000	1200					
AHMEDABAD	1800	2000					
BHOPAL	1300	1800					
MUMBAI	1500	2400					
JAIPUR	1100	2000					
BHUBANESHWAR	1580	2000					
KOLKATA	1600	2000					
HYDERABAD	2200	2400					
BENGALURU	1600	2000					
TRIVANDPURAM	2600	3100					
CHENNAI	1700	2000					

(Source: Consumer Affairs)

# Disclaimer

The information contained in this document has been compiled by Agriwatch from sources believed to be reliable, such as NHB, Agmarknet, etc. and directly from traders in mandis. However, users of this data are requested to use the information with due caution and crosscheck with other sources. This document is not, and should not be construed as an offer to sell or buy any commodities. This document may not be reproduced, distributed or published without the express consent of SFAC

