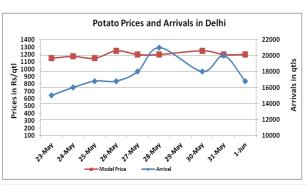
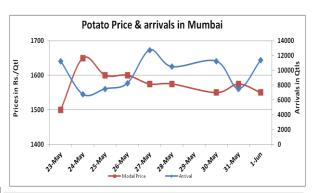
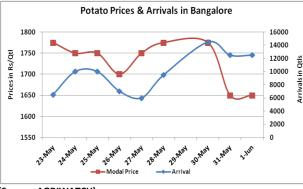
Potato Fundamentals:

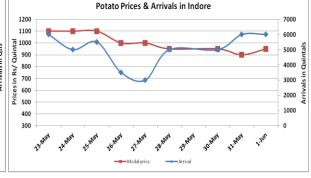
- In Delhi, modal prices are trading near Rs 1268/ quintal compared to Rs 506/ quintal in corresponding period of 2015. Prices are expected to trade between Rs 1000-Rs 1500/ quintal in coming weeks.
- In West Bengal, Agriwatch primary survey has estimated approximately 84% capacity utilization from a total capacity of 67 lakh tons.
- In Punjab, average loading prices were Rs 777/ quintal compared to Rs 545/ quintal in corresponding period of 2015.
- In Punjab rabi yield for this year is estimated to be around 25.79 ton/Ha compared to 25.08 ton/ ha in corresponding period of 2015

Potato Wholesale Prices & Arrivals trend in Consumption Centers









(Source: AGRIWATCH)

Note: The above graph is made on data collected by Agriwatch through private sources because Agmarknet data are not consistent and lots of gaps in reporting.

Potato Prices & Arrivals in major Mandis as on 01. June. 2016

| Mandis | Farrukhabad | Khandauli | Indore | Bangalore | Tarkeshwar (W.B) | Burdwan (W.B) |
|-----------------|-------------|-----------|----------|-----------|------------------|---------------|
| Price (Rs./Qtl) | 1100-1200 | 1200-1300 | 500-1400 | 1600-1700 | 1580 | 1480 |
| Arrivals (Qtl) | - | 81000 | 6000 | 12500 | - | • |

Potato Prices & Arrivals in major Mandis as on 31.May.2016

| Mandis | Farrukhabad | Khandauli | Indore | Bangalore | Tarkeshwar(W.B) | Burdwan (W.B) |
|-----------------|-------------|-----------|----------|-----------|-----------------|---------------|
| Price (Rs./Qtl) | 1050-1200 | 1200-1300 | 500-1300 | 1600-1700 | 1580 | 1480 |
| Arrivals (Qtl) | - | 67500 | 6000 | 12500 | - | - |

(Source: Agriwatch)





Potato Prices in major markets – Wholesale vs. Retail as 01. June. 2016

| POTATO-Wholesale and Retail Prices | | | | | | |
|------------------------------------|----------------------------|--|--|--|--|--|
| Combine | Wholesale Prices (Rs./Qtl) | Retail Prices (Rs./Qtl) 01.June. 2016 | | | | |
| Centre | 01.June. 2016 | | | | | |
| DELHI | 1425 | 2500 | | | | |
| LUCKNOW | 1000 | 1200 | | | | |
| AHMEDABAD | 1800 | 2000 | | | | |
| BHOPAL | 1500 | 2000 | | | | |
| MUMBAI | 1400 | 2200 | | | | |
| JAIPUR | 1100 | 2000 | | | | |
| BHUBANESHWAR | 1580 | 2000 | | | | |
| KOLKATA | 1600 | 2000 | | | | |
| HYDERABAD | 2400 | 2600 | | | | |
| BENGALURU | 1600 | 2000 | | | | |
| TRIVANDPURAM | 2600 | 3100 | | | | |
| CHENNAI | 1800 | 2500 | | | | |

(Source: Consumer Affairs)

Disclaimer

The information contained in this document has been compiled by Agriwatch from sources believed to be reliable, such as NHB, Agmarknet, etc. and directly from traders in mandis. However, users of this data are requested to use the information with due caution and crosscheck with other sources. This document is not, and should not be construed as an offer to sell or buy any commodities. This document may not be reproduced, distributed or published without the express consent of SFAC



