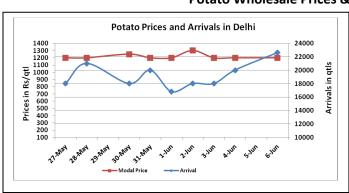
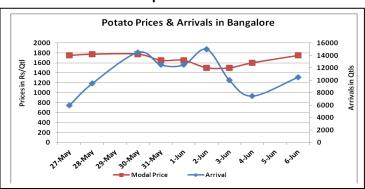
07 June. 2016

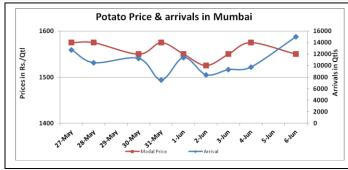
Potato Fundamentals:

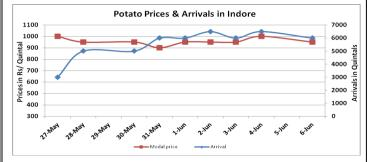
- In Delhi, modal prices are trading near Rs 1413/ quintal compared to Rs 586/ quintal in corresponding period of 2015. Prices are expected to trade between Rs 1300-Rs 1500/ quintal in coming weeks.
- In U.P, total acreages under the potato crop for the year of 2015-16 was estimated to be 5.76 lakh hectares and production estimated to be around 132.83 lakh hectares. Government has estimated of 5.93 lakh hectares.
- In U.P, average yield for year 2015-16 was estimated to be 23.06 tons per hectares over government last year's average yield which was 22.55 tons per hectares.
- In Bihar as per state government figures, average capacities of cold stores in Bihar has not change since two years and approximately 85% of capacity has been utilized in current year.
- In West Bengal, Agriwatch primary survey has estimated approximately 84% capacitity utilization from a total capacity of 67 lakh tons. So far approximately 12% potato has been released from cold storages.

Potato Wholesale Prices & Arrivals trend in Consumption Centers









(Source: AGRIWATCH)

Note: The above graph is made on data collected by Agriwatch through private sources because Agmarknet data are not consistent and lots of gaps in reporting.

Potato Prices & Arrivals in major Mandis as on 06. June. 2016

Mandis	Farrukhabad	Khandauli	Indore	Bangalore	Tarkeshwar (W.B)	Burdwan (W.B)
Price (Rs./Qtl)	1050-1150	1100-1200	500-1400	1700-1800	1580	1500
Arrivals (Qtl)	-	72000	6000	10500	-	-

Potato Prices & Arrivals in major Mandis as on 04. June. 2016

Mandis	Farrukhabad	Khandauli	Indore	Bangalore	Tarkeshwar(W.B)	Burdwan (W.B)
Price (Rs./Qtl)	1150-1200	1100-1300	500-1500	1500-1700	Closed	Closed
Arrivals (Qtl)	-	67500	6500	7500	-	-

(Source: Agriwatch)





Potato Prices in major markets - Wholesale vs. Retail as 06 June2016

POTATO-Wholesale and Retail Prices						
Centre	Wholesale Prices (Rs./Qtl)	Retail Prices (Rs./Qtl)				
centre	06.June. 2016	06. June. 2016				
DELHI	1425	2500				
LUCKNOW	1000	1200				
AHMEDABAD	1800	2000				
BHOPAL	1500	2000				
MUMBAI	1550	2400				
JAIPUR	1100	2000				
BHUBANESHWAR	1580	2000				
KOLKATA	1600	2000				
HYDERABAD	2400	2600				
BENGALURU	1600	2000				
TRIVANDPURAM	2900	3400				
CHENNAI	1600	2200				

(Source: Consumer Affairs)

Disclaime

The information contained in this document has been compiled by Agriwatch from sources believed to be reliable, such as NHB, Agmarknet, etc. and directly from traders in mandis. However, users of this data are requested to use the information with due caution and crosscheck with other sources. This document is not, and should not be construed as an offer to sell or buy any commodities. This document may not be reproduced, distributed or published without the express consent of SFAC



