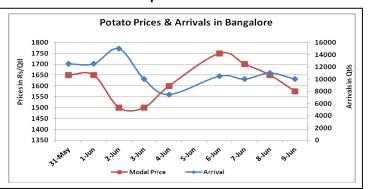
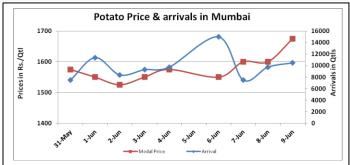
Potato Fundamentals:

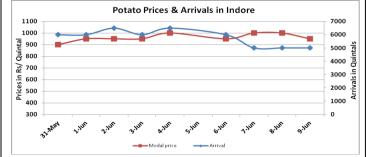
- In Delhi, modal prices are trading near Rs 1243/ quintal compared to Rs 550/ quintal in corresponding period of 2015.
- According to trade sources in U.P, approximately 10% potato crop has been released so far from a total storage of 116 lakh tons.
- In U.P, average yield for year 2015-16 was estimated to be 23.06 tons per hectares over government last year's average yield which was 22.55 tons per hectares.
- In West Bengal, Agriwatch primary survey has estimated approximately 84% capacitity utilization from a total capacity of 67 lakh tons. So far approximately 12% potato has been released from cold storages.

Potato Wholesale Prices & Arrivals trend in Consumption Centers









(Source: AGRIWATCH)

Note: The above graph is made on data collected by Agriwatch through private sources because Agmarknet data are not consistent and lots of gaps in reporting.

Potato Prices & Arrivals in major Mandis as on 09. June. 2016

Mandis	Farrukhabad	Khandauli	Indore	Bangalore	Tarkeshwar (W.B)	Burdwan (W.B)
Price (Rs./Qtl)	1150-1200	1100-1300	500-1400	1500-1650	1600	1500
Arrivals (Qtl)	-	72000	5000	10000	-	-

Potato Prices & Arrivals in major Mandis as on 08. June. 2016

				,	,	
Mandis	Farrukhabad	Khandauli	Indore	Bangalore	Tarkeshwar(W.B)	Burdwan (W.B)
Price (Rs./Qtl)	1150-1200	1100-1300	500-1400	1600-1700	1580	1500
Arrivals (Qtl)	-	76500	6000	11000	-	-

(Source: Agriwatch)





10 June. 2016

Potato Prices in major markets - Wholesale vs. Retail as 09 June2016

POTATO-Wholesale and Retail Prices							
Centre	Wholesale Prices (Rs./Qtl)	Retail Prices (Rs./Qtl)					
Centre	09.June. 2016	09. June. 2016					
DELHI	1425	2600					
LUCKNOW	1000	1200					
AHMEDABAD	1800	2000					
BHOPAL	1500	2000					
MUMBAI	1500	2400					
JAIPUR	1100	2000					
BHUBANESHWAR	1580	2000					
KOLKATA	1600	2000					
HYDERABAD	2400	2600					
BENGALURU	1600	2000					
TRIVANDPURAM	3000	3500					
CHENNAI	1800	2400					

(Source: Consumer Affairs)

Disclaimer

The information contained in this document has been compiled by Agriwatch from sources believed to be reliable, such as NHB, Agmarknet, etc. and directly from traders in mandis. However, users of this data are requested to use the information with due caution and crosscheck with other sources. This document is not, and should not be construed as an offer to sell or buy any commodities. This document may not be reproduced, distributed or published without the express consent of SFAC



