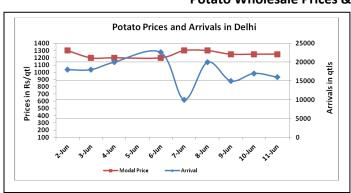
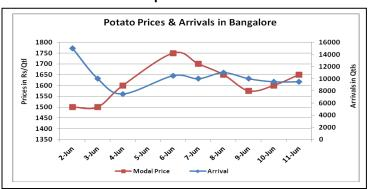
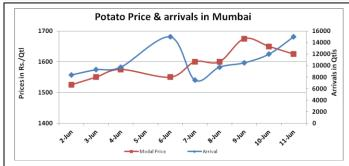
#### **Potato Fundamentals:**

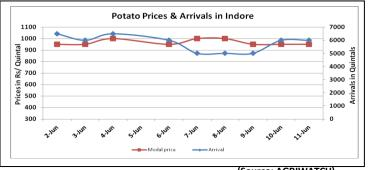
- In Delhi, modal prices are trading near Rs 1243/ quintal compared to Rs 550/ quintal in corresponding period of 2015.
- According to trade sources in U.P, approximately 10% potato crop has been released so far from a total storage of 116 lakh tons.
- In U.P, average yield for year 2015-16 was estimated to be 23.06 tons per hectares over government last year's average yield which was 22.55 tons per hectares.
- In West Bengal, Agriwatch primary survey has estimated approximately 84% capacitity utilization from a total capacity of 67 lakh tons. So far approximately 12% potato has been released from cold storages.

#### **Potato Wholesale Prices & Arrivals trend in Consumption Centers**









(Source: AGRIWATCH)

Note: The above graph is made on data collected by Agriwatch through private sources because Agmarknet data are not consistent and lots of gaps in reporting.

### Potato Prices & Arrivals in major Mandis as on 11. June. 2016

Mandis	Farrukhabad	habad Khandauli Indo		Bangalore	Tarkeshwar (W.B)	Burdwan (W.B)
Price (Rs./Qtl)	1150-1200	1100-1300	500-1400	1600-1700	Closed	Closed
Arrivals (Qtl)	-	72000	6000	9500	Closed	Closed

## Potato Prices & Arrivals in major Mandis as on 10. June. 2016

	Mandis	Farrukhabad	Khandauli	Indore	Bangalore	Tarkeshwar(W.B)	Burdwan (W.B)
	Price (Rs./Qtl)	1100-1200	1100-1300	500-1400	1500-1700	1600	1500
	Arrivals (Qtl)	-	76500	6000	9500	-	-

(Source: Agriwatch)





# Potato Prices in major markets - Wholesale vs. Retail as 10 June2016

POTATO-Wholesale and Retail Prices						
Centre	Wholesale Prices (Rs./Qtl)	Retail Prices (Rs./Qtl)				
centre	10.June. 2016	10. June. 2016				
DELHI	1425	2600				
LUCKNOW	1000	1200				
AHMEDABAD	1800	2000				
BHOPAL	1500	2000				
MUMBAI	1450	2400				
JAIPUR	1150	2000				
BHUBANESHWAR	1580	2000				
KOLKATA	1600	2000				
HYDERABAD	2400	2600				
BENGALURU	1600	2000				
TRIVANDPURAM	3000	3500				
CHENNAI	1800	2400				

(Source: Consumer Affairs)

# Disclaimer

The information contained in this document has been compiled by Agriwatch from sources believed to be reliable, such as NHB, Agmarknet, etc. and directly from traders in mandis. However, users of this data are requested to use the information with due caution and crosscheck with other sources. This document is not, and should not be construed as an offer to sell or buy any commodities. This document may not be reproduced, distributed or published without the express consent of SFAC



