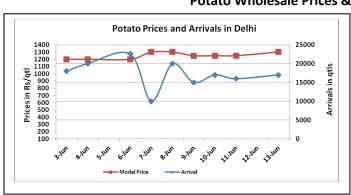
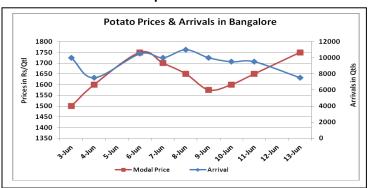
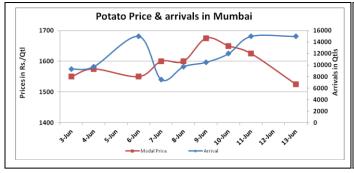
Potato Fundamentals:

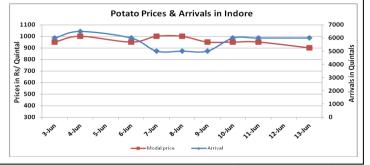
- In Punjab, total cold storage capacity is approximately 19.56 Lakh tons. This year total storage is approximately 19.34 lakh tons which is approximately 98.89% capacity utilization compared to 95.50 % capacity utilization in corresponding period of 2015.
- In West Bengal, potato area is estimated to be 3.84 lakh hectares which is 6.90% lower compared to 4.12 lakh hectares during corresponding period of 2015.
- In West Bengal, approximately 12% potato has been released by end of May month from a total storage of 56.28 lakh tons.
- In Bihar, potato acreage is estimated to be 3.28 lakh hectares compared to 3.18 lakh hectares in corresponding period of 2015.

Potato Wholesale Prices & Arrivals trend in Consumption Centers









(Source: AGRIWATCH)

Note: The above graph is made on data collected by Agriwatch through private sources because Agmarknet data are not consistent and lots of gaps in reporting.

Potato Prices & Arrivals in major Mandis as on 13. June. 2016

Mandis	Farrukhabad	Khandauli	Indore	Bangalore	Tarkeshwar (W.B)	Burdwan (W.B)
Price (Rs./Qtl)	1200-1300	1100-1300	500-1300	1700-1800	1600	1510
Arrivals (Qtl)	-	76500	6000	7500	-	1

Potato Prices & Arrivals in major Mandis as on 11. June. 2016

Mandis	Farrukhabad	Khandauli	Indore	Bangalore	Tarkeshwar(W.B)	Burdwan (W.B)
Price (Rs./Qtl)	1150-1200	1100-1300	500-1400	1600-1700	Closed	Closed
Arrivals (Qtl)	-	72000	6000	9500	Closed	Closed

(Source: Agriwatch)





Potato Prices in major markets – Wholesale vs. Retail as 13 June2016

POTATO-Wholesale and Retail Prices							
Contro	Wholesale Prices (Rs./Qtl)	Retail Prices (Rs./Qtl)					
Centre	13 June 2016	13 June 2016					
DELHI	1500	2600					
LUCKNOW	1000	1200					
AHMEDABAD	1800	2000					
BHOPAL	1500	2000					
MUMBAI	1550	2500					
JAIPUR	1100	2000					
BHUBANESHWAR	1600	2000					
KOLKATA	1600	2000					
HYDERABAD	2400	2600					
BENGALURU	1600	2000					
TRIVANDPURAM	3000	3500					
CHENNAI	1700	2100					

(Source: Consumer Affairs)

Disclaimer

The information contained in this document has been compiled by Agriwatch from sources believed to be reliable, such as NHB, Agmarknet, etc. and directly from traders in mandis. However, users of this data are requested to use the information with due caution and crosscheck with other sources. This document is not, and should not be construed as an offer to sell or buy any commodities. This document may not be reproduced, distributed or published without the express consent of SFAC



