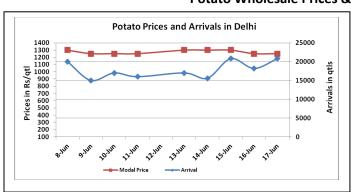
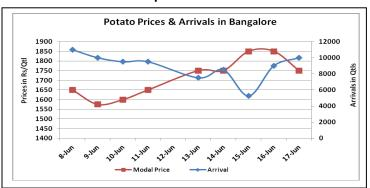
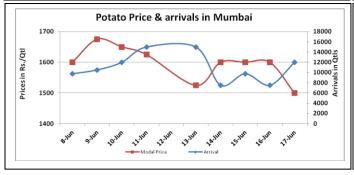
### **Potato Fundamentals:**

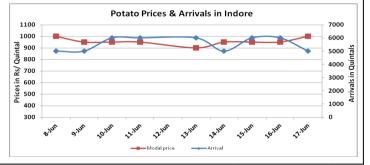
- In Punjab, total cold storage capacity is approximately 19.56 Lakh tons. This year total storage is approximately 19.34 lakh tons which is approximately 98.89% capacity utilization compared to 95.50 % capacity utilization in corresponding period of 2015.
- In West Bengal, potato area is estimated to be 3.84 lakh hectares which is 6.90% lower compared to 4.12 lakh hectares during corresponding period of 2015.
- As per Agriwatch field survey, potato crop for the year of 2015-16 is estimated to be 5.98 lakh hectares and production is estimated to be approx 142.39 lakh tons with average yield of 23.60 tons/ha.
- In Bihar, potato acreage is estimated to be 3.28 lakh hectares compared to 3.18 lakh hectares in corresponding period of 2015.

### **Potato Wholesale Prices & Arrivals trend in Consumption Centers**









(Source: AGRIWATCH)

Note: The above graph is made on data collected by Agriwatch through private sources because Agmarknet data are not consistent and lots of gaps in reporting.

# Potato Prices & Arrivals in major Mandis as on 17. June. 2016

Mandis	Farrukhabad	Khandauli	Indore	Bangalore	Tarkeshwar (W.B)	Burdwan (W.B)
Price (Rs./Qtl)	1050-1150	1100-1300	500-1400	1700-1900	1630	1520
Arrivals (Qtl)	-	76500	6000	10000	-	1

### Potato Prices & Arrivals in major Mandis as on 16. June. 2016

Mandis	Farrukhabad	Khandauli	Indore	Bangalore	Tarkeshwar(W.B)	Burdwan (W.B)
Price (Rs./Qtl)	1050-1150	1100-1300	500-1400	1800-1900	1630	1520
Arrivals (Qtl)	-	81000	6000	9000	-	1

(Source: Agriwatch)





## Potato Prices in major markets – Wholesale vs. Retail as 17 June2016

POTATO-Wholesale and Retail Prices						
Combine	Wholesale Prices (Rs./Qtl)	Retail Prices (Rs./Qtl)				
Centre	17 June 2016	17 June 2016				
DELHI	1500	2600				
LUCKNOW	1600	2000				
AHMEDABAD	2100	2300				
BHOPAL	1400	1800				
MUMBAI	1450	2200				
JAIPUR	1100	2000				
BHUBANESHWAR	1600	2000				
KOLKATA	1600	2000				
HYDERABAD	2400	2600				
BENGALURU	1600	2000				
TRIVANDPURAM	3000	3200				
CHENNAI	1800	2300				

(Source: Consumer Affairs)

#### Disclaimer

The information contained in this document has been compiled by Agriwatch from sources believed to be reliable, such as NHB, Agmarknet, etc. and directly from traders in mandis. However, users of this data are requested to use the information with due caution and crosscheck with other sources. This document is not, and should not be construed as an offer to sell or buy any commodities. This document may not be reproduced, distributed or published without the express consent of SFAC



