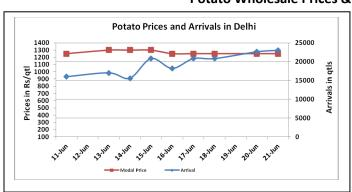
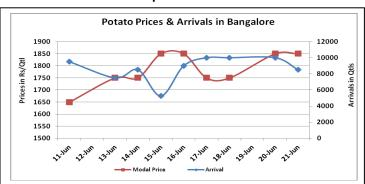
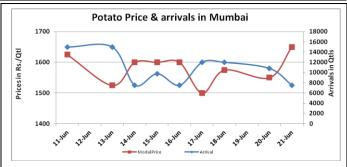
#### **Potato Fundamentals:**

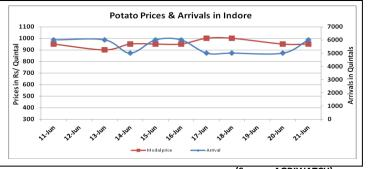
- In Punjab, potato production is estimated to be approximately 25.10 lakh tons compared to 22.87 lakh tons in corresponding period of 2015.
- In West Bengal, potato area is estimated to be 3.84 lakh hectares which is 6.90% lower compared to 4.12 lakh hectares during corresponding period of 2015.
- In West Bengal, average loading price this year comes out to be Rs. 1070/Qtl against last year's average loading price of Rs. 475/Qtl. Higher loading price and lower storage this year was due to lower production in West Bengal because of fall in yield due to poor weather and untimely rains.
- In Bihar, potato acreage is estimated to be 3.28 lakh hectares compared to 3.18 lakh hectares in corresponding period of 2015.

### **Potato Wholesale Prices & Arrivals trend in Consumption Centers**









(Source: AGRIWATCH)

Note: The above graph is made on data collected by Agriwatch through private sources because Agmarknet data are not consistent and lots of gaps in reporting.

## Potato Prices & Arrivals in major Mandis as on 21. June. 2016

Mandis	Farrukhabad	Khandauli	Indore	Bangalore	Tarkeshwar (W.B)	Burdwan (W.B)
Price (Rs./Qtl)	1150-1250	1100-1350	500-1400	1800-1900	1630	1520
Arrivals (Qtl)	-	76500	6000	8500	-	1

# Potato Prices & Arrivals in major Mandis as on 20.June.2016

Mandis	Farrukhabad	Khandauli	Indore	Bangalore	Tarkeshwar(W.B)	Burdwan (W.B)
Price (Rs./Qtl)	1150-1250	1100-1300	500-1400	1800-1900	1630	1520
Arrivals (Qtl)	-	76500	5000	10000	-	1

(Source: Agriwatch)





## Potato Prices in major markets – Wholesale vs. Retail as 21 June2016

POTATO-Wholesale and Retail Prices						
Contro	Wholesale Prices (Rs./Qtl)	Retail Prices (Rs./Qtl)				
Centre	21 June 2016	21 June 2016				
DELHI	1475	2800				
LUCKNOW	1600	2000				
AHMEDABAD	2100	2300				
BHOPAL	1400	1800				
MUMBAI	1550	2400				
JAIPUR	1150	2000				
BHUBANESHWAR	1600	2000				
KOLKATA	1600	2000				
HYDERABAD	2400	2600				
BENGALURU	1600	2000				
TRIVANDPURAM	3000	3500				
CHENNAI	1800	2000				

(Source: Consumer Affairs)

## Disclaimer

The information contained in this document has been compiled by Agriwatch from sources believed to be reliable, such as NHB, Agmarknet, etc. and directly from traders in mandis. However, users of this data are requested to use the information with due caution and crosscheck with other sources. This document is not, and should not be construed as an offer to sell or buy any commodities. This document may not be reproduced, distributed or published without the express consent of SFAC



