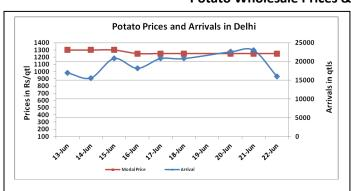
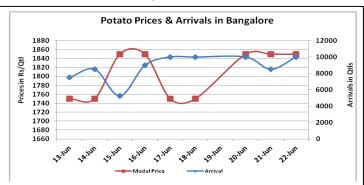
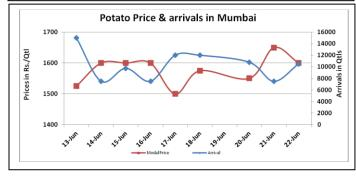
Potato Fundamentals:

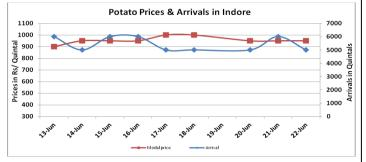
- In U.P, State Government's potato acreage estimate for 2015-16 is 5.93 lakh hectares vs. last year's estimate of 5.50 lakh hectares. But NHRDF has reported Last year's acreage as 607.32 hectares with an average yield 24.50 ton/Ha.
- In U.P, capacity utilization during 2015-16 was approximately 95.7% against last year's utilization of 94.5%. Thus total storage quantity during the beginning of the season is calculated to be around 119.62 lakh tons.
- In West Bengal, potato area is estimated to be 3.84 lakh hectares which is 6.90% lower compared to 4.12 lakh hectares during corresponding period of 2015.
- In Bihar, potato acreage is estimated to be 3.28 lakh hectares compared to 3.18 lakh hectares in corresponding period of 2015.

Potato Wholesale Prices & Arrivals trend in Consumption Centers









(Source: AGRIWATCH)

Note: The above graph is made on data collected by Agriwatch through private sources because Agmarknet data are not consistent and lots of gaps in reporting.

Potato Prices & Arrivals in major Mandis as on 22. June. 2016

| Mandis | Farrukhabad | Khandauli | Indore | Bangalore | Tarkeshwar (W.B) | Burdwan (W.B) |
|-----------------|-------------|-----------|----------|-----------|------------------|---------------|
| Price (Rs./Qtl) | 1150-1250 | 1100-1350 | 500-1400 | 1800-1900 | 1630 | 1520 |
| Arrivals (Qtl) | - | 72000 | 5000 | 10000 | - | - |

Potato Prices & Arrivals in major Mandis as on 21. June. 2016

| Mandis | Farrukhabad | Khandauli | Indore | Bangalore | Tarkeshwar(W.B) | Burdwan (W.B) |
|-----------------|-------------|-----------|----------|-----------|-----------------|---------------|
| Price (Rs./Qtl) | 1150-1250 | 1100-1350 | 500-1400 | 1800-1900 | 1630 | 1520 |
| Arrivals (Qtl) | - | 76500 | 6000 | 8500 | - | 1 |

(Source: Agriwatch)





Potato Prices in major markets - Wholesale vs. Retail as 22 June2016

| POTATO-Wholesale and Retail Prices | | | | | | |
|------------------------------------|----------------------------|-------------------------|--|--|--|--|
| Centre | Wholesale Prices (Rs./Qtl) | Retail Prices (Rs./Qtl) | | | | |
| centre | 22 June 2016 | 22 June 2016 | | | | |
| DELHI | 1450 | 2800 | | | | |
| LUCKNOW | 1600 | 2000 | | | | |
| AHMEDABAD | 2100 | 2300 | | | | |
| BHOPAL | 1400 | 1800 | | | | |
| MUMBAI | 1600 | 2500 | | | | |
| JAIPUR | 1150 | 2000 | | | | |
| BHUBANESHWAR | 1600 | 2000 | | | | |
| KOLKATA | 1600 | 2000 | | | | |
| HYDERABAD | 2400 | 2600 | | | | |
| BENGALURU | 1600 | 2000 | | | | |
| TRIVANDPURAM | 3000 | 3500 | | | | |
| CHENNAI | 1800 | 2000 | | | | |

(Source: Consumer Affairs)

Disclaimer

The information contained in this document has been compiled by Agriwatch from sources believed to be reliable, such as NHB, Agmarknet, etc. and directly from traders in mandis. However, users of this data are requested to use the information with due caution and crosscheck with other sources. This document is not, and should not be construed as an offer to sell or buy any commodities. This document may not be reproduced, distributed or published without the express consent of SFAC



