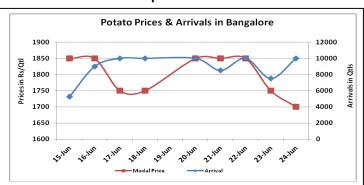
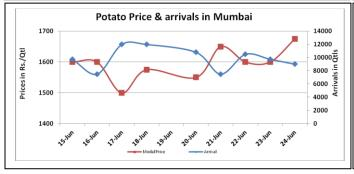
Potato Fundamentals:

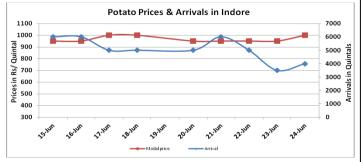
- In U.P, State Government's potato acreage estimate for 2015-16 is 5.93 lakh hectares vs. last year's estimate of 5.50 lakh hectares. But NHRDF has reported Last year's acreage as 607.32 hectares with an average yield 24.50 ton/Ha.
- In U.P, capacity utilization during 2015-16 was approximately 95.7% against last year's utilization of 94.5%. Thus total storage quantity during the beginning of the season is calculated to be around 119.62 lakh tons.
- In West Bengal, potato area is estimated to be 3.84 lakh hectares which is 6.90% lower compared to 4.12 lakh hectares during corresponding period of 2015.
- In Bihar, potato acreage is estimated to be 3.28 lakh hectares compared to 3.18 lakh hectares in corresponding period of 2015.

Potato Wholesale Prices & Arrivals trend in Consumption Centers









(Source: AGRIWATCH)

Note: The above graph is made on data collected by Agriwatch through private sources because Agmarknet data are not consistent and lots of gaps in reporting.

Potato Prices & Arrivals in major Mandis as on 24. June. 2016

Mandis	Farrukhabad	Khandauli	Indore	Bangalore	Tarkeshwar (W.B)	Burdwan (W.B)
Price (Rs./Qtl)	1150-1250	1100-1300	500-1500	1600-1800	1630	1530
Arrivals (Qtl)	-	76500	4000	10000	-	-

Potato Prices & Arrivals in major Mandis as on 23. June. 2016

Mandis	Farrukhabad	Khandauli	Indore	Bangalore	Tarkeshwar(W.B)	Burdwan (W.B)
Price (Rs./Qtl)	1150-1250	1100-1350	500-1400	1700-1800	1630	1530
Arrivals (Qtl)	-	81000	3500	7500	-	-

(Source: Agriwatch)





Potato Prices in major markets - Wholesale vs. Retail as 24 June2016

POTATO-Wholesale and Retail Prices						
Centre	Wholesale Prices (Rs./Qtl)	Retail Prices (Rs./Qtl)				
centre	24 June 2016	24 June 2016				
DELHI	1475	2800				
LUCKNOW	1600	2000				
AHMEDABAD	2100	2300				
BHOPAL	1400	1800				
MUMBAI	1550	2500				
JAIPUR	1150	2000				
BHUBANESHWAR	1600	2000				
KOLKATA	1600	2000				
HYDERABAD	2400	2600				
BENGALURU	1600	2000				
TRIVANDPURAM	3000	3500				
CHENNAI	1800	2200				

(Source: Consumer Affairs)

Disclaime

The information contained in this document has been compiled by Agriwatch from sources believed to be reliable, such as NHB, Agmarknet, etc. and directly from traders in mandis. However, users of this data are requested to use the information with due caution and crosscheck with other sources. This document is not, and should not be construed as an offer to sell or buy any commodities. This document may not be reproduced, distributed or published without the express consent of SFAC



