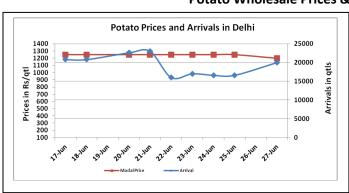
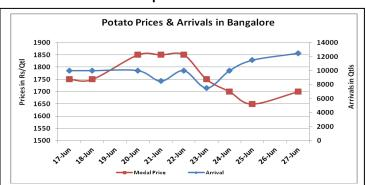
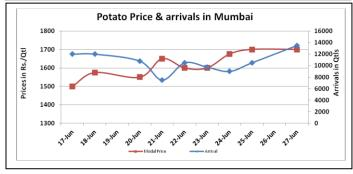
### **Potato Fundamentals:**

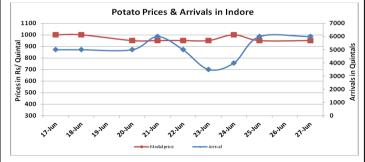
- In West Bengal, potato area is estimated to be 3.84 lakh hectares which is 6.90% lower compared to 4.12 lakh hectares during corresponding period of 2015.
- In West Bengal approximately 20% of potato has been released from cold stores compared to 17% in corresponding period of 2015. This year total storage was approximately 54 lakh ton compared to corresponding period of 67 lakh ton in corresponding period of 2015.
- In Bihar, potato acreage is estimated to be 3.28 lakh hectares compared to 3.18 lakh hectares in corresponding period of 2015.
- In Punjab, total cold storage capacity is approximately 19.56 Lakh tons. This year total storage is approximately 19.34 lakh tons which is approximately 98.89% capacity utilization compared to 95.50 % capacity utilization in corresponding period of 2015.

#### **Potato Wholesale Prices & Arrivals trend in Consumption Centers**









(Source: AGRIWATCH)

Note: The above graph is made on data collected by Agriwatch through private sources because Agmarknet data are not consistent and lots of gaps in reporting.

# Potato Prices & Arrivals in major Mandis as on 27. June. 2016

| Mandis          | Farrukhabad | Khandauli | Indore   | Bangalore | Tarkeshwar (W.B) | Burdwan (W.B) |
|-----------------|-------------|-----------|----------|-----------|------------------|---------------|
| Price (Rs./Qtl) | 1150-1300   | 1200-1400 | 500-1500 | 1600-1800 | 1630             | 1530          |
| Arrivals (Qtl)  | -           | 72000     | 750      | 12500     | -                | -             |

### Potato Prices & Arrivals in major Mandis as on 25. June. 2016

| Mandis          | Farrukhabad | Khandauli | Indore   | Bangalore | Tarkeshwar(W.B) | Burdwan (W.B) |
|-----------------|-------------|-----------|----------|-----------|-----------------|---------------|
| Price (Rs./Qtl) | 1150-1250   | 1150-1350 | 500-1400 | 1600-1700 | Closed          | Closed        |
| Arrivals (Qtl)  | -           | 72000     | 6000     | 11500     | Closed          | Closed        |

(Source: Agriwatch)





## Potato Prices in major markets - Wholesale vs. Retail as 27 June2016

| POTATO-Wholesale and Retail Prices |                            |                         |  |  |  |  |
|------------------------------------|----------------------------|-------------------------|--|--|--|--|
| Centre                             | Wholesale Prices (Rs./Qtl) | Retail Prices (Rs./Qtl) |  |  |  |  |
| centre                             | 27 June 2016               | 27 June 2016            |  |  |  |  |
| DELHI                              | 1475                       | 2800                    |  |  |  |  |
| LUCKNOW                            | 1600                       | 2000                    |  |  |  |  |
| AHMEDABAD                          | 2100                       | 2300                    |  |  |  |  |
| BHOPAL                             | 1400                       | 1800                    |  |  |  |  |
| MUMBAI                             | 1700                       | 2600                    |  |  |  |  |
| JAIPUR                             | 1150                       | 2000                    |  |  |  |  |
| BHUBANESHWAR                       | 1600                       | 2000                    |  |  |  |  |
| KOLKATA                            | 1600                       | 2000                    |  |  |  |  |
| HYDERABAD                          | 2400                       | 2600                    |  |  |  |  |
| BENGALURU                          | 1600                       | 2000                    |  |  |  |  |
| TRIVANDPURAM                       | 3000                       | 3500                    |  |  |  |  |
| CHENNAI                            | 1800                       | 2200                    |  |  |  |  |

(Source: Consumer Affairs)

#### Disclaimer

The information contained in this document has been compiled by Agriwatch from sources believed to be reliable, such as NHB, Agmarknet, etc. and directly from traders in mandis. However, users of this data are requested to use the information with due caution and crosscheck with other sources. This document is not, and should not be construed as an offer to sell or buy any commodities. This document may not be reproduced, distributed or published without the express consent of SFAC



