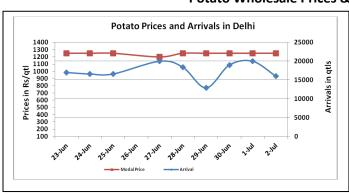
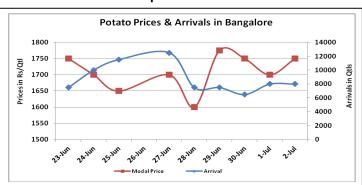
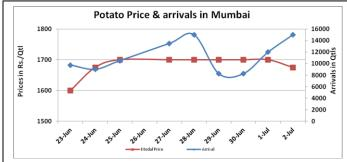
Potato Fundamentals:

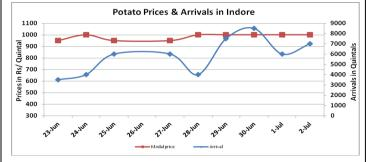
- In West Bengal, potato area is estimated to be 3.84 lakh hectares which is 6.90% lower compared to 4.12 lakh hectares during corresponding period of 2015.
- In West Bengal approximately 20% of potato has been released from cold stores compared to 17% in corresponding period of 2015. This year total storage was approximately 54 lakh ton compared to corresponding period of 67 lakh ton in corresponding period of 2015.
- According to trade sources in U.P, approximately 16% potato crop has been released so far from a total storage of 116 lakh tons.
- In Bihar approximately 17% potato has released so far from a total storage capacity of 15.2 lakh tons.

Potato Wholesale Prices & Arrivals trend in Consumption Centers









(Source: AGRIWATCH)

Note: The above graph is made on data collected by Agriwatch through private sources because Agmarknet data are not consistent and lots of gaps in reporting.

Potato Prices & Arrivals in major Mandis as on 02. July. 2016

Mandis	Farrukhabad Khandauli Indore		Bangalore	Tarkeshwar (W.B)	Burdwan (W.B)	
Price (Rs./Qtl)	1250-1350	1100-1350	500-1500	1700-1800	Closed	Closed
Arrivals (Qtl)	-	76500	7000	8000	Closed	Closed

Potato Prices & Arrivals in major Mandis as on 01.June.2016

Mandis	Farrukhabad	Khandauli	Indore	Bangalore	Tarkeshwar(W.B)	Burdwan (W.B)
Price (Rs./Qtl)	1250-1350	1100-1350	500-1500	1600-1800	1660	1540
Arrivals (Qtl)	-	72000	6000	8000	-	-

(Source: Agriwatch)





Potato Prices in major markets - Wholesale vs. Retail as 01 July2016

POTATO-Wholesale and Retail Prices						
Contro	Wholesale Prices (Rs./Qtl)	Retail Prices (Rs./Qtl)				
Centre	01 July 2016	01 July 2016				
DELHI	1425	2800				
LUCKNOW	1600	2000				
AHMEDABAD	2100	2300				
BHOPAL	1400	1800				
MUMBAI	1600	2600				
JAIPUR	1150	2000				
BHUBANESHWAR	1325	1800				
KOLKATA	1750	1800				
HYDERABAD	2400	2600				
BENGALURU	NR	NR				
TRIVANDPURAM	3000	3500				
CHENNAI	1800	2400				

(Source: Consumer Affairs)

Disclaimer

The information contained in this document has been compiled by Agriwatch from sources believed to be reliable, such as NHB, Agmarknet, etc. and directly from traders in mandis. However, users of this data are requested to use the information with due caution and crosscheck with other sources. This document is not, and should not be construed as an offer to sell or buy any commodities. This document may not be reproduced, distributed or published without the express consent of SFAC

