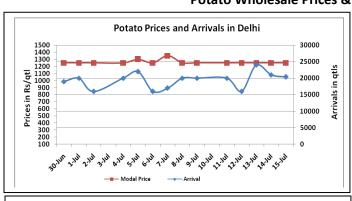
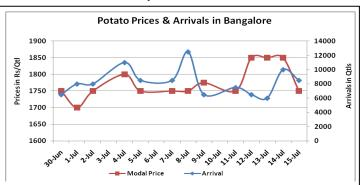
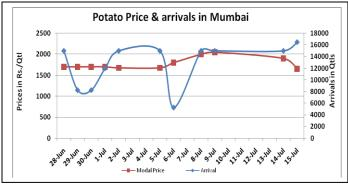
### **Potato Fundamentals:**

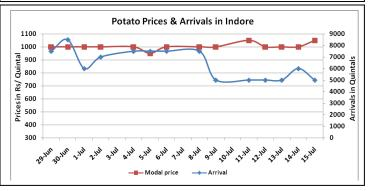
- Continue steady sentiment witnessed in Potato domestic market on Friday.
- In Bihar approximately 16% potato has been released so far from a total storage capacity of 12.97 lakh tons. Last year total storage was approximately 13.16 lakh tons and release by June end was 14%.
- In Punjab, so far approximately 20% potato has been released from a total storage of 19.34 lakh tons. In 2015, approximately 18% of potato was released by June end from a total storage of 18.61 lakh tons.
- In West Bengal approximately 20% of potato has been released from cold stores compared to 17% in corresponding period of 2015. This year total storage was approximately 54 lakh ton compared to corresponding period of 67 lakh ton in corresponding period of 2015.
- In U.P, total storage this year was approximately 112 lakh ton which was similar to corresponding period of last year. This year release from cold storage is approximately 14% compared to 16% in corresponding period of 2015.

## **Potato Wholesale Prices & Arrivals trend in Consumption Centers**









Note: The above graph is made on data collected by Agriwatch through private sources because Agmarknet data are not consistent and lots of gaps in reporting.

### Potato Prices & Arrivals in major Mandis as on 15. July. 2016

Mandis	Farrukhabad	Khandauli	Indore	Bangalore	Tarkeshwar (W.B)	Burdwan (W.B)
Price (Rs./Qtl)	1400-1650	1200-1400	500-1600	1700-1800	1720	1640
Arrivals (Qtl)	-	72000	5000	8500	-	-

#### Potato Prices & Arrivals in major Mandis as on 14. July. 2016

Mandis	Farrukhabad	Khandauli	Indore	Bangalore	Tarkeshwar(W.B)	Burdwan (W.B)
Price (Rs./Qtl)	1500-1600	1200-1400	500-1500	1800-1900	1720	1640
Arrivals (Qtl)	-	72000	6000	10000	-	-

(Source: Agriwatch)





# Potato Prices in major markets - Wholesale vs. Retail as 15 July 2016

POTATO-Wholesale and Retail Prices						
Contra	Wholesale Prices (Rs./Qtl)	Retail Prices (Rs./Qtl)				
Centre	15 July 2016	15 July 2016				
DELHI	1500	2800				
LUCKNOW	1900	2500				
AHMEDABAD	2100	2300				
BHOPAL	1500	2000				
MUMBAI	1800	3000				
JAIPUR	1200	2000				
BHUBANESHWAR	1700	2200				
KOLKATA	1600	2000				
HYDERABAD	2400	2600				
BENGALURU	1600	2000				
TRIVANDPURAM	2700	3500				
CHENNAI	1900	2700				

(Source: Consumer Affairs)

#### Disclaime

The information contained in this document has been compiled by Agriwatch from sources believed to be reliable, such as NHB, Agmarknet, etc. and directly from traders in mandis. However, users of this data are requested to use the information with due caution and crosscheck with other sources. This document is not, and should not be construed as an offer to sell or buy any commodities. This document may not be reproduced, distributed or published without the express consent of SFAC



