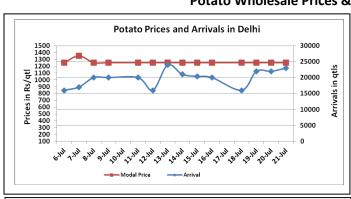
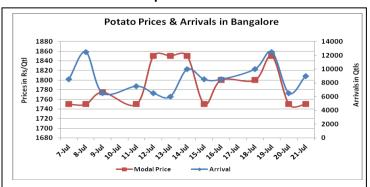
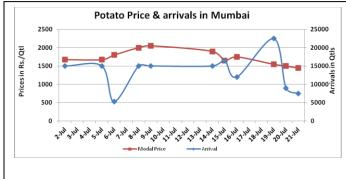
Potato Fundamentals:

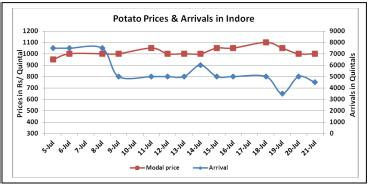
- In Hassan, approximately 8019.6 ha of area is sown which is 48.13% lower than last year.
- In Khanduali (Agra), potato prices are trading near 1400/ qtl compared to Rs 700/ quintal in corresponding period of 2015.
- In West Bengal approximately 29% of potato has been released from cold stores compared to 24% in corresponding period of 2015. This year total storage was approximately 54 lakh ton compared to corresponding period of 67 lakh ton in corresponding period of 2015.
- In Delhi, potato prices are trading near Rs 1250/ quintal compared to Rs 645/ quintal in corresponding year of 2015.

Potato Wholesale Prices & Arrivals trend in Consumption Centers









Note: The above graph is made on data collected by Agriwatch through private sources because Agmarknet data are not consistent and lots of gaps in reporting.

Potato Prices & Arrivals in major Mandis as on 21. July. 2016

Mandis	Farrukhabad	Khandauli	Indore	Bangalore	Tarkeshwar (W.B)	Burdwan (W.B)
Price (Rs./Qtl)	1400-1500	1400-1500	500-1500	1700-1800	1720	1640
Arrivals (Qtl)	-	72000	4500	9000	-	-

Potato Prices & Arrivals in major Mandis as on 20.July.2016

Mandis	Farrukhabad	Khandauli	Indore	Bangalore	Tarkeshwar(W.B)	Burdwan (W.B)
Price (Rs./Qtl)	1400-1500	1400-1600	500-1500	1600-1900	1720	1640
Arrivals (Qtl)	-	49500	5000	6500	-	1

(Source: Agriwatch)





Potato Prices in major markets - Wholesale vs. Retail as 21 July 2016

POTATO-Wholesale and Retail Prices							
Centre	Wholesale Prices (Rs./Qtl)	Retail Prices (Rs./Qtl)					
Centre	21 July 2016	21 July 2016					
DELHI	1575	2900					
LUCKNOW	1900	2500					
AHMEDABAD	2100	2300					
BHOPAL	2200	2800					
MUMBAI	1650	2900					
JAIPUR	1300	2000					
BHUBANESHWAR	1700	2200					
KOLKATA	1800	1900					
HYDERABAD	2400	2600					
BENGALURU	1600	2000					
TRIVANDPURAM	3000	3500					
CHENNAI	1800	2600					

(Source: Consumer Affairs)

Disclaimer

The information contained in this document has been compiled by Agriwatch from sources believed to be reliable, such as NHB, Agmarknet, etc. and directly from traders in mandis. However, users of this data are requested to use the information with due caution and crosscheck with other sources. This document is not, and should not be construed as an offer to sell or buy any commodities. This document may not be reproduced, distributed or published without the express consent of SFAC



