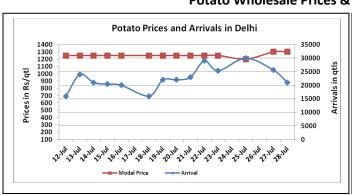
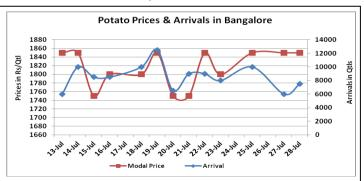
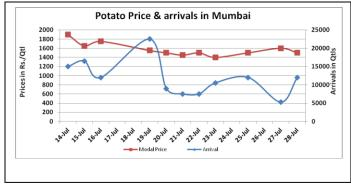
#### **Potato Fundamentals:**

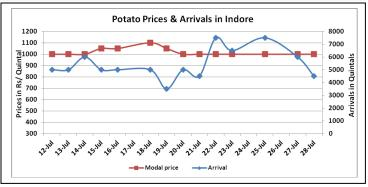
- Government has imposed Minimum Export Prices (MEP) 0F \$360/ quintal to increase domestic availability and bring down prices lower in domestic market.
- In Hassan, approximately 9922 ha of area is sown compared to 15460 hectares in corresponding period of 2015.
- In Karnataka Hassan contribute approximately 84% of total potato sown area. Belgaum and Dhardwad districts contribute in the remaining sown area.
- In Bangalore, potato prices are trading near Rs 1800/ quintal compared to Rs 1065/ quintal in corresponding period of 2015.
- In Delhi, potato modal prices are trading near Rs 1250/ quintal compared to Rs 645/ quintal in corresponding year of 2015.

## **Potato Wholesale Prices & Arrivals trend in Consumption Centers**









Note: The above graph is made on data collected by Agriwatch through private sources because Agmarknet data are not consistent and lots of gaps in reporting.

### Potato Prices & Arrivals in major Mandis as on 27. July. 2016

Mandis	Farrukhabad	Khandauli	Indore	Bangalore	Tarkeshwar (W.B)	Burdwan (W.B)
Price (Rs./Qtl)	1350-1450	1400-1600	500-1500	1800-1900	1730	1620
Arrivals (Qtl)	-	54000	4500	7500	-	-

#### Potato Prices & Arrivals in major Mandis as on 26. July. 2016

Mandis	Farrukhabad	Khandauli	Indore	Bangalore	Tarkeshwar(W.B)	Burdwan (W.B)
Price (Rs./Qtl)	1350-1450	NR	500-1500	1800-1900	1730	1620
Arrivals (Qtl)	-	NR	6000	6000	-	-

(Source: Agriwatch)





# Potato Prices in major markets – Wholesale vs. Retail as 27 July 2016

POTATO-Wholesale and Retail Prices						
Contro	Wholesale Prices (Rs./Qtl)	Retail Prices (Rs./Qtl)				
Centre	27 July 2016	27 July 2016				
DELHI	1575	2900				
LUCKNOW	1900	2500				
AHMEDABAD	2100	2300				
BHOPAL	2200	2500				
MUMBAI	1600	2600				
JAIPUR	1100	1800				
BHUBANESHWAR	1740	2200				
KOLKATA	1600	2000				
HYDERABAD	2400	2600				
BENGALURU	1600	2000				
TRIVANDPURAM	3000	3200				
CHENNAI	1500	2000				

(Source: Consumer Affairs)

#### Disclaimer

The information contained in this document has been compiled by Agriwatch from sources believed to be reliable, such as NHB, Agmarknet, etc. and directly from traders in mandis. However, users of this data are requested to use the information with due caution and crosscheck with other sources. This document is not, and should not be construed as an offer to sell or buy any commodities. This document may not be reproduced, distributed or published without the express consent of SFAC



