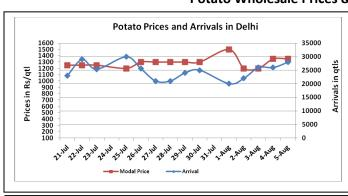
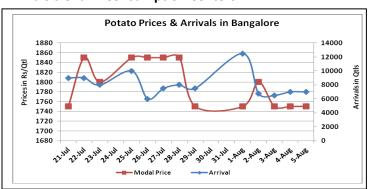
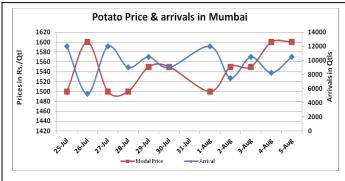
Potato Fundamentals:

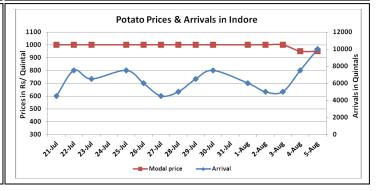
- Government has imposed Minimum Export Prices (MEP) 0F \$360/ quintal to increase domestic availability and bring down prices lower in domestic market.
- In Hassan, approximately 9922 ha of area is sown compared to 15460 hectares in corresponding period of 2015.
- Average loading prices in 2016 was comparatively much higher than 2015 in major producing regions. In west Bengal Average loading prices was Rs. 1070 where as last year it was Rs. 475/Qtl
- In Delhi, potato modal prices are trading near Rs 1250/ quintal compared to Rs 645/ quintal in corresponding year of 2015.

Potato Wholesale Prices & Arrivals trend in Consumption Centers









Note: The above graph is made on data collected by Agriwatch through private sources because Agmarknet data are not consistent and lots of gaps in reporting.

Potato Prices & Arrivals in major Mandis as on 05.Aug.2016

Mandis	Farrukhabad	Khandauli	Indore	Bangalore	Tarkeshwar (W.B)	Burdwan (W.B)
Price (Rs./Qtl)	1320-1425	1300-1500	500-1400	1700-1800	1720	1620
Arrivals (Qtl)	-	54000	10000	7000	-	-

Potato Prices & Arrivals in major Mandis as on 04.Aug.2016

Mandis	Farrukhabad	Khandauli	Indore	Bangalore	Tarkeshwar(W.B)	Burdwan (W.B)
Price (Rs./Qtl)	1300-1400	1300-1500	500-1400	1700-1800	1730	1620
Arrivals (Qtl)	-	54000	7500	7000	-	-

(Source: Agriwatch)





Potato Prices in major markets - Wholesale vs. Retail as 05.Aug.2016

POTATO-Wholesale and Retail Prices						
Contro	Wholesale Prices (Rs./Qtl)	Retail Prices (Rs./Qtl)				
Centre	05 Aug 2016	05 Aug 2016				
DELHI	1575	2900				
LUCKNOW	1900	2500				
AHMEDABAD	2100	2300				
BHOPAL	1900	2200				
MUMBAI	1650	2700				
JAIPUR	1250	1800				
BHUBANESHWAR	1720	2200				
KOLKATA	1600	2000				
HYDERABAD	2400	2600				
BENGALURU	1600	2000				
TRIVANDPURAM	3000	3400				
CHENNAI	1900	2400				

(Source: Consumer Affairs)

Disclaimer

The information contained in this document has been compiled by Agriwatch from sources believed to be reliable, such as NHB, Agmarknet, etc. and directly from traders in mandis. However, users of this data are requested to use the information with due caution and crosscheck with other sources. This document is not, and should not be construed as an offer to sell or buy any commodities. This document may not be reproduced, distributed or published without the express consent of SFAC



