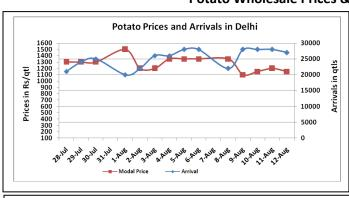
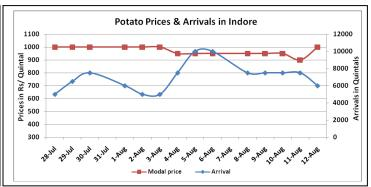
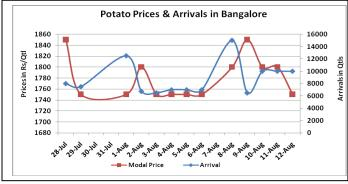
Potato Fundamentals:

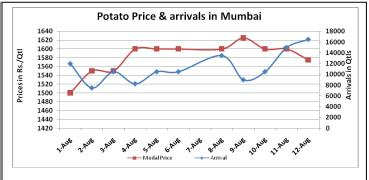
- In Delhi, fresh crop from Uttarakhand and Himanchal Pradesh is arriving in market. Prices of potato from these states are able to fetch above Rs 2000/ quintal.
- In U.P, total by July end is approximately 25.81% has been released compared to 32% in corresponding period of 2015 during same period. Total storage this year and last year was approximately 112 lakh ton.
- In West Bengal approximately 35% of potato has been released from cold stores compared to 29% in corresponding period of 2015. This year total storage was approximately 54 lakh ton compared to corresponding period of 67 lakh ton in corresponding period of 2015.
- In Bihar approximately 29% potato has been released so far from a total storage capacity of 12.97 lakh tons. Last year total storage was approximately 13.16 lakh tons and release by July end was 28%.

Potato Wholesale Prices & Arrivals trend in Consumption Centers









Note: The above graph is made on data collected by Agriwatch through private sources because Agmarknet data are not consistent and lots of gaps in reporting.

Potato Prices & Arrivals in major Mandis as on 12.Aug.2016

| Mandis | Farrukhabad | Khandauli | Indore | Bangalore | Tarkeshwar (W.B) | Burdwan (W.B) |
|-----------------|-------------|-----------|----------|-----------|------------------|---------------|
| Price (Rs./Qtl) | 1300-1400 | 1200-1450 | 500-1500 | 1700-1800 | 1720 | 1600 |
| Arrivals (Qtl) | - | 54000 | 6000 | 10000 | - | - |

Potato Prices & Arrivals in major Mandis as on 11.Aug.2016

| Mandis | Farrukhabad | Khandauli | Indore | Bangalore | Tarkeshwar(W.B) | Burdwan (W.B) |
|-----------------|-------------|-----------|----------|-----------|-----------------|---------------|
| Price (Rs./Qtl) | 1250-1350 | 1200-1450 | 500-1300 | 1700-1900 | 1720 | 1600 |
| Arrivals (Qtl) | - | 54000 | 7500 | 10000 | - | - |

(Source: Agriwatch)





Potato Prices in major markets - Wholesale vs. Retail as 12.Aug.2016

| POTATO-Wholesale and Retail Prices | | | | | | |
|------------------------------------|----------------------------|-------------------------|--|--|--|--|
| Centre | Wholesale Prices (Rs./Qtl) | Retail Prices (Rs./Qtl) | | | | |
| Centre | 12 Aug 2016 | 12 Aug 2016 | | | | |
| DELHI | NR | NR | | | | |
| LUCKNOW | 1900 | 2500 | | | | |
| AHMEDABAD | 2100 | 2300 | | | | |
| BHOPAL | 1800 | 2000 | | | | |
| MUMBAI | 1575 | 2500 | | | | |
| JAIPUR | 1100 | 1800 | | | | |
| BHUBANESHWAR | 1660 | 2000 | | | | |
| KOLKATA | 1600 | 2000 | | | | |
| HYDERABAD | 2400 | 2600 | | | | |
| BENGALURU | 1600 | 2000 | | | | |
| TRIVANDPURAM | 2800 | 3000 | | | | |
| CHENNAI | 1900 | 2300 | | | | |

(Source: Consumer Affairs)

Disclaimer

The information contained in this document has been compiled by Agriwatch from sources believed to be reliable, such as NHB, Agmarknet, etc. and directly from traders in mandis. However, users of this data are requested to use the information with due caution and crosscheck with other sources. This document is not, and should not be construed as an offer to sell or buy any commodities. This document may not be reproduced, distributed or published without the express consent of SFAC



