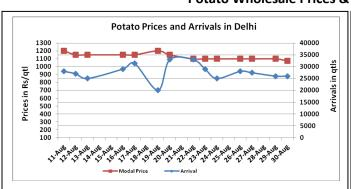
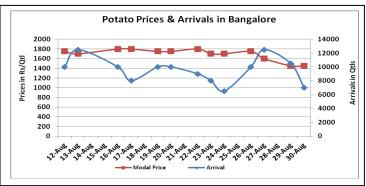
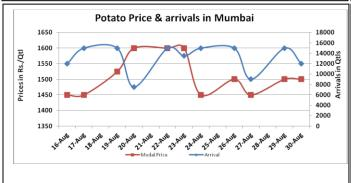
### **Potato Fundamentals:**

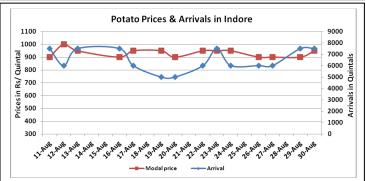
- In Delhi, fresh crop from Uttarakhand and Himanchal Pradesh is able to fetch price above Rs 2000/ quintal.
- In West Bengal so far approximately 43% potato has been released from a total storage of 55.46 lakh ton. Last year by this time approximately 39% potato had been released from a total storage of 66.56 lakh ton.
- In Bangalore, potato is arriving in market from U.P and local region (Hassan). Hassan crop is contributing approximately 30% to the total arrival.
- Across the country potato prices are expected to trade range bound for coming week because of sufficient stocks available in cold storages for coming months.

### **Potato Wholesale Prices & Arrivals trend in Consumption Centers**









Note: The above graph is made on data collected by Agriwatch through private sources because Agmarknet data are not consistent and lots of gaps in reporting.

## Potato Prices & Arrivals in major Mandis as on 30.Aug.2016

Mandis	Farrukhabad	Khandauli	Indore	Bangalore	Tarkeshwar (W.B)	Burdwan (W.B)
Price (Rs./Qtl)	1200-1300	1450	500-1400	1200-1700	1700	1610
Arrivals (Qtl)	-	45000	7500	7000	-	-

## Potato Prices & Arrivals in major Mandis as on 29.Aug.2016

Mandis	Farrukhabad	Khandauli	Indore	Bangalore	Tarkeshwar(W.B)	Burdwan (W.B)
Price (Rs./Qtl)	1200-1400	1500	500-1300	1100-1800	1700	1610
Arrivals (Qtl)	-	54000	7500	10500	-	-

(Source: Agriwatch)





# Potato Prices in major markets - Wholesale vs. Retail as 30.Aug.2016

POTATO-Wholesale and Retail Prices						
Centre	Wholesale Prices (Rs./Qtl)	Retail Prices (Rs./Qtl)				
Centre	30 Aug 2016	30 Aug 2016				
DELHI	1425	2900				
LUCKNOW	1600	2000				
AHMEDABAD	2100	2300				
BHOPAL	1800	2000				
MUMBAI	1500	2600				
JAIPUR	1100	1800				
BHUBANESHWAR	1650	2000				
KOLKATA	1600	2000				
HYDERABAD	2400	2600				
BENGALURU	1400	1800				
TRIVANDPURAM	2800	3200				
CHENNAI	1800	2200				

(Source: Consumer Affairs)

#### Disclaimer

The information contained in this document has been compiled by Agriwatch from sources believed to be reliable, such as NHB, Agmarknet, etc. and directly from traders in mandis. However, users of this data are requested to use the information with due caution and crosscheck with other sources. This document is not, and should not be construed as an offer to sell or buy any commodities. This document may not be reproduced, distributed or published without the express consent of SFAC



