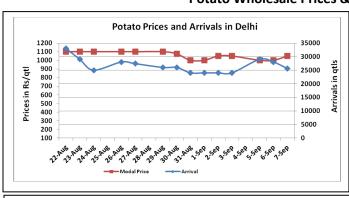
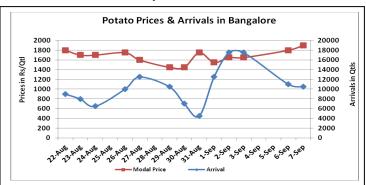
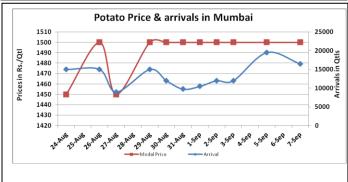
Potato Fundamentals:

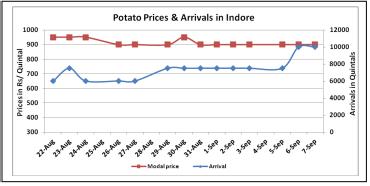
- In Delhi, modal prices are trading near Rs 1028/ quintal compared to Rs 505/ quintal in corresponding period of 2015. In coming days prices are expected to trade in range bound movement.
- In West Bengal so far approximately 46% potato has been released from a total storage of 55.46 lakh ton. Last year by this time approximately 42% potato had been released from a total storage of 66.56 lakh ton.
- In U.P, approximately 40% potato has been released compared to last year's 45% by August end from total storage of 112 lakh tons.
- Potato prices are expected to trade range bound movement for couple of weeks because of higher storage availability in cold storages.

Potato Wholesale Prices & Arrivals trend in Consumption Centers









Note: The above graph is made on data collected by Agriwatch through private sources because Agmarknet data are not consistent and lots of gaps in reporting.

Potato Prices & Arrivals in major Mandis as on 7.Sep.2016

Mandis	Farrukhabad	Khandauli	Indore	Bangalore	Tarkeshwar (W.B)	Burdwan (W.B)
Price (Rs./Qtl)	1100-1250	1300-1400	500-1300	1800-2000	1700	1600
Arrivals (Qtl)	-	45000	10000	10500	-	-

Potato Prices & Arrivals in major Mandis as on 6.Sep.2016

Mandis	Farrukhabad	Khandauli	Indore	Bangalore	Tarkeshwar(W.B)	Burdwan (W.B)
Price (Rs./Qtl)	1100-1150	1300-1400	500-1300	1700-1900	1700	1600
Arrivals (Qtl)	-	45000	100000	11000	-	-

(Source: Agriwatch)





Potato Prices in major markets - Wholesale vs. Retail as 07.Sep.2016

POTATO-Wholesale and Retail Prices							
Contro	Wholesale Prices (Rs./Qtl)	Retail Prices (Rs./Qtl)					
Centre	07 Sep 2016	07 Sep 2016					
DELHI	1425	2900					
LUCKNOW	1600	2000					
AHMEDABAD	1800	2000					
BHOPAL	1800	2000					
MUMBAI	1500	2600					
JAIPUR	1100	2000					
BHUBANESHWAR	1600	2000					
KOLKATA	1600	2000					
HYDERABAD	2400	2600					
BENGALURU	1700	2200					
TRIVANDPURAM	2800	3200					
CHENNAI	1900	2600					

(Source: Consumer Affairs)

Disclaimer

The information contained in this document has been compiled by Agriwatch from sources believed to be reliable, such as NHB, Agmarknet, etc. and directly from traders in mandis. However, users of this data are requested to use the information with due caution and crosscheck with other sources. This document is not, and should not be construed as an offer to sell or buy any commodities. This document may not be reproduced, distributed or published without the express consent of SFAC



