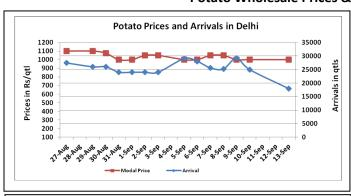
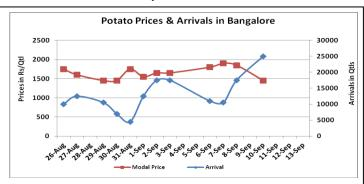
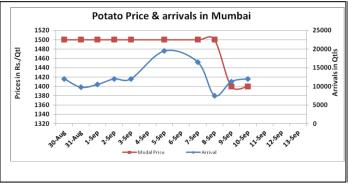
Potato Fundamentals:

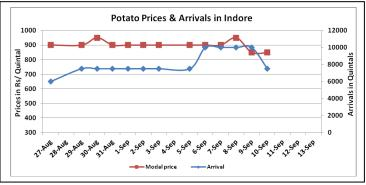
- Most of the markets reported closed on Tuesday due to occasion of Eid festival.
- In Delhi, modal prices are trading near Rs 1020/ quintal compared to Rs 580/ quintal in corresponding period of 2015. In coming week prices are expected to trade between Rs 1000 to Rs 1100/ quintal.
- In U.P, by August end approximately 40% potato crop has been released compared to 45% in corresponding period of 2015. Total storage this year and last year was approximately 112 lakh ton.
- In West Bengal approximately 46% of potato has been released from cold stores compared to 39% in corresponding period of 2015. This year total storage was approximately 54 lakh ton compared to 67 lakh ton in corresponding period of 2015.
- In Bihar approximately 42% potato has been released so far from a total storage capacity of 12.97 lakh tons. Last year total storage was approximately 13.16 lakh tons and release by August end was 40%.

Potato Wholesale Prices & Arrivals trend in Consumption Centers









Note: The above graph is made on data collected by Agriwatch through private sources because Agmarknet data are not consistent and lots of gaps in reporting.

Potato Prices & Arrivals in major Mandis as on 13.Sep.2016

Mandis	Farrukhabad	Khandauli	Indore	Bangalore	Tarkeshwar (W.B)	Burdwan (W.B)
Price (Rs./Qtl)	Closed	Closed	Closed	Closed	Closed	Closed
Arrivals (Qtl)	Closed	Closed	Closed	Closed	Closed	Closed

Potato Prices & Arrivals in major Mandis as on 10.Sep.2016

Mandis	Farrukhabad	Khandauli	Indore	Bangalore	Tarkeshwar(W.B)	Burdwan (W.B)
Price (Rs./Qtl)	1150-1350	1200-1400	500-1200	1200-1700	Closed	Closed
Arrivals (Qtl)	-	45000	7500	25000	Closed	Closed





(Source: Agriwatch)

Potato Prices in major markets - Wholesale vs. Retail as 13.Sep.2016

POTATO-Wholesale and Retail Prices						
Combine	Wholesale Prices (Rs./Qtl)	Retail Prices (Rs./Qtl)				
Centre	13 Sep 2016	13 Sep 2016				
DELHI	1425	2900				
LUCKNOW	NR	NR				
AHMEDABAD	1800	2000				
BHOPAL	NR	NR				
MUMBAI	NR	2500				
JAIPUR	NR	NR				
BHUBANESHWAR	1580	2000				
KOLKATA	1600	2000				
HYDERABAD	2400	2600				
BENGALURU	NR	NR				
TRIVANDPURAM	2800	3200				
CHENNAI	1800	2400				

(Source: Consumer Affairs)

Disclaime

The information contained in this document has been compiled by Agriwatch from sources believed to be reliable, such as NHB, Agmarknet, etc. and directly from traders in mandis. However, users of this data are requested to use the information with due caution and crosscheck with other sources. This document is not, and should not be construed as an offer to sell or buy any commodities. This document may not be reproduced, distributed or published without the express consent of SFAC



