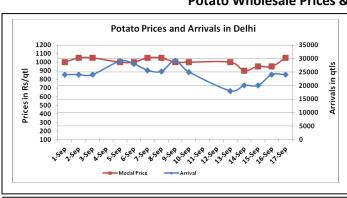
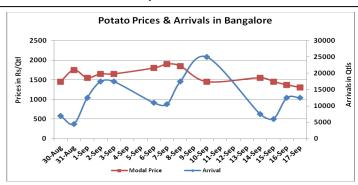
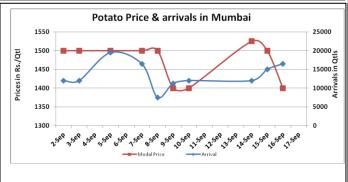
#### **Potato Fundamentals:**

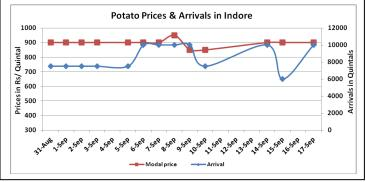
- In Delhi, modal prices are trading near Rs 1413/ quintal compared to Rs 1036/ quintal in corresponding period of 2015. In coming week prices are expected to trade between Rs 1200 to Rs 1400/ quintal.
- In U.P, by mid September approximately 44% potato crop has been released compared to 47% in corresponding period of 2015. Total storage this year and last year was approximately 112 lakh ton.
- In West Bengal approximately 46% of potato has been released from cold stores compared to 39% in corresponding period of 2015. This year total storage was approximately 54 lakh ton compared to 67 lakh ton in corresponding period of 2015.
- Across the country potato prices are trading in range bound movement during the peak month to surge the prices which indicates higher stocks availability in cold storages.

## **Potato Wholesale Prices & Arrivals trend in Consumption Centers**









Note: The above graph is made on data collected by Agriwatch through private sources because Agmarknet data are not consistent and lots of gaps in reporting.

# Potato Prices & Arrivals in major Mandis as on 17.Sep.2016

Mandis	Farrukhabad	Khandauli	Indore	Bangalore	Tarkeshwar (W.B)	Burdwan (W.B)
Price (Rs./Qtl)	1000-1200	1200-1250	500-1300	1000-1600	Closed	Closed
Arrivals (Qtl)	-	45000	10000	12500	Closed	Closed

## Potato Prices & Arrivals in major Mandis as on 16.Sep.2016

Mandis	Farrukhabad	Khandauli	Indore	Bangalore	Tarkeshwar(W.B)	Burdwan (W.B)
Price (Rs./Qtl)	1000-1200	1200-1300	Closed	1000-1740	1700	1600
Arrivals (Qtl)	-	45000	Closed	12500	-	-

(Source: Agriwatch)





## Potato Prices in major markets - Wholesale vs. Retail as 16.Sep.2016

POTATO-Wholesale and Retail Prices							
Contro	Wholesale Prices (Rs./Qtl)	Retail Prices (Rs./Qtl)					
Centre	16 Sep 2016	16 Sep 2016					
DELHI	1400	2900					
LUCKNOW	1600	2000					
AHMEDABAD	1800	2000					
BHOPAL	1800	2000					
MUMBAI	1350	2500					
JAIPUR	1000	1800					
BHUBANESHWAR	1580	2000					
KOLKATA	1600	2000					
HYDERABAD	2400	2600					
BENGALURU	1700	2200					
TRIVANDPURAM	2800	3200					
CHENNAI	NR	NR					

(Source: Consumer Affairs)

#### Disclaimer

The information contained in this document has been compiled by Agriwatch from sources believed to be reliable, such as NHB, Agmarknet, etc. and directly from traders in mandis. However, users of this data are requested to use the information with due caution and crosscheck with other sources. This document is not, and should not be construed as an offer to sell or buy any commodities. This document may not be reproduced, distributed or published without the express consent of SFAC



