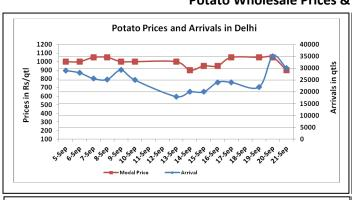
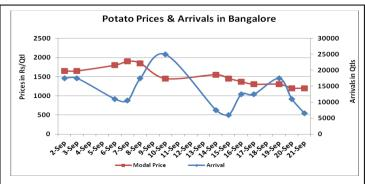
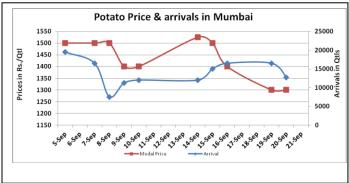
#### **Potato Fundamentals:**

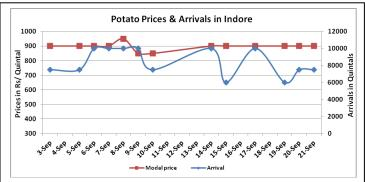
- In Delhi, modal prices are trading near Rs 985/ quintal compared to Rs 700/ quintal in corresponding period of 2015.
- In U.P, by mid September approximately 44% potato crop has been released compared to 47% in corresponding period of 2015. Total storage this year and last year was approximately 112 lakh ton.
- In West Bengal approximately 46% of potato has been released from cold stores compared to 39% in corresponding period of 2015. This year total storage was approximately 54 lakh ton compared to 67 lakh ton in corresponding period of 2015.
- Across the country potato prices are trading in range bound movement during the peak month to surge the prices which indicates higher stocks availability in cold storages.

## **Potato Wholesale Prices & Arrivals trend in Consumption Centers**









Note: The above graph is made on data collected by Agriwatch through private sources because Agmarknet data are not consistent and lots of gaps in reporting.

### Potato Prices & Arrivals in major Mandis as on 21.Sep.2016

Mandis	Farrukhabad	Khandauli	Indore	Bangalore	Tarkeshwar (W.B)	Burdwan (W.B)
Price (Rs./Qtl)	1000-1150	1100-1200	500-1200	1000-1400	1650	1560
Arrivals (Qtl)	-	36000	6000	6500	-	-

## Potato Prices & Arrivals in major Mandis as on 20.Sep.2016

Mandis	Farrukhabad	Khandauli	Indore	Bangalore	Tarkeshwar(W.B)	Burdwan (W.B)
Price (Rs./Qtl)	1100-1200	1200-1300	500-1300	1000-1400	1670	1580
Arrivals (Qtl)	-	45000	7500	11000	-	1

(Source: Agriwatch)





# Potato Prices in major markets - Wholesale vs. Retail as 21.Sep.2016

POTATO-Wholesale and Retail Prices						
Centre	Wholesale Prices (Rs./Qtl)	Retail Prices (Rs./Qtl)				
Centre	21 Sep 2016	21 Sep 2016				
DELHI	1475	3200				
LUCKNOW	1600	2000				
AHMEDABAD	1800	2000				
BHOPAL	1800	2000				
MUMBAI	1250	2400				
JAIPUR	900	1700				
BHUBANESHWAR	1600	2000				
KOLKATA	1600	2000				
HYDERABAD	2400	2600				
BENGALURU	1700	2100				
TRIVANDPURAM	2700	3200				
CHENNAI	1500	2400				

(Source: Consumer Affairs)

#### Disclaimer

The information contained in this document has been compiled by Agriwatch from sources believed to be reliable, such as NHB, Agmarknet, etc. and directly from traders in mandis. However, users of this data are requested to use the information with due caution and crosscheck with other sources. This document is not, and should not be construed as an offer to sell or buy any commodities. This document may not be reproduced, distributed or published without the express consent of SFAC



