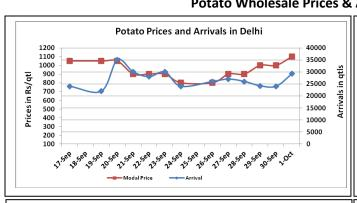
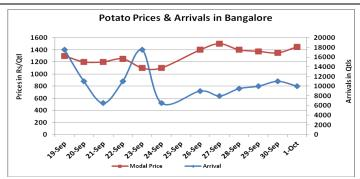
# 03 Oct. 2016

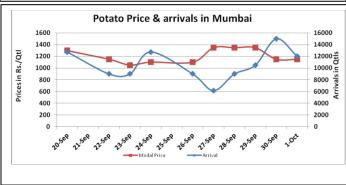
#### **Potato Fundamentals:**

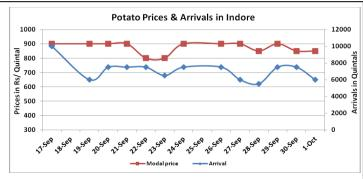
- According to trade sources, potato prices in North India may remain steady or may drop down in coming months if sowing for Rabi season is done timely.
- In Delhi, modal prices are trading near Rs 985/ quintal compared to Rs 700/ quintal in corresponding period of 2015.
- In West Bengal approximately 52% of potato has been released from cold stores compared to 49% in corresponding period of 2015.
- In West Bengal, this year total storage was approximately 54 lakh ton compared to 67 lakh ton in corresponding period of 2015.

## **Potato Wholesale Prices & Arrivals trend in Consumption Centers**









Note: The above graph is made on data collected by Agriwatch through private sources because Agmarknet data are not consistent and lots of gaps in reporting.

### Potato Prices & Arrivals in major Mandis as on 01.Oct.2016

Mandis	Farrukhabad	Khandauli	Indore	Bangalore	Tarkeshwar (W.B)	Burdwan (W.B)
Price (Rs./Qtl)	Closed	Closed	500-1200	1400-1500	Closed	Closed
Arrivals (Qtl)	Closed	Closed	6000	10000	Closed	Closed

#### Potato Prices & Arrivals in major Mandis as on 30.Sep.2016

Mandis	Farrukhabad	Khandauli	Indore	Bangalore	Tarkeshwar(W.B)	Burdwan (W.B)
Price (Rs./Qtl)	1050-1150	1100	500-1200	1300-1400	1500	1420
Arrivals (Qtl)	-	36000	7500	11000	-	-

(Source: Agriwatch)





# **Market Intelligence System**

# **Daily Potato Report**

03 Oct. 2016

## Potato Prices in major markets - Wholesale vs. Retail as 30.Sep.2016

POTATO-Wholesale and Retail Prices						
Combina	Wholesale Prices (Rs./Qtl)	Retail Prices (Rs./Qtl) 30 Sep 2016				
Centre	30 Sep 2016					
DELHI	1250	3200				
LUCKNOW	1600	2000				
AHMEDABAD	1800	2000				
BHOPAL	1800	2000				
MUMBAI	1150	2300				
JAIPUR	800	1700				
BHUBANESHWAR	1420	1800				
KOLKATA	1600	NR				
HYDERABAD	2400	2600				
BENGALURU	NR	NR				
TRIVANDPURAM	2700	3300				
CHENNAI	1400	2000				

(Source: Consumer Affairs)

#### Disclaimer

The information contained in this document has been compiled by Agriwatch from sources believed to be reliable, such as NHB, Agmarknet, etc. and directly from traders in mandis. However, users of this data are requested to use the information with due caution and crosscheck with other sources. This document is not, and should not be construed as an offer to sell or buy any commodities. This document may not be reproduced, distributed or published without the express consent of SFAC



