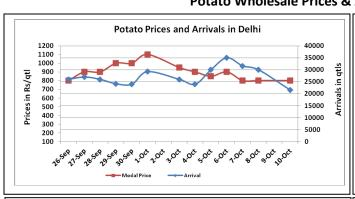
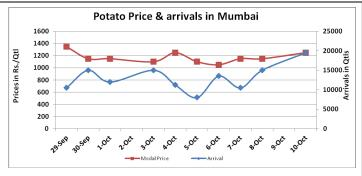
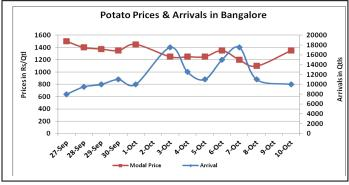
Potato Fundamentals:

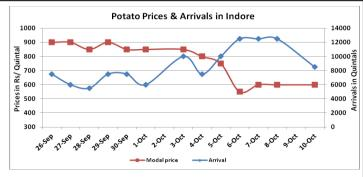
- According to trade sources, potato prices in North India may remain steady or may drop down in coming months if sowing for Rabi season is done timely.
- In Delhi, modal prices are trading near Rs 985/ quintal compared to Rs 700/ quintal in corresponding period of 2015.
- In West Bengal approximately 52% of potato has been released from cold stores compared to 49% in corresponding period of 2015.
- In West Bengal, this year total storage was approximately 54 lakh ton compared to 67 lakh ton in corresponding period of 2015.

Potato Wholesale Prices & Arrivals trend in Consumption Centers









Note: The above graph is made on data collected by Agriwatch through private sources because Agmarknet data are not consistent and lots of gaps in reporting.

Potato Prices & Arrivals in major Mandis as on 10.Oct.2016

Mandis	Farrukhabad	Khandauli	Indore	Bangalore	Tarkeshwar (W.B)	Burdwan (W.B)
Price (Rs./Qtl)	950-1050	1100-1200	300-700	1200-1500	Closed	Closed
Arrivals (Qtl)	-	40500	8500	10000	Closed	Closed

Potato Prices & Arrivals in major Mandis as on 08.Oct.2016

Mandis	Farrukhabad	Khandauli	Indore	Bangalore	Tarkeshwar(W.B)	Burdwan (W.B)
Price (Rs./Qtl)	900-1050	1000-1250	300-600	800-1400	Closed	Closed
Arrivals (Qtl)	-	45000	12500	11000	Closed	Closed

(Source: Agriwatch)





Market Intelligence System

Daily Potato Report

12 Oct. 2016

Potato Prices in major markets - Wholesale vs. Retail as 10.Oct.2016

POTATO-Wholesale and Retail Prices						
Combus	Wholesale Prices (Rs./Qtl)	Retail Prices (Rs./Qtl) 10 Oct 2016				
Centre	10 Oct 2016					
DELHI	1275	3500				
LUCKNOW	1600	2000				
AHMEDABAD	1800	2000				
BHOPAL	1500	1800				
MUMBAI	1300	2500				
JAIPUR	800	1700				
BHUBANESHWAR	1550	2000				
KOLKATA	1600	2000				
HYDERABAD	2400	2600				
BENGALURU	NR	NR				
TRIVANDPURAM	NR	3000				
CHENNAI	1600	2200				

(Source: Consumer Affairs)

Disclaimer

The information contained in this document has been compiled by Agriwatch from sources believed to be reliable, such as NHB, Agmarknet, etc. and directly from traders in mandis. However, users of this data are requested to use the information with due caution and crosscheck with other sources. This document is not, and should not be construed as an offer to sell or buy any commodities. This document may not be reproduced, distributed or published without the express consent of SFAC



