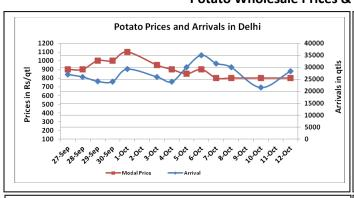
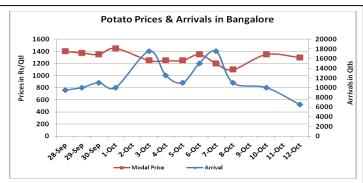
13 Oct. 2016

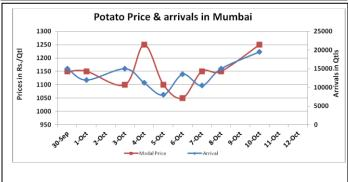
Potato Fundamentals:

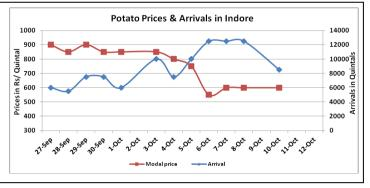
- In Maharashtra, arrivals has increased because local crop from Pune has also started arriving in market.
- In U.P, by September end approximately 56% potato crop has been released compared to 58% in corresponding period of 2015. Total storage this year and last year was approximately 112 lakh ton.
- In West Bengal approximately 59% of potato has been released by September end from cold stores compared to 61% in corresponding period of 2015. This year total storage was approximately 54 lakh ton compared to 67 lakh ton in corresponding period of 2015.
- In Bihar approximately 50% potato has been released so far from a total storage capacity of 12.97 lakh tons. Last year total storage was approximately 13.16 lakh tons and release by September end was 52%.

Potato Wholesale Prices & Arrivals trend in Consumption Centers









Note: The above graph is made on data collected by Agriwatch through private sources because Agmarknet data are not consistent and lots of gaps in reporting.

Potato Prices & Arrivals in major Mandis as on 12.Oct.2016

Mandis	Farrukhabad	Khandauli	Indore	Bangalore	Tarkeshwar (W.B)	Burdwan (W.B)
Price (Rs./Qtl)	950-1050	NR	Closed	1200-1400	Closed	Closed
Arrivals (Qtl)	-	NR	Closed	6500	Closed	Closed

Potato Prices & Arrivals in major Mandis as on 10.Oct.2016

Mandis	Farrukhabad	Khandauli	Indore	Bangalore	Tarkeshwar(W.B)	Burdwan (W.B)
Price (Rs./Qtl)	950-1050	1100-1200	300-700	1200-1500	Closed	Closed
Arrivals (Qtl)	-	40500	8500	10000	Closed	Closed

(Source: Agriwatch)





Potato Prices in major markets - Wholesale vs. Retail as 12.Oct.2016

POTATO-Wholesale and Retail Prices						
Combine	Wholesale Prices (Rs./Qtl)	Retail Prices (Rs./Qtl) 12 Oct 2016				
Centre	12 Oct 2016					
DELHI	1250	3500				
LUCKNOW	NR	NR				
AHMEDABAD	1800	2000				
BHOPAL	1500	1800				
MUMBAI	NR	2400				
JAIPUR	800	1700				
BHUBANESHWAR	1550	2000				
KOLKATA	1600	2000				
HYDERABAD	2400	2600				
BENGALURU	NR	NR				
TRIVANDPURAM	NR	NR				
CHENNAI	1600	2200				

(Source: Consumer Affairs)

Disclaimer

The information contained in this document has been compiled by Agriwatch from sources believed to be reliable, such as NHB, Agmarknet, etc. and directly from traders in mandis. However, users of this data are requested to use the information with due caution and crosscheck with other sources. This document is not, and should not be construed as an offer to sell or buy any commodities. This document may not be reproduced, distributed or published without the express consent of SFAC



