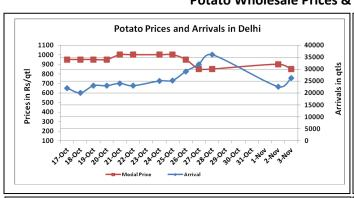
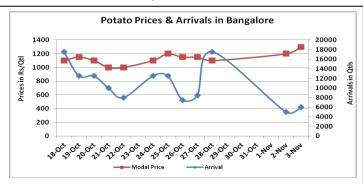
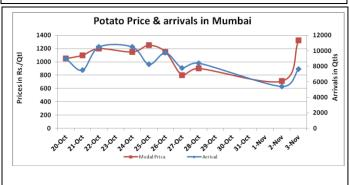
#### **Potato Fundamentals:**

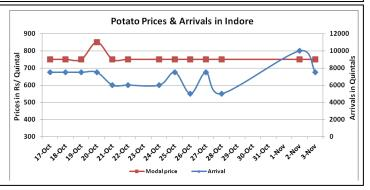
- In Maharashtra, fresh local crop from Pune has also started arriving in market.
- In West Bengal, approximately 70% of potato has been released so far from a total storage of 55 lakh tons this year.
- In Delhi, modal prices are trading near Rs 985/ quintal compared to Rs 700/ quintal in corresponding period of 2015.
- In U.P, by October end approximately 75% potato crop is expected to release from a total storage of approximately 112 lakh ton.

#### **Potato Wholesale Prices & Arrivals trend in Consumption Centers**









Note: The above graph is made on data collected by Agriwatch through private sources because Agmarknet data are not consistent and lots of gaps in reporting.

#### Potato Prices & Arrivals in major Mandis as on 03.Nov.2016

Mandis	Farrukhabad	Khandauli	Indore	Bangalore	Tarkeshwar (W.B)	Burdwan (W.B)
Price (Rs./Qtl)	800-1000	1200	500-1000	1000-1600	1560	1440
Arrivals (Qtl)	-	50000	7500	6000	-	-

#### Potato Prices & Arrivals in major Mandis as on 02.Nov.2016

Mandis	Farrukhabad	Khandauli	Indore	Bangalore	Tarkeshwar(W.B)	Burdwan (W.B)
Price (Rs./Qtl)	800-1000	1000-1300	500-1000	800-1600	1560	1440
Arrivals (Qtl)	-	40500	10000	5000	-	-

(Source: Agriwatch)

Potato Prices in major markets – Wholesale vs. Retail as 03.Nov.2016





# **Market Intelligence System**

## **Daily Potato Report**

04 Nov. 2016

POTATO-Wholesale and Retail Prices						
Contro	Wholesale Prices (Rs./Qtl)	Retail Prices (Rs./Qtl)				
Centre	03 Nov 2016	03 Nov 2016				
DELHI	1250	2900				
LUCKNOW	1600	2000				
AHMEDABAD	NR	NR				
BHOPAL	1600	2000				
MUMBAI	1250	2200				
JAIPUR	800	1700				
BHUBANESHWAR	1400	1800				
KOLKATA	1600	2000				
HYDERABAD	2400	2600				
BENGALURU	160	2000				
TRIVANDPURAM	2700	3200				
CHENNAI	1500	2100				

(Source: Consumer Affairs)

### Disclaimer

The information contained in this document has been compiled by Agriwatch from sources believed to be reliable, such as NHB, Agmarknet, etc. and directly from traders in mandis. However, users of this data are requested to use the information with due caution and crosscheck with other sources. This document is not, and should not be construed as an offer to sell or buy any commodities. This document may not be reproduced, distributed or published without the express consent of SFAC



