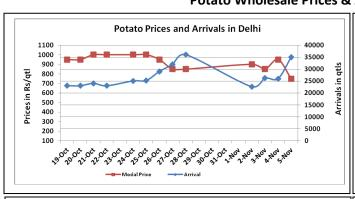
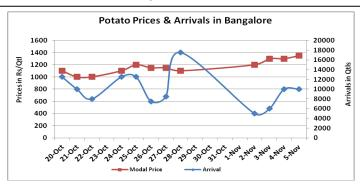
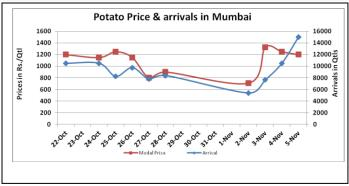
Potato Fundamentals:

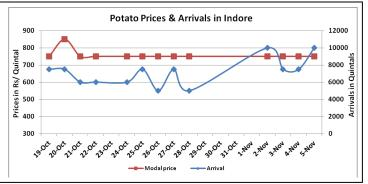
- In U.P, by October end approximately 75% potato crop is expected to release from a total storage of approximately 112 lakh ton.
- In Maharashtra, fresh local crop from Pune has also started arriving in market.
- In West Bengal, approximately 70% of potato has been released so far from a total storage of 55 lakh tons this year.
- In Delhi, modal prices are trading near Rs 985/ quintal compared to Rs 700/ quintal in corresponding period of 2015.

Potato Wholesale Prices & Arrivals trend in Consumption Centers









Note: The above graph is made on data collected by Agriwatch through private sources because Agmarknet data are not consistent and lots of gaps in reporting.

Potato Prices & Arrivals in major Mandis as on 05.Nov.2016

Mandis	Farrukhabad	Khandauli	Indore	Bangalore	Tarkeshwar (W.B)	Burdwan (W.B)
Price (Rs./Qtl)	900-1000	1200	500-1000	1000-1700	Closed	Closed
Arrivals (Qtl)	-	39600	10000	10000	Closed	Closed

Potato Prices & Arrivals in major Mandis as on 04.Nov.2016

Mandis	Farrukhabad	Khandauli	Indore	Bangalore	Tarkeshwar(W.B)	Burdwan (W.B)
Price (Rs./Qtl)	900-1000	1200	500-1000	1000-1600	1560	1440
Arrivals (Qtl)	-	40500	7500	10000	-	-

(Source: Agriwatch)





Market Intelligence System

Daily Potato Report

07 Nov. 2016

Potato Prices in major markets - Wholesale vs. Retail as 04.Nov.2016

POTATO-Wholesale and Retail Prices						
Contro	Wholesale Prices (Rs./Qtl)	Retail Prices (Rs./Qtl)				
Centre	04 Nov 2016	04 Nov 2016				
DELHI	1225	2900				
LUCKNOW	1600	2000				
AHMEDABAD	NR	NR				
BHOPAL	1600	2000				
MUMBAI	1250	2200				
JAIPUR	800	1500				
BHUBANESHWAR	1350	1800				
KOLKATA	1600	2000				
HYDERABAD	2400	2600				
BENGALURU	1600	2000				
TRIVANDPURAM	2700	3200				
CHENNAI	1600	2400				

(Source: Consumer Affairs)

Disclaime

The information contained in this document has been compiled by Agriwatch from sources believed to be reliable, such as NHB, Agmarknet, etc. and directly from traders in mandis. However, users of this data are requested to use the information with due caution and crosscheck with other sources. This document is not, and should not be construed as an offer to sell or buy any commodities. This document may not be reproduced, distributed or published without the express consent of SFAC



