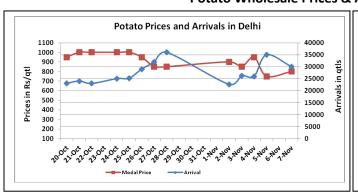
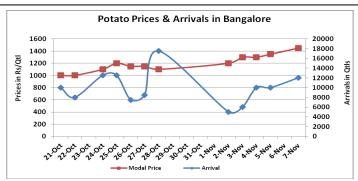
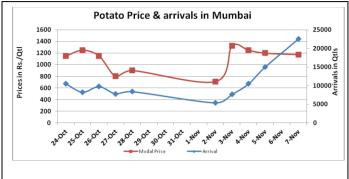
Potato Fundamentals:

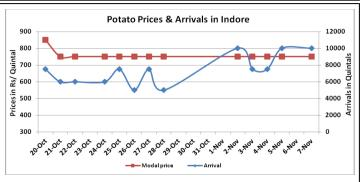
- In U.P, by October end approximately 75% potato crop is expected to release from a total storage of approximately 112 lakh ton.
- In West Bengal, approximately 70% of potato has been released so far from a total storage of 55 lakh tons this year.
- In Delhi, fresh crop from Punjab has started arriving in market in market and expected to pick up pace in coming weeks.
- In Maharashtra, fresh local crop from Pune has also started arriving in market.

Potato Wholesale Prices & Arrivals trend in Consumption Centers









Note: The above graph is made on data collected by Agriwatch through private sources because Agmarknet data are not consistent and lots of gaps in reporting.

Potato Prices & Arrivals in major Mandis as on 07.Nov.2016

| Mandis | Farrukhabad | Khandauli | Indore | Bangalore | Tarkeshwar (W.B) | Burdwan (W.B) |
|-----------------|-------------|-----------|----------|-----------|------------------|---------------|
| Price (Rs./Qtl) | 900-1000 | 1000-1200 | 500-1000 | 1200-1700 | 1560 | 1400 |
| Arrivals (Qtl) | - | 40500 | 10000 | 12000 | - | - |

Potato Prices & Arrivals in major Mandis as on 05.Nov.2016

| 1 Otato 1 Head at All Hallo III Hallo at all | | | | | | |
|--|-------------|-----------|----------|-----------|-----------------|---------------|
| Mandis | Farrukhabad | Khandauli | Indore | Bangalore | Tarkeshwar(W.B) | Burdwan (W.B) |
| Price (Rs./Qtl) | 900-1000 | 1200 | 500-1000 | 1000-1700 | Closed | Closed |
| Arrivals (Qtl) | - | 39600 | 10000 | 10000 | Closed | Closed |

(Source: Agriwatch)





Potato Prices in major markets – Wholesale vs. Retail as 07.Nov.2016

| POTATO-Wholesale and Retail Prices | | | | | | |
|------------------------------------|----------------------------|-------------------------|--|--|--|--|
| Centre | Wholesale Prices (Rs./Qtl) | Retail Prices (Rs./Qtl) | | | | |
| Centre | 07 Nov 2016 | 07 Nov 2016 | | | | |
| DELHI | 1250 | 2900 | | | | |
| LUCKNOW | 1600 | 2000 | | | | |
| AHMEDABAD | 1800 | 1500 | | | | |
| BHOPAL | 1700 | 2000 | | | | |
| MUMBAI | 1250 | 2300 | | | | |
| JAIPUR | 800 | 1500 | | | | |
| BHUBANESHWAR | 1500 | 1700 | | | | |
| KOLKATA | 1600 | 2000 | | | | |
| HYDERABAD | 2400 | 2600 | | | | |
| BENGALURU | 1700 | 2000 | | | | |
| TRIVANDPURAM | 2500 | 3200 | | | | |
| CHENNAI | 1500 | 2400 | | | | |

(Source: Consumer Affairs)

Disclaimer

The information contained in this document has been compiled by Agriwatch from sources believed to be reliable, such as NHB, Agmarknet, etc. and directly from traders in mandis. However, users of this data are requested to use the information with due caution and crosscheck with other sources. This document is not, and should not be construed as an offer to sell or buy any commodities. This document may not be reproduced, distributed or published without the express consent of SFAC



