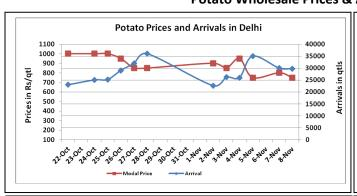
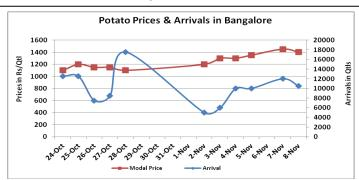
09 Nov. 2016

### **Potato Fundamentals:**

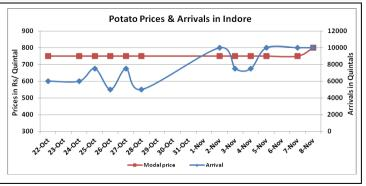
- In U.P, by October end approximately 75% potato crop is expected to release from a total storage of approximately 112 lakh ton.
- In West Bengal, approximately 70% of potato has been released so far from a total storage of 55 lakh tons this year.
- In Delhi, fresh crop from Punjab has started arriving in market in market and expected to pick up pace in coming weeks.
- In Maharashtra, fresh local crop from Pune has also started arriving in market.

### **Potato Wholesale Prices & Arrivals trend in Consumption Centers**









Note: The above graph is made on data collected by Agriwatch through private sources because Agmarknet data are not consistent and lots of gaps in reporting.

### Potato Prices & Arrivals in major Mandis as on 08.Nov.2016

Mandis	Farrukhabad	Khandauli	Indore	Bangalore	Tarkeshwar (W.B)	Burdwan (W.B)
Price (Rs./Qtl)	800-900	1100-1200	500-1100	1200-1600	1560	1360
Arrivals (Qtl)	-	40500	10000	10500	-	-

### Potato Prices & Arrivals in major Mandis as on 07.Nov.2016

Mandis	Farrukhabad	Khandauli	Indore	Bangalore	Tarkeshwar(W.B)	Burdwan (W.B)
Price (Rs./Qtl)	900-1000	1000-1200	500-1000	1200-1700	1560	1400
Arrivals (Qtl)	-	40500	10000	12000	-	-

(Source: Agriwatch)





# **Market Intelligence System**

## **Daily Potato Report**

09 Nov. 2016

## Potato Prices in major markets - Wholesale vs. Retail as 08.Nov.2016

POTATO-Wholesale and Retail Prices						
Centre	Wholesale Prices (Rs./Qtl)	Retail Prices (Rs./Qtl)				
Centre	08 Nov 2016	08 Nov 2016				
DELHI	1150	2900				
LUCKNOW	1600	2000				
AHMEDABAD	1300	1500				
BHOPAL	1600	2000				
MUMBAI	1350	2300				
JAIPUR	800	1400				
BHUBANESHWAR	1370	1700				
KOLKATA	1600	2000				
HYDERABAD	2400	2600				
BENGALURU	1600	2000				
TRIVANDPURAM	2700	3200				
CHENNAI	1800	2400				

(Source: Consumer Affairs)

#### Disclaime

The information contained in this document has been compiled by Agriwatch from sources believed to be reliable, such as NHB, Agmarknet, etc. and directly from traders in mandis. However, users of this data are requested to use the information with due caution and crosscheck with other sources. This document is not, and should not be construed as an offer to sell or buy any commodities. This document may not be reproduced, distributed or published without the express consent of SFAC



