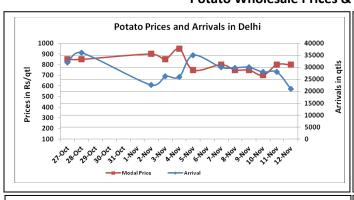
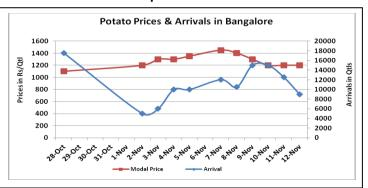
14 Nov. 2016

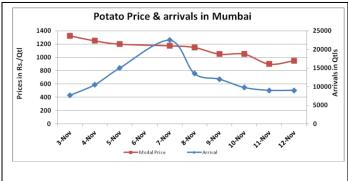
Potato Fundamentals:

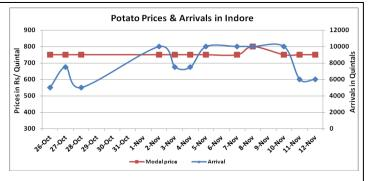
- In U.P, by October end approximately 75% potato crop is expected to release from a total storage of approximately 112 lakh ton.
- In West Bengal, approximately 76% of potato has been released so far compared to 75% in corresponding period of 2015. This year total storage was approximately 55 lakh tons.
- In Delhi fresh crop from Punjab has staretd arriving in maket and expected to pick up phase in couple of weeks. In Delhi, modal prices to trade between Rs 800 to Rs 1000/ quintal in coming weeks.
- According to trade sources so far approximately 60%-70% sowing is completed in Punjab. Though harvesting of fresh crop has started

Potato Wholesale Prices & Arrivals trend in Consumption Centers









Note: The above graph is made on data collected by Agriwatch through private sources because Agmarknet data are not consistent and lots of gaps in reporting.

Potato Prices & Arrivals in major Mandis as on 12.Nov.2016

| Mandis | Farrukhabad | Khandauli | Indore | Bangalore | Tarkeshwar (W.B) | Burdwan (W.B) |
|-----------------|-------------|-----------|----------|-----------|------------------|---------------|
| Price (Rs./Qtl) | 700-800 | 800-1100 | 500-1000 | 1100-1300 | Closed | Closed |
| Arrivals (Qtl) | - | 36000 | 6000 | 9000 | Closed | Closed |

Potato Prices & Arrivals in major Mandis as on 11.Nov.2016

| Mandis | Farrukhabad | Khandauli | Indore | Bangalore | Tarkeshwar(W.B) | Burdwan (W.B) |
|-----------------|-------------|-----------|----------|-----------|-----------------|---------------|
| Price (Rs./Qtl) | 700-800 | 900-1100 | 500-1000 | 1100-1300 | 1400 | 1220 |
| Arrivals (Qtl) | - | 45000 | 6000 | 12500 | - | - |

(Source: Agriwatch)





14 Nov. 2016

Potato Prices in major markets - Wholesale vs. Retail as 11.Nov.2016

| POTATO-Wholesale and Retail Prices | | | | | | |
|------------------------------------|----------------------------|--|--|--|--|--|
| Centre | Wholesale Prices (Rs./Qtl) | Retail Prices (Rs./Qtl) 11 Nov 2016 | | | | |
| Centre | 11 Nov 2016 | | | | | |
| DELHI | 950 | 2900 | | | | |
| LUCKNOW | 1600 | 2000 | | | | |
| AHMEDABAD | 1300 | 1500 | | | | |
| BHOPAL | 1500 | 1800 | | | | |
| MUMBAI | 1400 | 2400 | | | | |
| JAIPUR | 700 | 1400 | | | | |
| BHUBANESHWAR | 1320 | 1600 | | | | |
| KOLKATA | 1600 | 2000 | | | | |
| HYDERABAD | 2400 | 2600 | | | | |
| BENGALURU | NR | NR | | | | |
| TRIVANDPURAM | 2700 | 3200 | | | | |
| CHENNAI | 1400 | 2000 | | | | |

(Source: Consumer Affairs)

Disclaimer

The information contained in this document has been compiled by Agriwatch from sources believed to be reliable, such as NHB, Agmarknet, etc. and directly from traders in mandis. However, users of this data are requested to use the information with due caution and crosscheck with other sources. This document is not, and should not be construed as an offer to sell or buy any commodities. This document may not be reproduced, distributed or published without the express consent of SFAC



