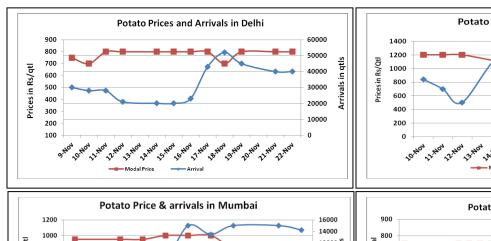
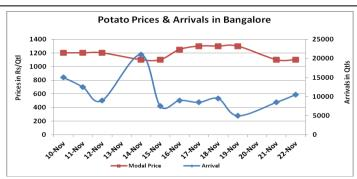
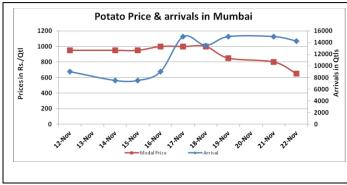
Potato Fundamentals:

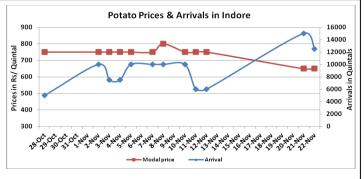
- In Delhi fresh crop from Punjab has started arriving in market and expected to pick up phase in couple of days.
- In Delhi, fresh crop from Punjab is contributing approximately 50% to the total arrival and prices of fresh potato are trading near Rs 1000-Rs 1200/ quintal.
- According to trade sources so far approximately 60%-70% sowing is completed in Punjab. Though harvesting of fresh crop has started.
- In U.P and West Bengal Rabi sowing is in progress and "Kachha Aloo" is expected to arrive in next couple of weeks in market from respective States.

Potato Wholesale Prices & Arrivals trend in Consumption Centers









Note: The above graph is made on data collected by Agriwatch through private sources because Agmarknet data are not consistent and lots of gaps in reporting.

Potato Prices & Arrivals in major Mandis as on 22.Nov.2016

Mandis	Farrukhabad	Khandauli	Indore	Bangalore	Tarkeshwar (W.B)	Burdwan (W.B)
Price (Rs./Qtl)	700	600-800	300-1000	1000-1200	1260	1040
Arrivals (Qtl)	250	48600	12500	10500	-	-

Potato Prices & Arrivals in major Mandis as on 21.Nov.2016

Mandis	Farrukhabad	Khandauli	Indore	Bangalore	Tarkeshwar(W.B)	Burdwan (W.B)
Price (Rs./Qtl)	700-800	600-800	300-1000	1000-1200	1260	1040
Arrivals (Qtl)	600	49500	15000	8500	-	-

(Source: Agriwatch)





Potato Prices in major markets - Wholesale vs. Retail as 22.Nov.2016

POTATO-Wholesale and Retail Prices						
Centre	Wholesale Prices (Rs./Qtl)	Retail Prices (Rs./Qtl)				
Centre	22 Nov 2016	22 Nov 2016				
DELHI	675	2200				
LUCKNOW	1600	2000				
AHMEDABAD	1300	1500				
BHOPAL	1200	1500				
MUMBAI	1350	2400				
JAIPUR	NR	800				
BHUBANESHWAR	1250	1600				
KOLKATA	1600	2000				
HYDERABAD	2400	2600				
BENGALURU	1600	2600				
TRIVANDPURAM	2800	3500				
CHENNAI	1300	2400				

(Source: Consumer Affairs)

Disclaimer

The information contained in this document has been compiled by Agriwatch from sources believed to be reliable, such as NHB, Agmarknet, etc. and directly from traders in mandis. However, users of this data are requested to use the information with due caution and crosscheck with other sources. This document is not, and should not be construed as an offer to sell or buy any commodities. This document may not be reproduced, distributed or published without the express consent of SFAC



