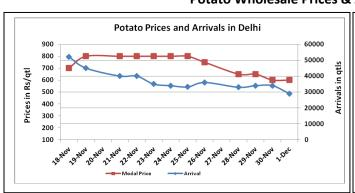
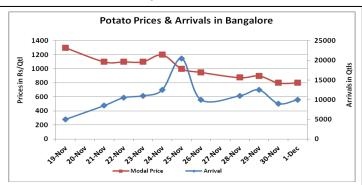
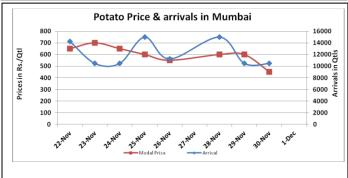
### **Potato Fundamentals:**

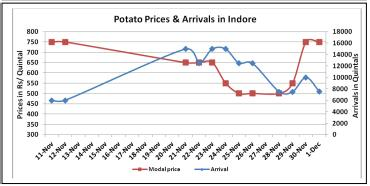
- In U.P, by November end approximately 92% potato crop is expected to release from a total storage of approximately 112 lakh ton.
- In West Bengal, rabi sowing is approximately 85% completed so far and rabi acreage is estimated to be lower than previous year because of money crunch in the market which affected the farmers sowing area.
- In U.P, fresh crop known as "Kachha Aloo" has started arriving in market . So arrivals has increased and farmers are also releasing their stocks.
- In Punjab fresh crop has started arriving in market. Fresh crop from Punjab and U.P is expected to pick up pace in couple of weeks.

### **Potato Wholesale Prices & Arrivals trend in Consumption Centers**









Note: The above graph is made on data collected by Agriwatch through private sources because Agmarknet data are not consistent and lots of gaps in reporting.

### Potato Prices & Arrivals in major Mandis as on 01.Dec.2016

Mandis	Farrukhabad	Khandauli	Indore	Bangalore	Tarkeshwar (W.B)	Burdwan (W.B)
Price (Rs./Qtl)	500-600	300-400	300-500	700-900	1000	880
Arrivals (Qtl)	7500	63000	7550	10000	-	-

### Potato Prices & Arrivals in major Mandis as on 29.Nov.2016

Mandis	Farrukhabad	Khandauli	Indore	Bangalore	Tarkeshwar(W.B)	Burdwan (W.B)
Price (Rs./Qtl)	500-600	300-500	200-500	700-900	1080	880
Arrivals (Qtl)	5250	56700	10000	9000	-	-

(Source: Agriwatch)





# **Market Intelligence System**

# Daily Potato Report

02 December, 2016

## Potato Prices in major markets - Wholesale vs. Retail as 01.Dec.2016

POTATO-Wholesale and Retail Prices						
Centre	Wholesale Prices (Rs./Qtl)	Retail Prices (Rs./Qtl)				
Centre	01 Dec 2016	01 Dec 2016				
DELHI	500	1700				
LUCKNOW	1200	1400				
AHMEDABAD	1300	1500				
BHOPAL	1300	1500				
MUMBAI	850	2000				
JAIPUR	400	900				
BHUBANESHWAR	950	1300				
KOLKATA	1600	2000				
HYDERABAD	2400	2600				
BENGALURU	NR	NR				
TRIVANDPURAM	2800	3500				
CHENNAI	900	2000				

(Source: Consumer Affairs)

#### Disclaime

The information contained in this document has been compiled by Agriwatch from sources believed to be reliable, such as NHB, Agmarknet, etc. and directly from traders in mandis. However, users of this data are requested to use the information with due caution and crosscheck with other sources. This document is not, and should not be construed as an offer to sell or buy any commodities. This document may not be reproduced, distributed or published without the express consent of SFAC



