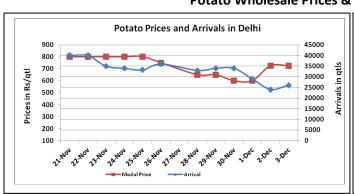
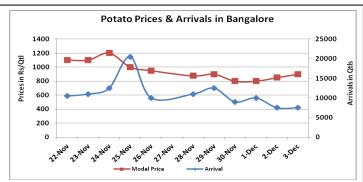
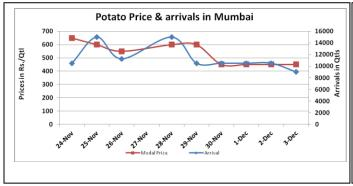
### **Potato Fundamentals:**

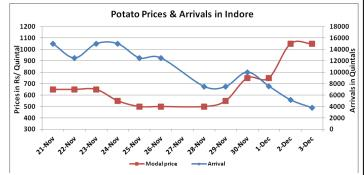
- In U.P, by November end approximately 92% potato crop is expected to release from a total storage of approximately 112 lakh ton.
- In West Bengal, approximately 90% of potato has been released so far from a total storage of 55 lakh tons this year compared to 94% in 2015 from a total storage of 64 lakh tons.
- In West Bengal, rabi sowing is approximately 85% completed so far and rabi acreage is estimated to be lower than previous year because of money crunch in the market which affected the farmers sowing area.
- Across the country rabi sowing is in progress and expected to complete in couple of weeks but potato
  acreage is expected to be lower than last year because later stage sowing was affected due to
  demonetization.

## **Potato Wholesale Prices & Arrivals trend in Consumption Centers**









Note: The above graph is made on data collected by Agriwatch through private sources because Agmarknet data are not consistent and lots of gaps in reporting.

#### Potato Prices & Arrivals in major Mandis as on 03.Dec.2016

Mandis	Farrukhabad	Khandauli	Indore	Bangalore	Tarkeshwar (W.B)	Burdwan (W.B)
Price (Rs./Qtl)	560-640	200-500	500-1600	800-1000	Closed	Closed
Arrivals (Qtl)	120000	63000	3750	7500	Closed	Closed

### Potato Prices & Arrivals in major Mandis as on 02.Dec.2016

Mandis	Farrukhabad	Khandauli	Indore	Bangalore	Tarkeshwar(W.B)	Burdwan (W.B)
Price (Rs./Qtl)	560-640	200-400	500-1600	700-1000	920	680
Arrivals (Qtl)	10000	63000	5150	7500	-	-

(Source: Agriwatch)





# Potato Prices in major markets - Wholesale vs. Retail as 02.Dec.2016

POTATO-Wholesale and Retail Prices						
Contro	Wholesale Prices (Rs./Qtl)	Retail Prices (Rs./Qtl) 02 Dec 2016				
Centre	02 Dec 2016					
DELHI	475	1700				
LUCKNOW	1100	1400				
AHMEDABAD	1300	1500				
BHOPAL	1300	1500				
MUMBAI	800	2000				
JAIPUR	NR	800				
BHUBANESHWAR	820	1200				
KOLKATA	1600	2000				
HYDERABAD	2400	2600				
BENGALURU	160	2600				
TRIVANDPURAM	2800	3500				
CHENNAI	800	2000				

(Source: Consumer Affairs)

#### Disclaime

The information contained in this document has been compiled by Agriwatch from sources believed to be reliable, such as NHB, Agmarknet, etc. and directly from traders in mandis. However, users of this data are requested to use the information with due caution and crosscheck with other sources. This document is not, and should not be construed as an offer to sell or buy any commodities. This document may not be reproduced, distributed or published without the express consent of SFAC



