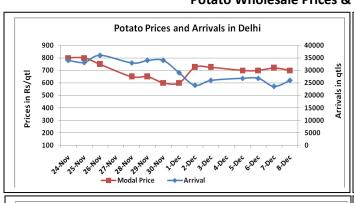
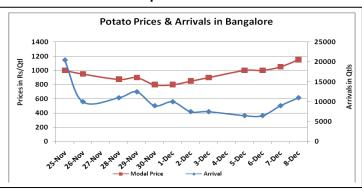
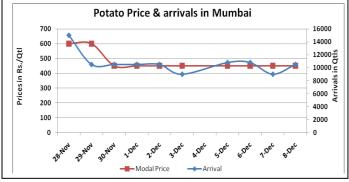
Potato Fundamentals:

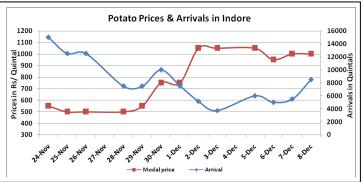
- Potato price reported weak in major domestic market on Thursday due to increasing supply.
- In U.P, by November end approximately 92% potato crop is expected to release from a total storage of approximately 112 lakh ton.
- According to trade sources crop in Punjab is in good condition and acreage is almost similar to previous year.
- In West Bengal, approximately 90% of potato has been released so far from a total storage of 55 lakh tons this year compared to 94% in 2015 from a total storage of 64 lakh tons.
- In West Bengal, rabi sowing is approximately 85% completed so far and rabi acreage is estimated to be lower than previous year

Potato Wholesale Prices & Arrivals trend in Consumption Centers









Note: The above graph is made on data collected by Agriwatch through private sources because Agmarknet data are not consistent and lots of gaps in reporting

Potato Prices & Arrivals in major Mandis as on 08.Dec.2016

Mandis	Farrukhabad	Khandauli	Indore	Bangalore	Tarkeshwar (W.B)	Burdwan (W.B)
Price (Rs./Qtl)	450-500	200-350	400-1600	1000-1300	800	680
Arrivals (Qtl)	40000	63000	8500	11000	-	-

Potato Prices & Arrivals in major Mandis as on 07.Dec.2016

Mandis	Farrukhabad	Khandauli	Indore	Bangalore	Tarkeshwar(W.B)	Burdwan (W.B)
Price (Rs./Qtl)	500-525	200-500	400-1600	1000-1100	800	680
Arrivals (Qtl)	30000	54000	5500	9000	-	-

(Source: Agriwatch)





09 December, 2016

Potato Prices in major markets – Wholesale vs. Retail as 08.Dec.2016

POTATO-Wholesale and Retail Prices						
Centre	Wholesale Prices (Rs./Qtl)	Retail Prices (Rs./Qtl)				
Centre	08 Dec 2016	08 Dec 2016				
DELHI	525	1700				
LUCKNOW	900	1200				
AHMEDABAD	1300	1500				
BHOPAL	1100	1200				
MUMBAI	800	2000				
JAIPUR	450	800				
BHUBANESHWAR	700	1000				
KOLKATA	1100	1600				
HYDERABAD	2400	2600				
BENGALURU	1500	2600				
TRIVANDPURAM	2900	3600				
CHENNAI	1300	2500				

(Source: Consumer Affairs)

Disclaimer

The information contained in this document has been compiled by Agriwatch from sources believed to be reliable, such as NHB, Agmarknet, etc. and directly from traders in mandis. However, users of this data are requested to use the information with due caution and crosscheck with other sources. This document is not, and should not be construed as an offer to sell or buy any commodities. This document may not be reproduced, distributed or published without the express consent of SFAC



