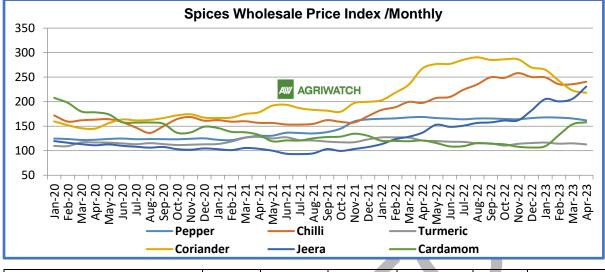


Red Chilli Weekly Research Report





Spices Wholesale Price Index /Monthly

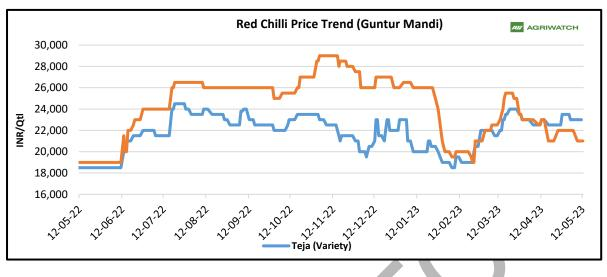


Months	Pepper	Chilli	Turmeric	Coriander	Jeera	Cardamom
Feb-23	167.4	235.5	114.3	242.5	200.5	131.9
Mar-23	165.7	235.7	115	222.8	205.9	153.9
Apr-23	161.8	240.5	112.8	218.1	230.7	158
Change Over Previous Month	-3.9	4.8	-2.2	-4.7	24.8	4.1

Source - MINISTRY OF COMMERCE & INDUSTRY. Base year - 2011-12



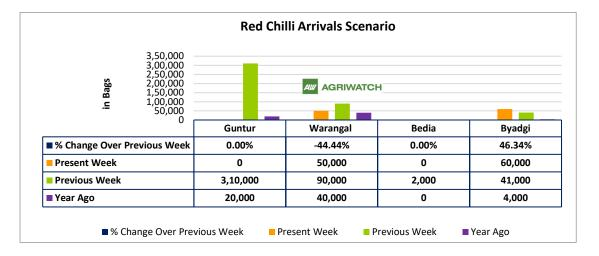
FUNDAMENTAL ANALYSIS



<u>RED CHILLI</u>

- Mixed sentiment was reported in the Red Chilli spot markets during the week under review.
- Red Chilli Khammam spot market is closed since 15th May 2023 for summer and will reopen on 5th June 2023. Red Chilli Guntur spot market also closed on 15th May 2023 and will reopen on 12th June 2023.
- As per the trade sources, the AP cold storage are likely filled with approximately 65-75 lakh bags, whereas the Telangana cold storage is expected to store between 55-60 lakh bags, and Karnataka cold storages may store around 70-80 lakh bags due to higher production.
- Prices are anticipated to rise by INR 2,000-3,000 per quintal after the reopening of the markets due to export demand from China and other countries, Oleoresin companies, and Masala companies. However, in the long term, between August and September, prices are likely to decrease due to higher stock availability.
- Last picking Red Chilli quality are arriving in the Warangal and Karnataka market but have lower demand due to inferior quality. Also, most of the Masala companies and stockists have fulfilled their requirement and now waiting for the start of premium quality cold storage arrivals which will start from 15 June, 2023.
- The demand for Red Chilli exports is anticipated to decrease in May as buyers are currently waiting for cold-storage arrivals. However, there is expected to be a surge in demand in June and July, particularly for premium quality Red Chillies.
- AgriWatch expects, sowing for the upcoming season (2023-24) in Karnataka producing districts will commence by the end of June or in the first week of July. Due to the higher price range, there is a possibility that the area under Chilli cultivation may increase in the state.





- As summer vacation holidays have started, no arrivals were reported in the Guntur market. As we mentioned last week, the last picking is currently underway, resulting in weak supply pressure in the Warangal market due to weak demand. However, the Byadgi market is experiencing strong supply pressure due to arrivals from cold storage as well as inferior quality supply, with weak demand.
- Agriwatch predicts, there will be a decrease in arrivals in the cash markets in the coming week as most of the stocks are currently stored in cold storage and farmers and stockists are expecting prices to rise further starting in June.

	Red Chilli Spot Prices Weekly Change, Loose Prices (Rs/Qtl)								
State	Centre	Grade	% Change Over Previous Week	Today 19-May-23	Week Ago 12-May-23	Month Ago 19-Apr-23	Year Ago 19-May-22		
		NCDEX Quality		Closed	18000	19000	Closed		
Andhra Bradesh Be		LCA 334		Closed	21000	21000	Closed		
	Guntur Benchmark market	Teja		Closed	23000	22500	Closed		
		No. 273		Closed	21000	20000	Closed		
		No. 5		Closed	22000	22000	Closed		
		Fatki		Closed	15000	14000	Closed		
		Byadgi		Closed	27000	27000	Closed		
		US 341		Closed	22000	21500	Closed		
		Denvor Delux		Closed	22000	20000	Closed		
		Indam 5		Closed	22000	21500	Closed		
Telangana	Warangal	Теја	0.94	21500	21300	21800	17000		
		Wonder Hot	9.38	35000	32000	32000	26000		
		341	-2.33	21000	21500	19700	24000		
		Denvor Delux	-2.33	21000	21500	21000	23800		
		Paprika		NA	NA	65000	55000		
		Fatki	7.69	14000	13000	16500	10000		
	Khammam	Teja (Cold storage)		Closed	NA	NA	Closed		
		Teja (Non-Cold storage)		Closed	23000	23000	Closed		
Madhya Pradesh	Bedia	No. 12	-3.57	27000	28000	Closed	Closed		
		Fatki	-2.94	16500	17000	Closed	13000		
		Jhankar		Closed	18000	Closed	19000		
Delhi	New Delhi	Teja(Khamam)	1.96	26000	25500	25500	21800		
		LCA 334	Unch	24500	24500	25000	18500		
		Fatki	Unch	13000	13000	14500	7500		
Karnataka	Byadgi	2043 Best	6.06	35000	33000	33000	21000		
		5531 Best	Unch	14000	14000	15000	16500		
		Dabbi Dlx Local	-6.00	47000	50000	51000	36500		



Red Chilli-Weekly-Research-Report

22nd May, 2023

KDL Best(Local)	-4.55	42000	44000	42000	29500
KDL Fatki	-10.00	9000	10000	11000	3500

Disclaimer

The information and opinions contained in the document have been compiled from sources believed to be reliable. The company does not warrant its accuracy, completeness and correctness. The use of data and information contained in this report is at your own risk. This document is not, and should not be construed as an offer to sell or solicitation to buy any commodities. This document may not be reproduced, distributed or published, in whole or part, by any recipient hereof for any purpose without prior permission from the Company. IASL and its affiliates and/or their officers, directors and employees may have positions in any commodities mentioned in this document (or in any related investment) and may from time to time add to or dispose of any such commodities (or investment). Please see the detailed disclaimer at http://www.agriwatch.com/disclaimer.php © 2023 Indian Agribusiness Systems Ltd.