

## **Domestic Market Highlights:**

- Government Procurement of Rice Likely to Fall Behind Fixed Target: The central government has set a target of procuring 416 lakh tons of rice in the 2019-20 kharif marketing season, while the actual purchase is likely to be much lower, paddy production is likely to decrease in states like Punjab, Andhra Pradesh, Karnataka and Maharashtra this time compared to last year. The new Kharif marketing season for government procurement of rice is going to start from 1 October 2019. According to official sources, due to the severe floods in Punjab and Maharashtra in recent times, the standing paddy crop in the fields is expected to be damaged. In some parts, the entire crop is being reported to be ruined. A similar situation has arisen in some areas of Karnataka. Paddy production in Andhra Pradesh is likely to decrease this time due to dry weather during planting season. Till last week, the paddy area in the state reached only 11 lakh hectares, which was 11.3 percent less than the previous year. Despite this, the target of purchasing 40 lakh tonnes of rice has been set there, whereas in 2018-19, this purchase could reach only 29.60 lakh tons in Andhra Pradesh.
- **High prices cut non-Basmati rice exports 37%:** Rising domestic rice prices have affected exports this year with shipment of the non-Basmati variety falling about 37 per cent or 10 lakh tonnes, over the previous year. According to APEDA data, 17,06,891 tonnes of non-Basmati rice were exported in April-July of FY20 against 26,94,827 tonnes in the same period of FY19. The non-Basmati rice exports have declined around 9.88 lakh tonnes or 36.66 per cent.
- **Top-exporter India's 5% broken parboiled variety rose to \$370-\$376 per ton from \$369-\$374 a week** ago, amid good demand from African nations and a resurgent rupee. Local paddy supplies are limited and prices are firm, forcing exporters to increase rates, the rupee rose to an over three-week high on Thursday. The country's rice exports in April-July, however, had plunged 26.5% from a year ago to 3.14 million tons.
- As per the Ministry of Agriculture, current Kharif Rice acreage as on 13th September 2019 declined by 2 per cent at 374.09 lakh hectares as compared to 381.75 lakh hectares last year same period. Higher acreage under Rice is reported from Madhya Pradesh (24.60 lakh hectares), Telangana (11.67 lakh hectares), Odisha (37.17 lakh hectares), Chhattisgarh (38.14 lakh hectares), Uttar Pradesh (60.05 lakh hectares), Haryana (13.05 lakh hectares), Lower acreage is reported from Bihar (27.72 lakh hectares), Jharkhand (13.57 lakh hectares), West Bengal (39.83 lakh hectares), Karnataka (7.00 lakh hectares), Tamil Nadu (3.02 lakh hectares), Andhra Pradesh (12.38 lakh hectares), Manipur (0.58 lakh hectares), Punjab (29.20 lakh hectares).
- In Andhra Pradesh, by September 11, the rainfall was 19% below average. Till September 11, Kharif crops were sown on 30 lakh hectare in Andhra Pradesh which was 32.53 lakh hectare last year. Paddy sowing reached 12.38 lakh hectare as on September 11 in Andhra Pradesh which was 13.5 lakh hectare last year.
- The Madhya Pradesh government has set a target of purchasing 50 lakh tons of paddy in the current marketing year and farmers will also be given an additional amount of Rs 20 per quintal for cleanliness of paddy.
- Basmati paddy prices strong despite uncertainty in global rice trade: Domestic market price of basmati paddy remains strong at present due to factors like the last outstanding stock being very low and the basmati rice exports being excellent during the last financial year, otherwise the price should fall due to the current environment of uncertainty in global trade.

- One of the major rice producing states, Andhra Pradesh exported around 2.934 Million tons of rice in MY-2018-19 which is down by 1.2% from last year rice export of 2.971 million tons. Kakinada port is the major export source in Andhra Pradesh which contribute around 60-70% of total export followed by Visakhapatnam Sea and Krishnapatnam Sea.
- Uttar Pradesh has set a target of procuring 50 lakh tonnes of paddy at MSP. Last season, 48.25 lakh tonnes of paddy was purchased from Uttar Pradesh, this purchase will start from October 1 and continue till February 28.India's rice exports in April-July plunged 26.5% from a year ago to 3.14 million tonnes, as demand for non-basmati rice was subdued from African buyers.
- Due to the record production and high MSP compared to open market prices, government rice procurement during the ongoing season has continued to grow. Government estimates MY 2018-19 rice procurement through August 23rd, 2019 at 44.19 MMT compared to 36.4MMT during the same period last year. With some additional procurement in eastern and southern states to continue through September, total MY 2018-19 rice procurement is already crosses the record of 44 MMT, a whopping 15 percent increase over last year's record procurement.
- According to the August report released by IGC, the production of rice in the world is estimated to be 501 million tons, the world will be trading 460 million tons of rice this year, after consuming 496 million tons, the outstanding stock of 1780 lakh tons of rice will be left for next year carry over stock.

## International Market Highlight:

GRIWATCH

- Sri Lanka has raised a paddy (rough rice) output from both cultivation seasons in 2019 to 4.613 million metric tons up 5.5 percent from an earlier estimate, and up 17 percent from last year. In the ongoing Yala season, 1,540 paddy is forecast to be produced after crop damage, up from a earlier forecast of 1.47 million metric tonnes. This year's Yala forecast is around the same as 1.53 million metric tonnes produced in 2018. After wastage and seed paddy needs, 1.38 million tonnes of paddy will be available for milling from the Yala crop. About 940,000 metric tonnes milled rice will be available for consumption. The final main Maha rice output is now estimated to 3.073 million metric tonnes up 28 percent from last year and 5.9 percent higher from a preliminary estimate. For the full year 4.613 million metric tonnes of paddy and 2.88 million metric tonnes of milled rice would be available.
- Myanmar earned more than US\$120 million from exporting over 450,000 tons of broken rice in 11 months this fiscal year but the amount fell by over US\$14 million when compared to the same period of last year as over 17,000 tons were reduced this year, From October 1 to August 30 in the current 2018-2019 fiscal year, 459,927.860 tons of broken rice worth US\$122.392 million. In the same period of last fiscal year, US\$136.510 million was earned from export of 477,017.635 tons of broken rice. Therefore, this year saw a fall of 17,089 tons worth over US\$14.188 million. Myanmar exports broken rice mainly to Belgium, Indonesia, China, the Netherlands and Britain, according to Myanmar Rice Federation.
- An official report showed that 132,947 tons of milled rice have been exported from Cambodia to China in the starting 8 months of 2019, having a 54 percent rise from the same time frame of the previous year. Rice Export from Cambodia showed that China remains the top buyer of Cambodian rice during the period. The exports to China made up 39 percent of the total rice exports in Cambodia. 120,061 tons of rice was shipped from Cambodia to the European market,



having a 47 percent decrease. The European Union (EU)'s market share for Cambodian rice had gone down from 52 percent to 35 percent. According to the report, Cambodia exported a total of 342,045 tons of rice to 51 countries and regions during the first eight months of this year, up only 0.1 percent over the same period last year.

GRIWATCH

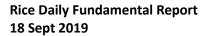
- Farmers in South-East Asia- farmers are worried about the regular fall in the price of plant rice in the Philippines and are being forced to cut the paddy production area. The area under paddy declined by 1.87 percent while the average yield rate of the crop also decreased by 4 percent. An official statement of Manila said that in 16 of the 16 producing regions of the Philippines, production of plant paddy declined in 13 areas. Production of paddy in Mimaropa Division, Bicol and Western Visayas decreased by about 51 thousand tonnes. Mimaropa Division consists of four provinces Mindoro, Marinduk, Romblon and Palawan. Paddy-rice production has increased in only three divisions of Jambonga Peninsula and Northern Mindanao.
- Thailand Rice export prices further increased around 3 percent from the previous week due to strong export demand for white rice, particularly to Malaysia. Large exporters are reportedly securing new-crop white rice supplies to fulfill contracted shipments with the Malaysian government. These contracted shipments which will take place in the latter half of August have put upward pressure on the domestic price of white rice. The government is proposing for cabinet approval this week to replace the Paddy Rice Pledging program with the Paddy Rice Price Guarantee program for MY-2019-20 main crop rice. The government previously implemented this program during MY-2009-2010 MY-2010-11. This year the proposed guarantee prices of white paddy rice are approximately 30 percent above current market prices. Meanwhile, the proposed guarantee prices of other rice varieties are mostly lower than current market prices. The eligible tonnage will vary by rice varieties based on the average yield of paddy rice production from a maximum acreage of 40 rai (6.4 hectares) per household. Farmers will directly receive this compensation when market prices are lower than the guarantee prices.
- Philippine's rice stocks inventory for July increased by more than 31 percent from year-ago levels as more imports came in following the passage of the rice tariffication law. The country's rice buffer during the period reached 2.62 million metric tons (MT), exceeding the previous year's level of 1.99 million MT and enough to meet the country's daily requirement for 81 days. Of the total inventory, 41.9 percent came from commercial warehouses while 38.4 percent were in the households. NFA depositories contributed 19.7 percent of the total stocks, a majority of which were imports commissioned by the agency last year. A total of 967,000 MT of rice had passed through the Bureau of Customs since the passage of the rice tariffication law, generating about P5.89 billion in taxes. That number is expected to swell as the country enters the lean months when local rice harvest is almost nil.

	Rice Daily Prices:		
Centre	Variety	Prices (Rs/Qtl)	

		17-Sep- 19	16-Sep- 19	
	1121 Paddy	4000	4000	Unch
	1509 Paddy	2562	2477	85
	DB Paddy	2900	2900	Unch
	Traditional Basmati Paddy	4500	4500	Unch
	Basmati Rice (Raw Wand)	9500	9500	Unch
	Sarbati Sella Wand	3600	3500	100
	SBT Raw Wand	4200	4200	Unch
	Parmal Sella wand	3400	3450	-50
Delhi (Naya Bazar)	Parmal Steam Wand	3600	3600	Unch
	Parmal Raw	2550	2550	Unch
	DB Raw Wand	5600	5600	Unch
	1121 Raw Wand	7400	7500	-100
	1121 Sella Wand	6300	6300	Unch
	1121 Steam Wand	7400	7500	-100
	1509 Steam Wand	5400	5600	-200
	1509 Sella Wand	4700	4800	-100
	Sugandha Steam	5400	5500	-100
	Sarbati Sella Rice	3500	3400	100
	Sarbati Raw Rice	4100	4100	Unch
	Sarbati Steam(New Crop)	3600	3500	100
	Basmati Rice Raw	9400	9400	Unch
	Basmati Paddy	4400	4400	Unch
	Parmal Govt Quality/47	2900	2900	Unch
Punjab (Amritsar)	Parmal Steam Wand/47	3500	3500	Unch
	1121 Steam Wand	7300	7400	-100
	1121 Sella Wand	6200	6200	Unch
	1121 Paddy	3900	3900	Unch
	1509 Paddy	2526	2526	Unch
	1509 Sella	4600	4700	-100
	1509 Steam	5300	5500	-200
	Basmati Rice Raw	9500	9500	Unch
	Sarbati Steam(New Crop)	3700	3600	100
	Sarbati Sella	3600	3500	100
	Parmal Raw Rice/14/13/47	3400	3400	Unch
Haryana (Karnal)	IR8	3050	3050	Unch
	1121 Sella Wand	6300	6300	Unch
	1121 Paddy	4000	4000	Unch
	Parmal Sella/47	2500	2500	Unch
	DB Sella Wand	5200	5200	Unch



	DB Steam	5600	5700	-100
	1121 Steam	7400	7500	-100
	Basmati Paddy 31no.	4000	4000	Unch
	PR-Steam	3600	3600	Unch
	1509 Paddy	2535	2475	60
	1509 sella	4700	4800	-100
	Swarna Parboiled 5% Silky Sortex	2350	2350	Unch
	Swarna Parboiled 100% Silky Sortex	2600	2600	Unch
West Bengal (Kolkata)	IR-36 Parboiled 5% Silky Sortex	2500	2500	Unch
	IR-64 Parboiled 25% Silky Sortex	2350	2350	Unch
	Miniket 5% Broken	3800	3900	-100
Kurnool (Andhra Pradesh)	Sona Fine (Rice)	4050	4050	Unch
Machilipatnam (Andhra Pradesh)	B.P.T Raw (Rice)	3450	3450	Uncł
	HMT	#N/A	#N/A	-
	Shri Ram	5200	5600	-400
Bhatapara(Chhattisgarh)	Vishnu Bhog	6500	7000	-500
	Dugraj	3700	3400	300
	Swarna	2500	2450	50
	Swarna 5% Broken	2350	2350	Unch
Rajim(Chhattisgarh)	BPT Boiled	3150	3150	Unch
	BPT Steam	3500	3500	Unch
	HMT Raw	4000	4000	Uncł
	Shri Ram Best	4500	4500	Unch
Nagpur(Maharashtra)	Best Chinnur	6200	6200	Unch
	BPT	3000	3000	Unch
	Rupali	3200	3200	Uncł
	IR-36 SELLA	2400	2400	Uncł
Gondia(Maharashtra)	HMT RAW	4000	4000	Unch
· · · · ·	BPT Parboiled	2800	2800	Uncł
	Sona Steam	4200	4200	Unch
	Sona Raw	5000	4800	200
Raichur(Karnatka)	Ganga Kaveri	3900	3900	Unch
	HMT	4700	4900	-200
	BPT Steam	3850	3850	Unch
	BPT raw	3700	3700	Unch
	Steam kolam Sortex	5100	5100	Unch
Nizamabad(Telangna)	Shri Ram kolam	6300	6300	Uncl
	IR-64	2300	2300	Uncl
		2000	2000	51101





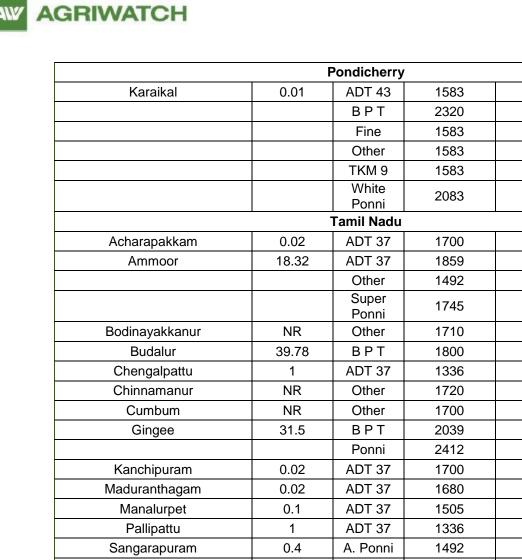
	64-Bold Sortex/IR-64	2500	2500	Unch
Hyderabad(Telangana)	Sona Maruti Steam	3900	3900	Unch
	IR-SILKI SORTEX	2300	2300	Unch
	Organic Basmati (New Crop)	10000	10000	Unch
	Dehraduni Basmati(New Crop)	9200	9200	Unch
	1121 Steam(New Crop)	7500	7500	Unch
Uddhamsingh Nagar(Uttrakhand)	1509 Steam(New Crop)	6500	6500	Unch
(Curamana)	Sugandh Sella	5600	5600	Unch
	Parmal Sela(New Crop)	2700	2700	Unch
	Sharbati Steam(New Crop)	4300	4300	Unch
	IR 8-Jaya Sortex	2500	2500	Unch
Ahmedabad(Gujarat)	Parmal Sortex	2550	2550	Unch
	Kolam Sortex	3200	3200	Unch

## PADDY

Market Center	Arrivals(in tonnes)	Variety	Minimum Prices(in Rs/quintals)	Maximum Prices(in Rs/quintals)	Modal Prices(in Rs/quintals)
		Cereals	·		
	Paddy	(Dhan)(Con	nmon)		
	An	dhra Prade	sh		
Atmakur	0.01	Sona Mahsuri	1750	1750	1750
Chintalapudi	1	1001	1650	1750	1700
Nandikotkur	NR	Sona	1750	1750	1750
Nandyal	1	Sona Mahsuri	1800	1900	1850
Penugonda	1	1001	1780	1800	1790
Tanuku	1	MTU- 1010	1800	1830	1815
		Assam			
Dhing	95	Paddy fine	1600	1850	1750
		Paddy Medium	1300	1500	1400
	(	Chattisgarh			
Amoda	16	1001	1350	1450	1400
Bardewri	2.5	Fine	1350	1450	1400
Champa	10	Paddy	1450	1450	1450
Dudhawa	9	Fine	1350	1450	1400
Gidam	20	Paddy Medium	1300	1400	1350
Kanker	10	1001	1350	1450	1400
Kasdol	3	Paddy	1200	1400	1300



Naila	13.4	Paddy	1550	1550	1550
Sarona	31	Fine	1350	1450	1400
Shivrinarayanpur	20	Paddy	1500	1500	1500
Takhatpur	12.9	Swarna Masuri (OLD)	1500	1500	1500
		Gujarat			L
Dahod	363.6	Paddy Coarse	1525	1550	1530
		Paddy fine	1800	1900	1865
Davgadbaria(Piplod)	0.4	Common	1360	1380	1370
Dehgam	1	Other	1625	1750	1687
Dehgam(Rekhiyal)	0.5	Other	1600	1725	1662
Devgadhbaria	0.7	Common	1360	1380	1370
Himatnagar	2.8	Paddy	1550	1700	1625
Khambhat(Grain Market)	1	Paddy	1880	1940	1910
		Karnataka			
Chikkamagalore	37	Paddy fine	1750	2800	2034
Gonikappal	5	Paddy Medium	1850	1850	1850
Haliyala	116	Paddy Medium	1700	1810	1750
Hanagal	267	Paddy	1250	1950	1950
Hirekerur	11	Paddy	1600	1750	1700
Lingasugur	180	Paddy	2310	3030	2460
Nanjangud	143	Paddy Jyoti	1750	1800	1800
	Ма	adhya Prades	sh		
Chaurai	31.1	Other	1200	1300	1250
Praswada	20.8	Common	1750	1850	1800
		Maharashtra			
Arjuni	33	Other	2350	2400	2400
Armori	4	Other	2320	2420	2400
Pen	1	Other	1750	1770	1750
		Manipur		- -	
Bishenpur	0.7	Other	3000	3000	3000
		Odisha			
Anandapur	5	Common	1750	1760	1750
Bonai	3.5	Other	1750	1790	1750
Godabhaga	0.1	Other	1750	1770	1750
Jeypore	228.1	Common	1750	1750	1750
Kendrapara	22	Paddy	1750	1770	1750
Nabarangpur(Umerkote)	34.45	Paddy Coarse	1750	1750	1750
Pattamundai	28	Paddy	1750	1770	1750



Dadaiai	00110		1000	2000	
Chengalpattu	1	ADT 37	1336	1519	1428
Chinnamanur	NR	Other	1720	1920	1820
Cumbum	NR	Other	1700	1920	1810
Gingee	31.5	BPT	2039	2043	2041
		Ponni	2412	3467	2940
Kanchipuram	0.02	ADT 37	1700	1840	1800
Maduranthagam	0.02	ADT 37	1680	1820	1800
Manalurpet	0.1	ADT 37	1505	1505	1505
Pallipattu	1	ADT 37	1336	1519	1428
Sangarapuram	0.4	A. Ponni	1492	1507	1507
Theni	NR	Other	1700	1920	1810
Thiryagadurgam	5.3	Other	1785	1836	1823
		White Ponni	2137	2332	2319
Usilampatty	NR	ADT 43	1800	2000	1900
		Co. 43	1860	1960	1910
		Ponni	1750	1850	1800
Uthiramerur	0.34	ADT 37	1333	1480	1407
Vellore	7.47	ADT 37	1588	1737	1700
		Other	1604	1812	1750
Vikkiravandi	0.3	ADT 37	1579	2031	1605
		Telangana			
Armoor	13.6	MTU- 1010	1770	1770	1770
Bodhan	7	MTU- 1010	3399	3399	3399
Chandur(Mungodu)	1	I.R. 64	1750	1750	1750
Choppadandi	2.8	BPT	1500	1500	1500
		I.R64	1625	1664	1664

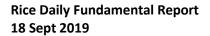


Devarakadra	1.3	Hansa	1551	1900	1725
Devarakonda	1	MTU- 1010	1770	1770	1770
Devarkonda(Dindi)	1	MTU- 1010	1770	1770	1770
Devarkonda(Mallepalli)	1	MTU- 1010	1770	1770	1770
Huzurnagar	0.1	BPT	1835	1835	1835
Huzzurabad	1	1001	1750	1750	1750
		MTU- 1010	1770	1770	1770
Karimnagar	4.9	I.R. 64	1514	1538	1538
Kesamudram	108.8	HMT	1855	2389	2255
Khanapur	0.2	MTU- 1010	1770	1770	1770
Kodad	0.1	ВРТ	1835	1835	1835
Koratla	10	MTU- 1010	1750	1850	1800
Nakrekal	0.1	MTU- 1010	1835	1835	1835
Nalgonda	0.1	1001	1750	1750	1750
Narayanpet	2.5	Hansa	1922	1924	1924
Ramannapet	1	1001	1770	1770	1770
Tirumalagiri	74.5	I.R. 64	1389	1631	1479
		Samba Masuri	1809	2149	1859
Vemulawada	1	I.R. 64	1750	1770	1750
Venkateswarnagar	0.1	1001	1770	1770	1770
Venkateswarnagar(Chintapalli)	0.1	1001	1770	1770	1770
Voligonda	1	1001	1770	1770	1770
Wanaparthy town	4.4	Hansa	1472	1706	1623
· · · · · ·	l	Uttar Pradesh			
Anandnagar	11	Paddy Coarse	1700	1780	1750
Balrampur	8	Paddy	1650	1750	1710
Bangarmau	5	Common	1635	1685	1660
Chorichora	16	Paddy Coarse	1700	1900	1750
Doharighat	1.5	1001	1600	1755	1750
Faizabad	11	Common	1690	1730	1710
Gadaura	2.5	Paddy Coarse	1570	1620	1600
Gonda	10.5	Common	1660	1680	1670
Hardoi	200	Paddy Coarse	1730	1780	1750
Jayas	41	Common	1750	1825	1800
Khalilabad	20	Paddy Coarse	1700	1825	1765



Madhoganj	54	Paddy Coarse	1725	1800	1755
Misrikh	3.4	1001	1510	1530	1520
Naanpara	8.6	Paddy	1650	1740	1700
Naugarh	10.5	Paddy Coarse	1730	1800	1760
Nautnava	0.1	Paddy Coarse	1700	1790	1760
Partaval	26.5	Paddy Coarse	1650	1750	1710
Pilibhit	60	Paddy Coarse	1700	1800	1755
Richha	0.7	Common	1750	1750	1750
Risia	76.1	Paddy	1750	1790	1770
Rura	25.5	Common	1750	1800	1770
Safdarganj	4	Common	1660	1790	1720
Sahiyapur	16	Paddy Coarse	1720	1780	1755
Sitapur	15	Paddy Coarse	1500	1520	1510
Utraula	13	Other	1680	1750	1720
Wansi	52	Paddy Coarse	1740	1750	1745
	-	Uttrakhand		•	
Rudrapur	126	Other	1950	2320	2250
	-	West Bengal		•	
Burdwan	136	Common	1750	1770	1750
Guskara(Burdwan)	118	Fine	1750	1770	1750
Indus(Bankura Sadar)	25	Common	1750	1770	1750
Jiaganj	3.5	Other	1760	1825	1790
Kalipur	60	Common	1750	1770	1750
		Paddy fine	1860	1900	1880
Kalna	34	Ratna	1770	1770	1770
		Swarna Masuri (New)	1750	1750	1750
Kandi	62	Common	1750	1850	1800
Katwa	129	Other	1750	1770	1750
Khatra	9	Swarna Masuri (New)	1750	1770	1750
Nadia	30	Fine	1560	1590	1580

RICE



AW	AGRIWATCH
and the lot of the	

Market Center	Arrivals(in tonnes)	Variety	Minimum Prices(in Rs/quintals)	Maximum Prices(in Rs/quintals)	Modal Prices(in Rs/quintals)
		Cereals			1
		Rice			
		Andhra Prade	sh		
Nandyal	1	Sona Fine	3850	4050	3900
		Assam	I	L	I
Cachar	40	Common	2200	2500	2400
		Fine	2500	3000	2800
Dhekiajuli	18	Common	2200	2500	2400
		Fine	2700	2900	2800
Dhing	140	Common	2230	2850	2600
		Fine	3200	3800	3350
		Super Fine	4050	6700	6500
Dibrugarh	7.7	Common	2450	3400	3000
Gauripur	50	Fine	3500	5000	4500
		Medium	1800	3100	2500
Howly	30	Common	2200	2600	2400
		Fine	2800	3600	3200
		Super Fine	5000	5200	5000
Jorhat	27.5	Common	2550	7000	3400
Karimganj	60	Fine	2800	4000	3500
		Medium	2400	2500	2450
Nalbari	21.5	Common	2200	2800	2500
		Fine	2800	3800	3350
		Super Fine	3800	6500	5100
Srirampur	80	Common	2400	3200	2800
	·	Gujarat			
Dahod	18	Coarse	3800	4200	4100
Jambusar	0.1	Other	3000	3400	3200
Jambusar(Kaavi)	1	Other	1700	1900	1800
		Karnataka			
Bangalore	5019	Medium	4400	4600	4500
Bhadravathi	11	Medium	2050	2050	2050
Chikkamagalore	6	Other	3000	3000	3000
Honnali	55	Broken Rice	1953	1953	1953
Sindhanur	8	Pusa Basmati Raw (Old)	3200	3200	3200
		Kerala			
Alappuzha	10	Basmati Paddy	7300	7400	7350
		IR-8	3050	3150	3100

AW AGRIWATCH

		Jaya	3250	3350	3300
		Other	4200	4325	4250
		Ponni	3100	3200	3150
Aroor	1	Basumathi	9900	11000	10000
		IR-8	2800	3000	2900
		Jaya	3400	3600	3500
		Other	3500	3700	3600
Thodupuzha	70	IR-8	2600	2800	2800
		Mataa Parboiled	3400	3600	3600
		Maharashtra			
Alibagh	1	Other	2000	2500	2200
Bhivandi	47	1009 Kar	1950	3400	2300
Murud	1	Other	2000	2500	2200
Pen	1	Other	3550	6550	4090
Ulhasnagar	19	Other	4000	5000	4500
	·	Manipur			
Bishenpur	0.9	Other	4400	4400	4400
		Odisha			
Bampada	10	Sona Boiled	3000	3200	3100
Bolangir	6	Other	3400	3500	3400
Bonai	4	Other	3500	3500	3500
Jeypore	18	Broken Rice	3600	3600	3600
Jeypore(Kotpad)	11.2	Broken Rice	3600	3600	3600
Tusura	6	Other	3400	3500	3400
		Uttar Pradesh	1		
Achnera	0.7	III	2550	2570	2560
Agra	110	III	2580	2620	2600
Ajuha	8	Common	2525	2700	2550
Aligarh	70		2500	2600	2550
Allahabad	35	Coarse	2300	2700	2580
Anandnagar	1		2300	2500	2400
Atarra	10		2330	2430	2380
Azamgarh	77.5		2400	2500	2460
Badayoun	11		2500	2650	2570
Badda	5	1009 Kar	2400	2500	2460
Ballia	110		2350	2470	2410
Balrampur	25		2225	2300	2270
Banda	7		2300	2400	2340
Bangarmau	3		2435	2485	2460
Bareilly	45	Common	2650	2700	2675
Barhaj	120	III	2410	2430	2420



Bharthna	20	Coarse	2540	2740	2640
Bilsi	0.5	Medium	2400	2500	2485
Buland Shahr	3.5	111	2500	2800	2660
Chhibramau(Kannuj)	12	111	2600	2700	2650
Chitwadagaon	9	Other	2000	2200	2100
Chorichora	17		2400	2575	2450
Dadri	25		2860	3000	2920
Devariya	11		2450	2475	2460
Doharighat	1.5	1009 Kar	1800	2300	2100
Etah	8.5		2500	2650	2580
Etawah	23		2400	2800	2625
Faizabad	30		2435	2470	2450
Farukhabad	19		2600	2700	2660
Fatehpur	7		2350	2500	2425
Fatehpur Sikri	1.6		2600	2680	2640
Gadaura	2		2200	2400	2300
Gazipur	49	Fine	3180	3240	3210
			2350	2410	2380
Gonda	140		2470	2490	2480
Gopiganj	18.8		2600	2800	2800
Gurusarai	0.6		2400	2500	2500
Hardoi	130		2410	2460	2430
Jahangirabad	4		2575	2625	2600
Jangipura	34		2360	2400	2380
Jasra	9	Coarse	2500	2650	2600
Jaunpur	50		2330	2380	2350
Jayas	23		2050	2150	2100
Jhansi	12.5		2170	2380	2275
Kannauj	11		2600	2700	2650
Karvi	10	111	2265	2425	2345
Kayamganj	30		2650	2670	2660
Khair	1		2560	2600	2580
Khalilabad	35	111	2300	2650	2400
Khurja	7.5		2640	2715	2700
Kopaganj	40		2400	2500	2455
Kosikalan	4		2560	2640	2600
Lalganj	25		1700	1800	1750
Lalitpur	28		2600	2680	2640
Lucknow	81	Coarse	2800	2950	2880
Madhoganj	30.5		2300	2350	2330
Mahoba	8.8		2310	2345	2325

Mainpuri	81		2500	2650	2600
Maudaha	2.2	III	2250	2450	2360
Meerut	26	III	2750	3050	2820
Mirzapur	5	Coarse	2400	2425	2415
Mugrabaadshahpur	13	III	2230	2300	2260
Muzzafarnagar	36	III	2800	2900	2825
Naanpara	24.2	III	2365	2440	2400
Naugarh	38.5	III	2435	2485	2460
Nautnava	2	III	2100	2300	2250
Paliakala	11.5	Coarse	2250	2310	2270
Partaval	17.5		2350	2450	2390
Pilibhit	70	Coarse	2650	2680	2665
Puwaha	6		2400	2500	2460
Rampur	25	Common	2525	2580	2550
Robertsganj	11	III	2350	2400	2375
Safdarganj	28	Common	2450	2550	2500
Sahiyapur	19		2420	2485	2455
Shikohabad	0.2	III	NR	NR	3000
Sirsaganj	13		2560	2760	2660
Sitapur	16	Coarse	2300	2600	2460
Tamkuhi Road	8.5	III	2200	2300	2250
Tikonia	4.1	Common	2015	2320	2130
Tundla	1.6	III	2550	2580	2560
Ujhani	0.5	Common	2550	2650	2600
Unnao	6.5	III	2650	2750	2700
Vilthararoad	10	III	2100	2200	2150
Wansi	25		2125	2135	2130
		Uttrakhand		•	
Bazpur	222.7	Common	2100	2300	2200
		West Benga		•	
Beldanga	40	Other	2500	2650	2600
Bethuadahari	12	Fine	3700	3900	3800
Bishnupur(Bankura)	10	Common	2550	2650	2600
		Fine	2750	2850	2800
Burdwan	108	Common	2200	2300	2250
Champadanga	18	Ratnachudi (718 5-749)	2950	3050	3000
Gajol	20	Common	2600	2800	2700
Ghatal	15	Fine	2450	2550	2500
		Masuri	2300	2400	2350
Guskara(Burdwan)	83	Fine	2250	2350	2300
Indus(Bankura Sadar)	24	Fine	2750	2850	2800



Islampur	17	Fine	3650	3750	3700
Jiaganj	11.9	Fine	2680	2725	2700
Kaliaganj	10	Fine	3400	3500	3450
Kalimpong	2.5	Other	2800	3000	2900
Kalipur	78	Common	2300	2400	2350
		Fine	3000	3200	3100
Kalna	66.5	Fine	2840	2860	2860
		Other	2280	2300	2300
Kalyani	4	Fine	3200	3600	3400
		Other	2800	3200	3000
		Sona	2200	2600	2400
Kandi	28	Common	2500	2600	2550
Karsiyang(Matigara)	19.8	Other	3200	3600	3400
Katwa	87.8	Other	2200	2300	2250
Khatra	7	Common	2600	2700	2650
Kolaghat	19	Common	2600	2800	2700
		Fine	2800	3000	2900
Lalbagh	12.9	Other	2650	2725	2680
Nadia	12	Fine	3700	3900	3800
Pandua	45	Ratnachudi (718 5-749)	2900	3000	2950
Purulia	12	Other	2640	2660	2640
Raiganj	16	Fine	3500	3600	3550
Siliguri	206	Fine(Basmati)	3600	3900	3800
-		Other	3200	3600	3400
Tamluk (Medinipur E)	24	Common	2600	2800	2700
		Fine	2800	3000	2900
Uluberia	3.7	Other	2800	3000	2900
		Sona Mansoori Non Basmati	2700	2900	2800



The information and opinions contained in the document have been compiled from sources believed to be reliable. The company does not warrant its accuracy, completeness and correctness. Use of data and information contained in this report is at your own risk. This document is not, and should not be construed as, an offer to sell or solicitation to buy any commodities. This document may not be reproduced, distributed or published, in whole or in part, by any recipient hereof for any purpose without prior permission from the Company. IASL and its affiliates and/or their officers, directors and employees may have positions in any commodities mentioned in this document (or in any related investment) and may from time to time add to or dispose of any such commodities (or investment). Please see the detailed disclaimer at © 2019 Indian Agribusiness Systems Ltd.