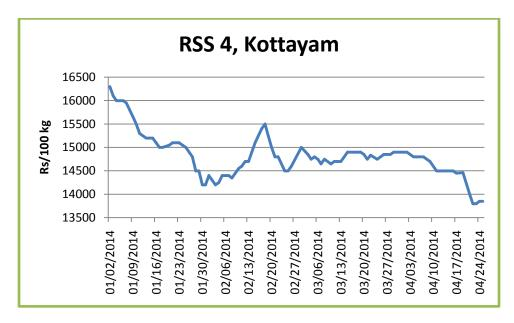


Domestic and Export Trade:

Domestic Rubber Prices

Centers	Category	Price (Rs	Cha	
		25.7.2014	18.7.2014	Chg
	RSS-4	13800	14100	-300
Kottayam	RSS-5	13300	13450	-150
	ISNR-20	12000	12150	-150
	Latex (60% drc)	10470	10525	-55
Cochin	RSS-4	13800	14050	-250
	RSS-5	13300	13450	-150



The domestic natural rubber (NR) prices further skid on sluggish activity in the physical market during the week in review. The sellers are already discouraged as prices fell significantly in last 3 months as the major buyers refrained from the market.

The domestic rubber prices fell and are close to their lowest level in more than four years in line with the weak international NR prices.

Comfortable NR stocks with the major manufactures followed by improved imports in recent months weigh on the rubber prices. The largest consumer – tyre manufacturers are consistently importing the NR owing to lower international prices as well as the better quality as compared to the domestic produce.

India's imports, in March alone, surged 144% over the same period last year. In March 2013, NR imports totalled a mere 9,921 tonne against 24,196 tonne in March 2014.

Reportedly, for the first time in 2013-14, India's NR imports registered above the 300,000-tonne. From 217,364 tonne in 2012-2013, NR imports surged to 324,467 tonne, a rise in imports over 1 lakh tonnes.





In a bid to contain the falling NR prices the Kerala government announced to procure the rubber, but in vain. The Kerala government failed to successfully intervene and procure the rubber from the cash market after it announced to do so to protect the interest of the growers. The Kerala government with the help of procurement agencies like Kerala State Marketing Federation (Marketfed) had decided to procure rubber directly from farmers at Rs 2 more than the market price fixed by the Rubber Board with effect from 3 Mar 2014.

It is decided that the procurement would continue until the prices in the physical market get stabilized at Rs 171 per kg, which are currently ruling below 1400-14400, RSS-5 and RSS-4 category.

Reportedly the government and the relevant agencies failed to procure the rubber as they were short of the funds/liquidity for the plan.

It is not only the advance licensing system which has advantage to the importer but also the better quality of imported rubber is encouraging the rubber imports in higher volume.

Besides, concern over Chinese economy continues to pressure the rubber market. China is the largest NR consumer and the importer.

Concern over Chinese economy, weakness in benchmark Tokyo rubber futures and Thai government decision to sell about 200,000 tonnes of rubber from state inventory will weight on the NR prices in short-term. Thailand, the world's largest rubber producer and exporter, have entered the dry season, when rubber trees shed their leaves and stop producing latex/rubber which eventually lead in lower supplies in the world market.

International Development and Impact:

The natural rubber prices extended losses on demand concern from China owing to its worries over economic growth. The NR in benchmark Tokyo rubber futures TOCOM witnessed huge fall in last couple of weeks, and it is under pressure.

Benchmark TOCOM rubber futures marked a 4-1/2 year low early on Monday (Apr 21) followed by weaker-than-expected monthly exports from Japan and concerns over demand in top buyer China.

However, rubber inventories in warehouses monitored by the Shanghai Futures Exchange fell 2.2 percent week-on-week, on Friday (Apr 18).

Currently, the global supply of NR is higher as compared to the demand. Even temporary reduction in exports is unlikely to boost the prices concluded in a conference by the members of the natural rubber producing countries held in Kuala Lumpur.

It is estimated that the market will be with surplus of 78% of NR in 2014 (652000 metric tons in 2014 v/s 366000 metric tons in 2013) as demand growth is falling and outturn in Thailand surpasses forecasts.



The industry is with the view that the global NR production will continue to outpace the demand for another two years. World NR production may rise 1.1% to 12.2 million tons this year against consumption of 11.5 mn tons.

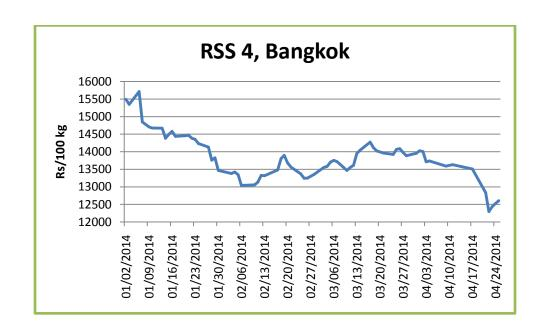
Again, less Chinese and Malaysian buying in recent months has negatively hit the Vietnamese rubber shipments. In 2013, Vietnam shipped 1.078 million tons of rubber worth 2. 51 billion U.S. dollars, which is up 5 percent year-on-year in volume but it is down 12 percent on value.

Reportedly, China and Malaysia remained major exports destination for Vietnam's natural rubbers in the past few years. In 2013, China consumed around 45 percent of Vietnam's rubber exports volume while Malaysia purchased 21 percent.

This again remained a weak factor for the international natural rubber market.

International Rubber Prices

Centers	Category	Price (Rs	Chg	
		25.7.2014	18.7.2014	
	RSS-1	12150	12514	-364
	RSS-2	12037	12402	-365
Bangkok	RSS-3	11933	12299	-366
	RSS-4	11877	12243	-366
	RSS-5	11792	12159	-367
	SMR-20	-	-	-
	Latex (60% drc)	-	-	-
Kuala Lumpur	RSS-1	-	-	-
	SMR-20	10143	10212	-69
	Latex (60% drc)	8478	8653	-175





Outlook and Recommendation:

Spot: The domestic prices are likely to feature steady to weak tone on bearish underlying factors. Higher supplies and China's demand concern will remain a bearish factor, but talks of possible El Nino may hit the supply in the major producing regions of Thailand, Indonesia and Malaysia which may limit the losses in the international physical natural rubber in coming weeks.

Import Parity/Disparity in Rubber:

Bhat into INR	Bangkok (FOB Price- Baht/kg) into INR	Insurance Rs/kg	Frieght in INR/kg (@USD55/tonne)	Import Duty RS/kg	Landed Cost/Kg
1.86	135.59	0.68	3.31	27.11	166.69
			RSS 4 Price i	in India	145
			Parity/Disp	parity	-21.7

FOB Bangkok (Price in Bhat/kg)

	Ribbed Smoked Sheet			Standard Thai Rubber			Latex			
Comparitive Period	RSS 1	RSS 2	RSS 3	RSS 4	RSS 5	STR 5L	STR 5	STR 10	STR 20	Latex
		Bangkok (FOB Price-Baht/Kg)								
7/25/2014	64.65	63.85	63.3	63	62.55	56.35	54.45	53.75	53.35	45.25
7/18/2014	66.9	66.3	65.75	65.45	65	57.25	55.35	54.65	54.25	46.45
7/25/2013	80.6	80	79.45	79.15	78.7	76.4	74.5	73.8	73.4	51.15

Currency

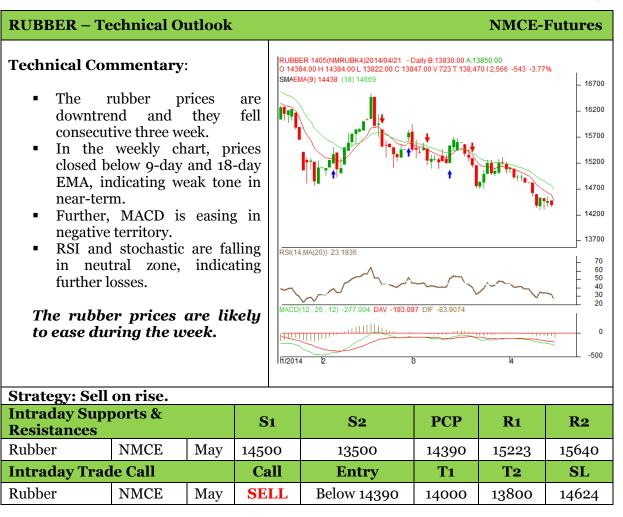
Currency	25/7/2014	18/7/2014	
USD	60.14	60.33	
Euro	81.01	81.58	
Yen	59.11	59.54	
Pound Sterling	102.21	103.18	
Bhat	1.89	1.88	



Tug of War

Bulls	Bears		
Thailand, the world's largest rubber	Weak underlying current in Indian market.		
producer and exporter, has entered the	Higher imports in previous months.		
dry season, when rubber trees shed their			
leaves and stop producing latex/rubber.			
Gains in Crude oil, WTI, above US \$ 103 a	Disappointing set of manufacturing figures from		
barrel.	China.		
Talks of possible El Nino this year. Severe	Benchmark TOCOM rubber futures marked a 4-		
dry weather in Thailand, Indonesia and	1/2 year low early on Monday (Apr 21) amid		
Malaysia.	weaker-than-expected monthly exports from		
	Japan and concerns over demand in top buyer		
	China.		
Rubber inventories in warehouses	Declining Chinese and Malaysian imports.		
monitored by the Shanghai Futures			
Exchange fell 2.2 percent week-on-week,			
on Friday (Apr 18).			
Currently NR is in low production period			
due to wintering season in major			
producing countries.			
U.S. car giant General Motors Corp plans			
to invest \$12 billion in China from 2014 to			
2017 and build more plants next year as it			
competes with aggressive rivals in the			
world's largest auto market.			





THE REPORT IS SPECIMEN. PRICES ARE UPDATED

Disclaimer

The information and opinions contained in the document have been compiled from sources believed to be reliable. The company does not warrant its accuracy, completeness and correctness. Use of data and information contained in this report is at your own risk. This document is not, and should not be construed as, an offer to sell or solicitation to buy any commodities. This document may not be reproduced, distributed or published, in whole or in part, by any recipient hereof for any purpose without prior permission from the Company. IASL and its affiliates and/or their officers, directors and employees may have positions in any commodities mentioned in this document (or in any related investment) and may from time to time add to or dispose of any such commodities (or investment). Please see the detailed disclaimer at http://www.agriwatch.com/Disclaimer.asp
© 2014 Indian Agribusiness Systems Pvt Ltd.