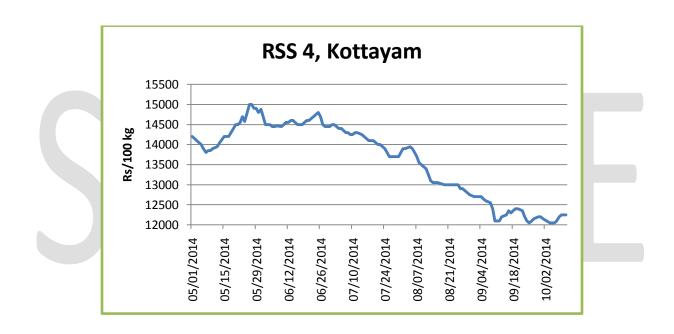


## **Domestic and Export Trade:**

### **Domestic Rubber Prices**

Centers	Category	Price (Rs	Cha	
Centers		10.10.2014	1.10.2014	Chg
	RSS-4	12250	12150	100
Kottayam	RSS-5	11600	11600	Unch
	ISNR-20	10550	10500	50
	Latex (60% drc)	8105	8575	-470
Cochin	RSS-4	12250	12100	150
	RSS-5	11600	11600	Unch



The domestic natural rubber (NR) prices quoted slightly up during the week on buying from major consuming centers. However, over supply against need based demand limit the excessive gains.

Comfortable NR stocks with the major manufactures followed by improved imports in recent months weigh on the rubber prices. The largest consumer – tyre manufacturers are consistently importing the NR owing to lower international prices as well as the better quality as compared to the domestic produce.

Kerala state government has urged the central government to raise the import tariff on natural rubber (NR) to control imports due to falling trend in the domestic rubber price.

To support rubber farmers, the state government, though subsidiaries, has been procuring rubber at Rs 2 per kilo mark-up over the market price identified by Rubber Board.



India's imports, in March alone, surged 144% over the same period last year. In March 2013, NR imports totalled a mere 9,921 tonne against 24,196 tonne in March 2014.

Reportedly, for the first time in 2013-14, India's NR imports registered above the 300,000-tonne. From 217,364 tonne in 2012-2013, NR imports surged to 324,467 tonne, a rise in imports over 1 lakh tonnes.

Besides, concern over Chinese economy continues to pressure the rubber market. China is the largest NR consumer and the importer.

Concern over Chinese economy, weakness in benchmark Tokyo rubber futures and falling crude oil prices weight on the NR prices in short-term. Thailand, the world's largest rubber producer and exporter, have entered the dry season, when rubber trees shed their leaves and stop producing latex/rubber which eventually lead in lower supplies in the world market.

### **International Development and Impact:**

The natural rubber prices extended losses on demand concern from China owing to its worries over economic growth. The NR in benchmark Tokyo rubber futures TOCOM witnessed huge fall in last couple of weeks, and it is under pressure.

Benchmark TOCOM rubber futures marked a seven year low followed by weaker-than-expected macroeconomic data from China.

The situation is bleak for global commodity market as well with the rubber due to oversupply.

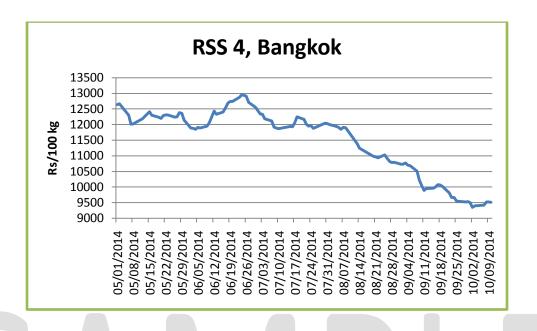
Currently, the global supply of NR is higher as compared to the demand. Even temporary reduction in exports is unlikely to boost the prices concluded in a conference by the members of the natural rubber producing countries held in Kuala Lumpur.

It is estimated that the market will be with surplus of 78% of NR in 2014 (652000 metric tons in 2014 v/s 366000 metric tons in 2013) as demand growth is falling and outturn in Thailand surpasses forecasts. Overall fundamentals for rubber is weak.

### **International Rubber Prices**

Centers	Category	Price (R	Chg	
Centers		10.10.2014	1.10.2014	
	RSS-1	9779	9775	4
	RSS-2	9666	9660	6
	RSS-3	9563	9556	7
Bangkok	RSS-4	9506	9499	7
	RSS-5	9422	9413	9
	SMR-20	-	-	-
	Latex (60% drc)	-	-	-
Kuala Lumpur	RSS-1	-	-	-
	SMR-20	8762	8915	-153
	Latex (60% drc)	7013	7165	-152





### **Outlook and Recommendation:**

**Spot:** The domestic prices are likely to feature steady to weak tone on bearish underlying factors. Higher supplies and China's demand concern will remain a bearish factor, but talks of possible El Nino may hit the supply in the major producing regions of Thailand, Indonesia and Malaysia which may limit the losses in the international physical natural rubber in coming weeks.

## Import Parity/Disparity in Rubber:

Bhat into INR	Bangkok (FOB Price- Baht/kg) into INR	Insurance Rs/kg	Frieght in INR/kg (@USD55/tonne)	Import Duty RS/kg	Landed Cost/Kg
1.86	135.59	0.68	3.31	27.11	166.69
			RSS 4 Price	n India	145
			Parity/Disp	arity	-21.7

## FOB Bangkok (Price in Bhat/kg)

		Ribbed Smoked Sheet				Standard Thai Rubber				Latex
Comparative Period	RSS 1	RSS 2	RSS 3	RSS 4	RSS 5	STR 5L	STR 5	STR 10	STR 20	Latex
		Bangkok (FOB Price-Baht/Kg)								
10/10/2014	52.00	51.4	50.85	50.55	50.10	49.9	48.0	47.3	46.9	38.3
10/01/2014	51.35	50.75	50.2	49.9	49.45	50.15	48.25	47.55	47.15	38.05
10/10/2013	82.6	82	81.45	81.15	80.7	77.65	75.75	75.05	74.65	51.45



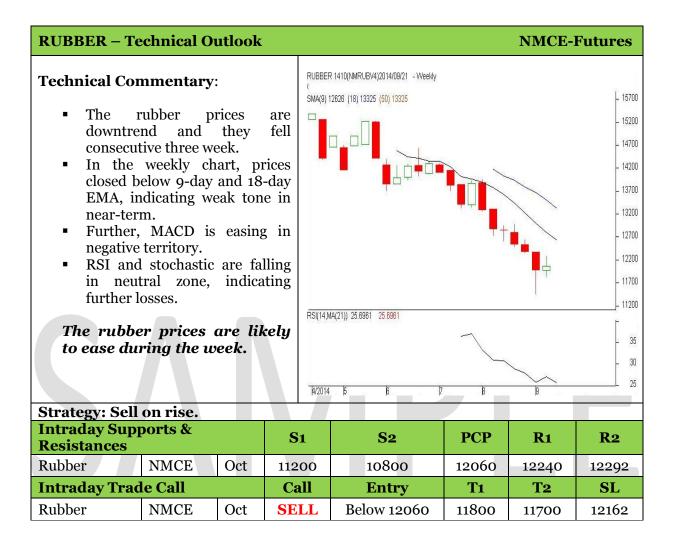
## **Currency**

Currency	10/10/2014	10/1/2014
USD	61.16	61.75
Euro	77.67	77.95
Yen	56.74	56.24
Pound Sterling	98.62	99.88
Bhat	1.89	1.89

# **Tug of War**

Bulls	Bears
Thailand, the world's largest rubber	Weak underlying current in Indian market.
producer and exporter, has entered the	Higher imports in previous months.
dry season, when rubber trees shed their	
leaves and stop producing latex/rubber.	
Currently NR is in low production period	Disappointing set of manufacturing figures from
due to wintering season in major	China.
producing countries.	/     /
Talks of possible El Nino this year. Severe	Benchmark TOCOM rubber futures marked a
dry weather in Thailand, Indonesia and	seven year low amid weaker-than-expected
Malaysia.	macroeconomic data from China.
	Falling trend in crude oil prices.





#### Disclaimer

The information and opinions contained in the document have been compiled from sources believed to be reliable. The company does not warrant its accuracy, completeness and correctness. Use of data and information contained in this report is at your own risk. This document is not, and should not be construed as, an offer to sell or solicitation to buy any commodities. This document may not be reproduced, distributed or published, in whole or in part, by any recipient hereof for any purpose without prior permission from the Company. IASL and its affiliates and/or their officers, directors and employees may have positions in any commodities mentioned in this document (or in any related investment) and may from time to time add to or dispose of any such commodities (or investment). Please see the detailed disclaimer at http://www.agriwatch.com/Disclaimer.asp

© 2014 Indian Agribusiness Systems Pvt Ltd.