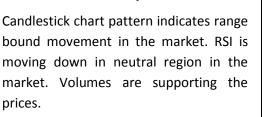
AW AGRIWATCH

Commodity: Turmeric

Technical Commentary :

Contract: Apr TURMERIC

Exchange: NCDEX Expiry: Apr 20th 2017





| Strategy: Wait | | | | | | | |
|---------------------|-------|------|-------|------|------|------|------|
| | | | S2 | S1 | РСР | R1 | R2 |
| Turmeric | NCDEX | Apr | 7100 | 7200 | 7414 | 7600 | 7700 |
| Intraday Trade Call | | Call | Entry | T1 | T2 | SL | |
| Turmeric | NCDEX | Apr | Wait | | | | |
| | | | | | | | |

Do not carry forward the position until the next day.

Commodity: Coriander

Contract: Jan

CORIANDER **Technical Commentary**: ORIANDER 1801(NCCODF8)2017/12/08 - Daily B:5418.00 A:5418.00 5656.00 H 5681.00 L 5418.00 C 5418.00 V 14,010 I 40,880 -225 -3.99% 5700 5600 Candlestick chart indicates bearish 5500 5400 sentiment in the market. Volumes are 5300 5200 supporting the prices. RSI moving down 5100 5000 in neutral zone indicates prices may go 4900 AW AG 4800 down in the market. SI(9,MA(6)) 50.296 80 75 70 65 60 55 50 45 45 olume(Total) 14.01 15000 10000 5000 9/2017 Strategy: Sell

| Intraday Supports & Resistances | | | S2 | S1 | РСР | R1 | R2 |
|---------------------------------|-------|-----|------|------------|------|------|------|
| Coriander | NCDEX | Jan | 5100 | 5200 | 5418 | 5500 | 5600 |
| Intraday Trade Call | | | Call | Entry | T1 | T2 | SL |
| Coriander | NCDEX | Jan | Sell | Below 5420 | 5328 | 5230 | 5475 |

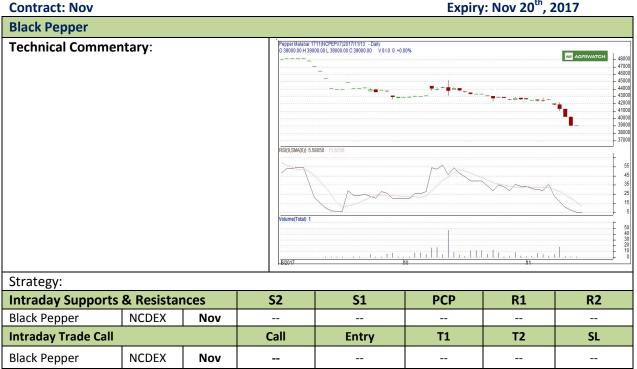
Do not carry forward the position until the next day

Exchange: NCDEX Expiry: Jan 19th, 2017



Commodity: Black Pepper

Exchange: NCDEX Expiry: Nov 20th, 2017



Do not carry forward the position until the next day

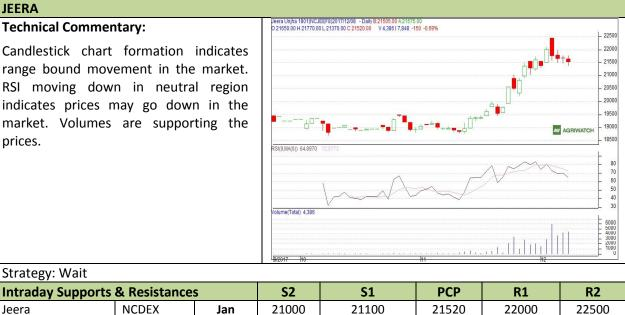
Commodity: Jeera (Cumin Seed)

Contract: Jan

Intraday Trade Call

Jeera

Exchange: NCDEX Expiry: Jan 19th, 2017



Call

Wait

Jan

Entry

T1

--

Т2

SL

Do not carry forward the position until the next day

NCDEX



Commodity: Cardamom

| Contract: Jan | | | | Expiry: Jan 15 th , 2017 | | | | |
|--|-------------------------------|--|------|---|-------------------------------------|------|--|--|
| CARDAMOM | | | | | | | | |
| Technical Commen | tary: | | | 01(MXCAMF8)2017/12/08 - Daily B:1044.8 60.00 L 1043.90 C 1053.50 V 82 T 8,60 | | | î | |
| Candlestick chart range bound move RSI is moving u indicates prices ma Volumes are suppo | 1 | + <u>+</u> + + + + + | ÷ | 0 0 0 0 0 0 0 0 0 0 0 0 0 0 0 | - 1120 - 1070 - 1020 - 970 | | | |
| | | | | 5.0578 56.2873 | <u>'</u> | | AGRIWATCH 920 | |
| | | | | A> | | | 70 60 50 40 30 20 10 | |
| | Volume(I otal) i Dr2017 Ho | Volume(Total) 82 250 100 100 100 100 100 50 100 50 100 100 100 100 100 100 100 100 100 100 100 100 100 100 100 100 100 100 100 100 100 100 | | | | | | |
| Strategy: Sell | | | | | | | | |
| Intraday Supports & Resistances | | | S2 | S1 | РСР | R1 | R2 | |
| Cardamom | MCX | Jan | 1010 | 1020 | 1053.5 | 1075 | 1080 | |
| Intraday Trade Call | | | Call | Entry | T1 | T2 | SL | |
| Cardamom | МСХ | Jan | Sell | Below 1060 | 1040 | 1030 | 1072 | |

Do not carry forward the position until the next day

Disclaimer

The information and opinions contained in the document have been compiled from sources believed to be reliable. The company does not warrant its accuracy, completeness and correctness. Use of data and information contained in this report is at your own risk. This document is not, and should not be construed as, an offer to sell or solicitation to buy any commodities. This document Jun not be reproduced, distributed or published, in whole or in part, by any recipient hereof for any purpose without prior permission from the Company. IASL and its affiliates and/or their officers, directors and employees Jun have positions in any commodities mentioned in this document (or in any related investment) and Jun from time to time add to or dispose of any such commodities (or investment). Please see the detailed disclaimer at http://www.agriwatch.com/Disclaimer.asp

© 2017 Indian Agribusiness Systems Ltd.

Exchange: MCX Expiry: Jan 15th, 2017